# AUTOMATIC GENERATION OF INTELLIGENT TUTORING CAPABILITIES VIA EDUCATIONAL DATA MINING

by

John Carroll Stamper

A dissertation submitted to the faculty of The University of North Carolina at Charlotte in partial fulfillment of the requirements for the degree of Doctor of Philosophy in Information Technology

Charlotte

2010

Approved by:

Dr. Tiffany Barnes

Dr. Zbigniew W. Ras

Dr. G. Michael Youngblood

Dr. Marvin Croy

Dr. Dawson R. Hancock

© 2010 John Carroll Stamper ALL RIGHTS RESERVED

#### ABSTRACT

# JOHN CARROLL STAMPER. Automatic generation of intelligent tutoring capabilities via educational data mining. (Under the direction of DR. TIFFANY BARNES)

Intelligent Tutoring Systems (ITSs) that adapt to an individual student's needs have shown significant improvement in achievement over non-adaptive instruction (Murray 1999). This improvement occurs due to the individualized instruction and feedback that an ITS provides. In order to achieve the benefits that ITSs provide, we must find a way to simplify their creation. Therefore, we have created methods that can use data to automatically generate hints to adapt computer-aided instruction to help individual students. Our MDP method uses data from past student attempts on given problem to generate a graph of likely paths students take to solve a problem. These graphs can be used by educators to clearly understand how students are solving the problem or to provide hints for new students working the problem by pointing them down a successful path to solve the problem. We introduce the Hint Factory which is an implementation of the MDP method in an actual tutor used to solve logic proofs. We show that the Hint Factory can successfully help students solve more problems and show that students with access to hints are more likely to attempt harder problems than those without hints. In addition, we have enhanced the MDP method by creating a "utility" function that allows MDPs to be created when the problem solution may not be labeled. We show that this utility function performs as well as the traditional MDP method for our logic problems. We also created a Bayesian Knowledge Base to combine the information from multiple MDPs into a single corpus that will allow the Hint Factory to provide hints on new problems where no student data exists. Finally, we applied the MDP method to create models for other domains, including Stoichiometry and Algebra. This work shows that it is possible to use data to create ITS capabilities, primarily hint generation, automatically in ways that can help students solve more and more difficult problems, and builds a foundation for effective visualization and exploration of student work for both teachers and researchers.

# TABLE OF CONTENTS

CHAPTER 1: INTRODUCTION		1
1.1	Motivation	1
1.2	Research Questions	2
CHAPTER 2: RELATED WORK		6
2.1	Learning	6
2.2	Intelligent Tutoring Systems	10
	2.2.1 Cognitive Tutors	13
	2.2.2 Constraint Based Tutors	14
	2.2.3 Authoring Tools	16
	2.2.4 ITSs for Logic	18
2.3	Using Data in Intelligent Tutors	20
2.4	Summary	21
CHAPTER 3: MARKOV MODELS FOR HINT GENERATION		23
3.1	Background	24
3.2	Method	24
3.3	Hint Generator	29
3.4	Summary	31
CHAPTER	CHAPTER 4: MARKOV MODELS AS A VISUALIZATION TOOL	
4.1	Background	33
4.2	Experiment	34
4.3	Results and Discussion	36
4.4	Summary	41

CHAPTER	5: AUTOMATIC HINT GENERATION VALIDATION	43
5.1	Background	43
5.2	Experiments	47
	5.2.1 Comparing Classes	47
	5.2.2 Exploring the "cold start" problem	51
5.3	Summary	53
CHAPTER	8 6: THE HINT FACTORY – PILOT STUDY	55
6.1	Background	55
6.2	Experiment	57
6.3	Results and Discussion	59
6.4	Summary	62
CHAPTER	7: EXPERIMENTAL EVALUATION OF AUTOMATIC HINT GENERATION	64
7.1	Background	64
7.2	Experiment	64
7.3	Results and Discussion	66
7.4	Summary	69
CHAPTER	8: UNSUPERVISED MDP VALUE SELECTION FOR HINTS	71
8.1	Background	71
8.2	Method	74
8.3	Experiment	75
	8.3.1 Data	76
	8.3.2 Utility Process	76

	8.3.3 Comparing Utility Method to MDP Method	78
8.4	Summary	80
CHAPTER	9: EXPERT SEEDING OF MDPS	82
9.1	Background	82
9.2	Method	83
9.3	Revisiting the Cold Start	87
9.4	Summary	89
CHAPTER	10: USING A BAYESIAN KNOWLEDGE BASE FOR HINT SELECTION ON DOMAIN SPECIFIC PROBLEMS	91
10.1	l Background	92
10.2	2 Method	96
10.3	3 Experiment	100
10.4	4 Discussion of Results and Summary	108
CHAPTER	11: EXTENDING METHOD TO OTHER TUTORS	110
11.1	Carnegie Mellon Algebra Tutor	110
11.2	2 Stoichiometry Tutor	115
11.3	3 Summary	119
CHAPTER	12: CONTRIBUTIONS, IMPACT, AND FUTURE WORK	120
12.1	1 Contributions	122
12.2	2 Impact	123
12.3	3 Future Work	126
REFEREN	CES	129
APPENDI	X A: DERIVED PUBLICATIONS	136
APPENDIX B: PROBLEM DESCRIPTIONS AND SYMBOL NOTATION		

APPENDIX C: GENERATED MARKOV GRAPHS	141
APPENDIX D: SAMPLE LOG DATA	207
APPENDIX E: TERM DOCUMENT MATRIX	210
APPENDIX F: EXAMPLE MODEL COMPONENTS	219

# **CHAPTER 1: INTRODUCTION**

### 1.1 Motivation

Our main goal is to improve the usefulness of computers for learning. In college and K-12 education, computer aided instruction (CAI) has become a mainstay in education today. In addition, intelligent tutoring systems (ITSs) that adapt to an individual student's needs have been shown to provide significant learning gains of one standard deviation over traditional computer based training (Conati et al. 2002) (Heffernan & Koedinger 2002) (Murray 1999). However, the adoption of ITSs in classrooms has been slow because these adaptive systems are extremely difficult to create. Studies have shown it takes between 100-1000 work hours to create 1 hour of content for an ITS (Murray 1999), and most of this time is spent on creating domainspecific cognitive models. Our work allows developers to add some adaptive capabilities to CAI with minimal work, by utilizing past student CAI data to automatically generate intelligent tutoring capabilities. Our methods are domain independent, and can be readily applied in procedural domains. We demonstrate the extensive use of our methods in the domain of logic, and also show potential applications in Algebra and Stoichiometry. We believe that our data-driven methods may also be useful in ill-defined domains where it is difficult to automatically determine if a student solution is correct or not.

# 1.2 Research Questions

In this section we present our research hypotheses, that all center around our primary hypothesis, given in Figure 1.1. Our central method, the MDP method for hint generation (fully described in Chapter 3), builds a "map" of steps in past student solutions and assigns a value to each step that determines how "good" the step is in terms of solving a problem. This map is used to guide new students by giving them

Primary Hypothesis: We can automatically generate ITS capabilities using educational data mining methods on past student data.

# Figure 1.1: Statement of the Primary Hypothesis

hints on which step to take. Visualizing these maps, as shown in Chapter 4, can help educators better understand student learning and problem-solving. Our hypotheses for visualization are given in Figure 1.2.

Hypothesis 1: The generated MDPs can be useful to educators to identify student strategies for solving a problem.

Hypothesis 2: Educators will be able to better identify trouble spots using the MDPs.

Figure 1.2: Hypotheses for Visualization Research (Chapter 4)

As we show in Chapter 4, MDP visualizations help show the ways students solve individual problems. In Chapter 5, we hypothesize, as shown in Figure 1.3, that the MDP provides enough coverage of student work to allow hint generation for over 50% of student problem-solving steps in historical data sets. To generate a hint, we trace a

student's steps in the MDP where a past student worked the problem exactly the same way. Then, we look ahead in the MDP to see which future steps were most likely to lead to the solution, and use these to generate context-specific hints. In Chapter 5, we show that there is sufficient coverage to provide hints to a majority of students as an important step in verifying the MDP method as a potential source for generating intelligent tutoring capabilities. We also determine baseline measures for how much data is needed to attain different levels of coverage (e.g. percent of the time we predict hints will be available).

Hypothesis: We will be able to generate hints, from one semester of data, which would have been available 50% of the time if past students could have had hints on every problem step they took.

Figure 1.3: Hypothesis of Validation Research (Chapter 5)

We test the hint generator with students in real classes in Chapters 6 and 7. Our first experiment in Chapter 6 is a pilot study to investigate how students use hints, and shows that hints help students solve more problems than past classes without hints. In Chapter 7, a second experiment tests the hypotheses shown in Figure 1.4. The results of the experiment show that the hints not only help students solve the problems, but that students who have access to the hints in the first level tutor problems are more likely to attempt and complete the harder third level problems.

The remaining research in Chapters 8 through 11 describes work to enhance the MDP method to provide hints when full information about the problems is not known. In Chapter 8, we devise and test a method to generate hints when a problem solution is not

known. We show that the utility work compares positively to our traditional method. The hypothesis is shown in Figure 1.5.

Hypothesis 1: System generated hints will help in overall learning of the material.

Hypothesis 2: Hints will improve students' ability to solve the proof problems.

Figure 1.4: Hypothesis of Experiments (Chapter 7)

Hypothesis: We will be able to generate hints, without knowing if students correctly solved the problem with accuracy that matches our traditional MDP method.

Figure 1.5: Hypothesis of Utility Research (Chapter 8)

In Chapter 9, we show that our ability to give hints can be quickly enhanced by having experts complete a small number of problem attempts to provide an initial seeding to the MDP. In fact, we were able to prove our hypothesis, shown in Figure 1.6, and achieve over 50% coverage of student states in the set with just three to four example solutions.

Hypothesis: : Experts will be able to get significant coverage (over 50%) for hints with just a small amount of time devoted to solving a problem by working examples.

Figure 1.6: Hypothesis of Seeding Experiment (Chapter 9)

In Chapter 10, we present a method to generalize the domain knowledge from individual MDPs to help provide hints for problems where we have no data. This BKB method breaks down several MDPs into smaller model components to create a Bayesian Knowledge Base (BKB). This BKB can then be used to provide hints for new problems for which no student data exists. In Chapter 11, we show how our approach can be applied to other domains. Specifically, we generate MDPs for Algebra and Stoichiometry tutors. Finally, in Chapter 12, we discuss the main contributions of this work in terms of the Cascading Hint Factory which is a theoretical framework for implementing our methods of automatic hint generation. We also describe the impact of this work by exploring research that has referenced this work, and chart our future directions.

# CHAPTER 2: RELATED WORK

Our goals to provide an automated, data driven approach to building intelligent tutors are necessary in order to make the effectiveness of ITSs widespread. In order to understand where we are headed we present related work that deals with how ITSs are currently implemented. First, we discuss the ideas of learning that have been the foundations of ITS development. Then we explore the state of the art in ITSs including the cognitive tutors and constraint based tutors. Several existing attempts at logic tutors are explored since most of our work is done in this domain. Finally, we look at some of the tutors that have relied on machine learning techniques that also use data to build student models.

# 2.1 Learning

Within the field of cognitive science, which seeks to understand learning, much work has focused on how best to optimize knowledge acquisition. Work has been done on how to encode information in the computer in the way that the brain stores knowledge, like the declarative and procedural knowledge representations of Adaptive Character of Thought (ACT Theory (Anderson et al 1984). In the field of intelligent tutoring several works on learning have made an enormous impact. These include Bloom's work on tutoring (1984), Vygotsky's zone of proximal development (1984), and ACT-R theory (Anderson et al 1995), and we will discuss these here. Bloom's work focused on traditional classroom instruction compared to one-onone tutoring (Bloom 1984). In this work he showed that one-on-one tutoring could increase student achievement by two standard deviations. This means that if a traditional lecture format class has a normal distribution of student achievement scores with the mean at the 50% percentile (of the curve not the class), one-on-one tutoring would have a mean two standard deviations better or close to the 98% percentile compared to the traditional class as seen in figure 2.1.

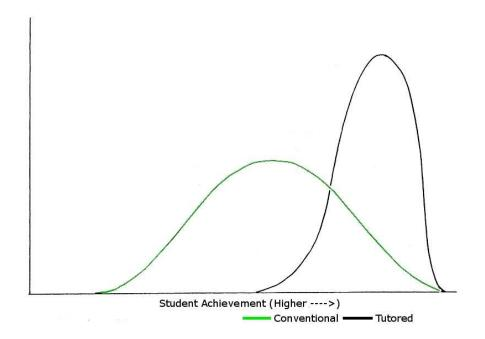


Figure 2.1: Difference in normal learning curve distributions of tutored vs. traditional classroom instruction. Modified from Bloom 1984.

Bloom suggested that this work clearly showed that traditional classroom teaching was not reaching all students and new methods such as mastery learning and tutoring were needed. Although this work did not focus on computer aided instruction or intelligent tutors the ITS field has used this work as a benchmark, trying to achieve results as good as a human tutor. Current ITS research has shown that intelligent tutors can achieve learning gains of better than one standard deviation (Koedinger et al. 1997).

Vygotsky's zone of proximal development (ZPD) states that students have the greatest chance at succeeding in material that is close to their current level (Vygotsky 1984). This concept is used to argue against standardized tests to measure intelligence, because of the "one test fits all" approach that is used. In teaching, proponents of ZPD believe that scaffolding can help students get closer to their individual zone. Scaffolding provides a learner with some framework of help, such as a partially worked problem or a worked example, which is similar to the construction use of the term where scaffolding means building a framework to support a structure. For example, for a math problem to find the area of a house composed of a triangle on a square, a scaffolding step would include the addition of a table to accept the intermediate areas of the triangle and the square. Scaffolding has been studied as a useful feature built into intelligent tutors (Rienburg and VanLehn 2006).

Since the early 1990's, some of the most effective ITSs have used a cognitive model based on Adaptive Character of Thought – Rational (ACT-R) theory (Anderson et al 1995), including the Carnegie Learning algebra tutor, (www.carnegielearning.com), the LISP tutor (Anderson and Skwarecki 1986), and the Ms. Lindquist algebra tutor (Heffernan and Koedinger 2002) to name a few. ACT-R theory makes a distinction between declarative and procedural types of knowledge. Declarative knowledge is composed of specific facts (such as 1+1=2) while procedural knowledge is composed of a list of steps required to accomplish a task. In designing an ITS, the use of declarative knowledge is simple to implement. Facts can easily be represented and programmed.

Procedural knowledge is much more complex because the same task can often be accomplished in many different ways. While people can generally state the declarative knowledge they have, they find it much more difficult to express procedural knowledge. ACT-R uses production rules to describe procedural knowledge. Production rules are statements that describe actions which should be taken if conditions are met (referred to as a condition-action pair). An example production rule is shown here:

If the goal is to classify a shape and the shape has three sides Then classify the shape as a triangle

This simple example is a production rule that describes a problem where the student is classifying shapes.

Model Tracing tracks a student's progress through a particular problem. Its main use in an ITS is to keep a student on a successful path through the problem by giving them feedback to return to a good path if they proceed down an unsuccessful path or provide help if the student is stuck. With tutors that use the ACT-R framework, production rules are used to model student problem solutions or paths. These production rules can be "good" rules that are correctly applied, or "bad" rules, which generally signify a student misconception. The development of these production rules requires time and expert knowledge to create. Below are examples of a good and bad production rules (Mitrovic et al. 2003):

Good production rule:

IF goal is to find an angle in an isosceles triangle ABC and AC = AB and angle A is known THEN set the value of angle B to A. Bad production rule:

IF goal is to find an angle in an isosceles triangle ABC and angle A and C are at the bottom of the triangle and angle A is known THEN set the value of angle C to A.

# 2.2 Intelligent Tutoring Systems

The multidisciplinary field of intelligent tutoring systems has grown primarily out of the fields of Computer Science, Psychology, and Education and is at the convergence of computer aided instruction, human computer interaction, and learning theory (Wolfe 2009). Very early in the development of computers, people saw the potential for their use in teaching. Some of the first work to appear in the CAI field included the PLATO system developed at the University of Illinois in 1956 (Molnar 1990), and the drill and practice system developed at Stanford University starting in 1968 (Suppes 1981). Some of the first CAI to incorporate artificial intelligence were those based on expert systems such as MYCIN (Buchanan and Shortliffe 1984) and GUIDON (Clancey 1979) which both dealt with teaching medical cases. Anderson followed these systems in the early 1980's with his work on the LISP tutor (Anderson and Skwarecki 1986) which laid the framework of ACT-Star (Anderson 1983) which eventually became ACT-R (Anderson and Corbett 1995). These works became known as intelligent tutors and are now primarily referred to as cognitive tutors.

Intelligent Tutoring Systems are computer aided instruction systems that adapt to an individual student. Van Lehn described two loops that CAI can implement in order to be considered an ITS, the outer and inner loops (Van Lehn 2006). The outer loop refers to overall problem selection, ie. determining which problem the student should see next to optimize learning. The inner loop refers to helping the student solve individual problems.

According to Van Lehn, to be considered an intelligent tutor a system must, at a minimum, provide the inner loop. The adaptive features of an ITS during problemsolving (inner loop) consist primarily of help and feedback. Other adaptive features that could help in the inner loop of an ITS include reflection, debriefing, gaming detection, and tracking affect. Reflection is a step that asks the student to stop and justify the step that was just made. Using reflection in one on one human tutoring shows significant learning gains even when the tutor is not a subject expert (Graesser et al 1995). Several ITSs, such as AutoTutor (Craig et al 2007) incorporate reflection into tutoring process. Debriefing is a form of feedback given after a student has completed an entire problem or set of problem, which strives to allow the student to take away points to apply to a similar problem in the future (Bass 1998). Gaming is behavior where students try to out-smart the system and is often a sign of boredom. Gaming detectors have been built into several ITSs, and have been shown to effectively predict gaming and keep students on task (Baker 2007). Tracking affect is similar to gaming detection, but even more ambitious. The affect tracking tutors try to gauge how a student is feeling, and provide motivators to keep a student on task (D'Mello et al 2008).

Marking student work as "correct" or "wrong", as is done in most CAI, is a simple form of feedback. Although help can be considered a type of feedback, giving students help is a much more complex problem. Studies of help seeking behiaviors in the classroom have been done (Karabenick, 1998), where the habits of help seeking students were studied, and strategies to improve help seeking were implemented. These studies showed that help seeking led to better student outcomes and that offering help to students on demand would increase the overall usage of help by students. Additional studies on help and feedback have shown that in order to positively affect learning outcomes the help and feedback must be directly relevant to the current situation that the student is facing (Shute 2008). The hints that our methods provide do provide context specific help that is relevant to the specific step and problem that a student is working on.

Help seeking behaviors have also been studied in the context of intelligent tutors with a number of tutors including the LISP tutor (Anderson et al 1989), and this research showed that tutors containing intelligent help messages improved the time students were able to complete the work by 30% with no loss in accuracy. Additional work on help and feedback with a cognitive tutor to teach Geometry showed that immediate goal directed help and feedback helped more than higher level conceptual feedback when learning gains were measured (McKendree1990). More recently, developers have sought to build more effective tutors by increasing good help seeking behaviors in students (Aleven and Koedinger 2000). This work showed that although students who asked for help had higher learning gain on average, there were behaviors that limited the usefulness of the help messages. These behaviors included, help abuse, help avoidance, and trying help too fast. The results of their initial model suggest that 72% of help seeking behavior is unproductive (Aleven et al 2004), and these bad help seeking behaviors could be mitigated, although their model has not yet been implemented into a live tutor in a classroom setting. Based on the hint and help research our implemented method provides the right type of help at the right time when a student needs it.

In order to give appropriate help when a student requests it, the software must have an adequate model of the problem as well as information on what the student knows. To give help, an ITS will generally include a domain model for solving problems and a student model to track what the system believes a student knows. The domain model will usually include details to identify both correct and incorrect problem solutions. The student model often consists of knowledge components (KCs) and some number or probability representing the percent chance that the student has mastered the KC (Anderson, 1982). Tracking changes in student knowledge is called Knowledge Tracing in the cognitive tutors. This knowledge tracing can be a simple as counters of problems correct and incorrect or more complex cognitive models that use Bayesian techniques modeling probabilities of slips and guesses (Chang et. al, 2006).

#### 2.2.1 Cognitive Tutors

The cognitive tutors based on ACT-R theory (Taatgen, and Anderson 2008), which were originally developed at Carnegie Mellon University, have the largest user base and have collected the most publicly available data including over 25 million student actions as of June 2009 (available at www.learnlab.org). ACT-R models knowledge by assigning production rules to model problem-solving steps. While students work in a cognitive tutor, problem-solving steps are matched to production rules in a process called model tracing. Each production rule has been hand tagged with individualized feedback for incorrect steps, and when a student solution is matched to a production rule, this feedback is given to the student. It is the creation of production rules and their accompanying annotations that take the greater part of time needed to construct cognitive tutors. The first cognitive tutor was a tutor to teach LISP programming (Anderson and Skwarecki 1986). Students using the LISP tutor completed problems 30% faster and scored 43% better than the non tutored students (Anderson et al 1985). Since then a number of successful tutors based on the ACT-R cognitive architecture have been created including the PAT tutor for algebra (Koedinger and Sueker 1996), the geometry tutor (Matsuda and VanLehn 2004), and the Ms. Lindquist web based algebra tutor (Heffernan and Koedinger 2002). The PAT tutor and geometry tutor were extensively studied in the classroom and shown to be effective (Koedinger et al 1997). These tutors became the basis of the spin off company called Carnegie Learning (www.carnegielearning.com), which currently provides full curriculms integrated with the intelligent tutors and is used by over 500,000 students per year. The Ms. Lindquist tutor is available free online for use in algebra, and is important to our work in the way it implements scaffolding. The Ms. Lindquist system implements scaffolding in the form of hints. Several hints per step are given followed by a "bottom out" hint that gives the student the answer to the particular problem or step. We followed this approach in the implementation of our methods in the Deep Thought logic tutor (Chapter 5 and 9). Because of the success of the cognitive tutors and the scaffolding strategy in Ms. Lindquist, we are adopting the ACT-R model as a basic framework, and our methods seek to achieve model tracing and provide scaffolding hints while students work problems.

### 2.2.2 Constraint Based Tutors

Another successful type of intelligent tutors are Constraint Based Tutors. These tutors do not track a student's path through a particular problem and are only concerned with the student's current state. Within this state, constraint-based tutors look for violations of problem constraints, requiring less time to construct and work well for less procedural problems (Mitrovic and Martin 2002). This work is based on Ohlsson's work on knowledge representation as constraints at the University of Illinois (Ohlsson 1994)

and the ITS Research group in New Zealand led by Mitrovic. A typical constraint takes the form of: If <relevance condition> is true, then <satisfaction condition> had better also be true, otherwise something has gone wrong. One of the constraint based tutors is the SQL Tutor (Mitrovic and Martin 2002). An example constraint for this tutor is: If <Table name exists in SELECT Clause> is true, then <Table name exists in FROM Clause> had better also be true. If this constraint is not met in a student attempt, the tutor would let them know, meaning that if a column is selected from a specific table the table must be referenced. This tutor has been extensively used and today is supplied as a free web based supplement to Addison Wesley's SQL textbooks since 2006. Studies of the SQL tutor have shown that students using the tutor scored 11.5% points higher than those not using the tutor, and this result was statistically significant (t= 2.68, p = .01) (Mitrovic and Ohlsson 1999).

Although they have been shown to be effective, constraint based tutors suffer from several limitations. First, unlike a cognitive tutor that matches production rules at any state, constraint based tutors can only give feedback on what is correct in current problem state based on the what is known in the final solution state. If part of the current state is unknown to the constraints the tutor assumes it is correct while a cognitive tutor would assume the unknown portion of the state is incorrect. This means that constraint based tutors can only provide condition violation feedback, but may not be able to direct a student from their current state to the goal, as a cognitive tutor is built to do.

In a comparison of cognitve and constraint based tutors the KERMIT SQL constraint based tutor was rewritten using production rules like a cognitive tutor (Mitrovic et al 2003). The constraint based tutor was quicker to build but the feedback it provided to students was less specific (Mitrovic et al 2003). With these issues in mind, there are certain domains where constraint based tutors work well (such as formulating SQL queries), and other domains where other approaches are preferable. We implement our method in the logic domain. Since a solution is always possible from a given state if the problem is solvable, a constraint-based logic tutor would have a difficult time providing any strategies for solving the problem. Our method shrinks the overall solution space based on paths that previous students used to solve the problem, and seeks to provide hints like those in a cognitive tutor, to guide students to the solution.

# 2.2.3 Authoring Tools

As stated previously, one major problem with the adoption of ITSs into mainstream education is the difficultly in creating them. The major thrust so far to alleviate this difficulty has been to create authoring tools to simplify ITS creation.

One of the first successful authoring tools is REDEEM, which was built to reduce the time needed to create an ITS and allow teachers to apply their own teaching strategies in an existing computer-based training (CBT) system, in a variety of domains from mathematics to biology to learning how to operate machinery. The authoring tool has been used in secondary education (Aisworth et al 2000) and also by the Royal Navy (Ainsworth et al 2001). REDEEM has been shown to be more effective than a non-expert human tutor in improving student test scores (Ainsworth 2003), but does not have a detailed model of the domain like the more complex production rules systems. REDEEM instead focuses on improving the student-tutor interactions in order to increase student involvement with the tutor. REDEEM claims to not be as effective as cognitive tutors with complex production rules systems (Ainsworth 2004). Another tool, the Cognitive Tutor Authoring Tool (CTAT), is based on production rules and ACT-R. CTAT has both a flash and java interface and can be used to quickly design a tutor interface. In addition to providing tools to build the tutor interface, CTAT allows users to create production rules that can be applied to specific problems. CTAT can also automatically extract production rules based on worked examples (Koedinger et al. 2004). Finally, CTAT allows teachers to work problems, in the interface that they have created, and annotate each step with hints and feedback messages. In this way, they predict frequent correct and incorrect steps in student solutions, and then annotate individual steps with appropriate hints and feedback in a behavior recording tool seen in figure 2.2. This is similar to the method we use in Chapter 9, although our method is automated. A variety of tutors have been created with CTAT, including a middle school math tutor (Koedinger et al. 2004).

The authors of the constraint-based tutors created the ASPIRE authoring tool to speed the development of constraint based tutors (Mitrovic et al 2006). ASPIRE provides an interface for the creation of constraints that can be applied to one or more problems. It has been used to create the current version of the SQL tutor and is the primary tool being used to create constraint based tutors. The SQL tutor developed using ASPIRE was shown to be effective in four separate studies where students using the constraint based tutors outperformed students not exposed to the tutor (Mitrovic et al 2007).

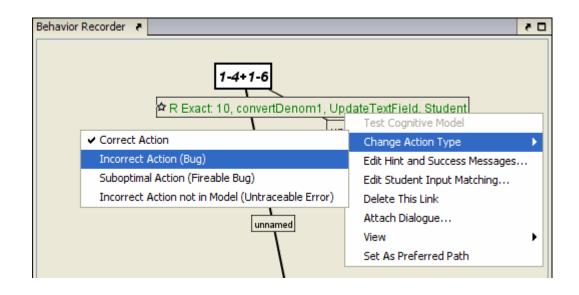


Figure 2.2: An example of the CTAT behavior recorder interface. The white rectangle shows the student problem step. On this screen, a teacher is annotating the step to mark it wrong. Other options allow for adding hint and success messages as shown on the selection box.

Although these authoring tools provide a quicker way to develop ITSs, there are two major hurdles to their mainstream acceptance in the CAI field. First, each of these tools has a significant learning curve that requires developers to devote time that many would prefer to spend creating their own software. Second, since these tools are all academic based they lack the polished qualities of off the shelf software and in practice require assistance from the authoring tool team to create a finished product. Because of these hurdles authoring tools have not lived up to the promise of providing quick and easy adaptive features.

# 2.2.4 ITSs for logic

Our work with tutors has primary focused on the domain of solving propositional logic proofs. There are several other tutors that have been created for logic including

Carnegie Mellon Proof Tutor (CPT) (Scheines and Sieg 1994) and the Logic-ITA (Intelligent Teaching Assistant) (Merceron and Yacef 2005). Of these, the Logic-ITA is the most intelligent, verifying proof statements as a student enters them, and providing feedback after the proof is complete on student performance. Logic-ITA also has facilities for considerable logging and teacher feedback to support exploration of student performance (Merceron and Yacef 2005), but does not offer students help in planning their work. In the Logic-ITA tutor, student data from the log files of past classes was mined to create counter examples that showed student errors that were likely to be made on problems that used specific groups of rules. These examples were added to the tutors and incorporated into the lectures (Merceron and Yacef 2005). Logic-ITA as of this writing is no longer being used or available.

The CPT used production rules aimed at directing students down a correct solution path via a method the authors called "strategic thinking". The goal was to limit the total search space that a student solving a proof could use. The CPT tutor is no longer used, but was the foundation for the Automated Proof Search (APros) proof tutor that is part of the online course offered by Carnegie Mellon (oli.web.cmu.edu/openlearning). APros implements a proof solver with the production rules from CPT that support strategic thinking (Sieg 2007). To date, there has not been an empirical study done on the effectiveness of APros.

In this research, we apply educational data mining from two existing logic tutors, the Proofs Tutorial and Deep Thought, to create domain models using MDPs to develop a method of model tracing to build problem specific cognitive models that can provide students context specific hints based on their current approach.

# 2.3 Using Data in Intelligent Tutors

In recent years the field of Educational Data Mining (EDM) has emerged from the Intelligent Tutoring and Artificial Intelligence in Eduction communities. EDM as a field uses raw data from educational systems to understand student learning and improve learning systems. In 2008, the 1<sup>st</sup> International Conference on Educational Data Mining was held in Montreal Canada, followed in 2009 with the 2<sup>nd</sup> International Educational Data Mining Conference held in Cordoba Spain. In one EDM approach, data from the ADVISOR reading tutor was used with reinforcement learning to build agents to represent students and the pedagogical model (tutor). These agents were used predict the amount of time students took to solve arithmetic problems, and to adapt instruction to minimize this time while meeting teacher-set instructional goals (Beck and Wolfe 2000). Another system called SimStudent uses data collected from CTAT to student models based on production rules (Matsuda et al 2007). Although SimStudent could be used like our methods to provide hints, it is being used to predict future student performance for the purpose of evaluating CTAT tutors. When SimStudent was trained on 15 problems, the system correctly predicted correct student responses over 80% of the time, but the current implementation of SimStudent does not correct student errors.

Student data has been used with CTAT to build initial models for an ITS, in an approach called Bootstrapping Novice Data (BND) (McClaren et al. 2004). In this approach, each student attempt from student log data is read in through a behavior recorder and then added to a large graph. The graph includes information on whether a path is good or bad based on information provided from the log data. Instructors can then view these graphs and add hints and feedback using the example tracing tutor interface in

CTAT. Although the BND approach saves time in entering example problems, it still requires expert instructors and programmers to create a tutor interface and annotate the extracted production rules with appropriate hints. Similar to the goal of BND, we seek to use student data to directly create student models for an ITS. However, instead of feeding student behavior data into CTAT to build a production rule system, our method uses data to generate Markov Decision Processes that represent all student approaches to a particular problem, and use these MDPs directly to generate hints. We further apply reinforcement learning via value iteration to the MDPs to give a specific value to each student state. This value incorporates knowledge from all past student attempts on the specific problem and can be used to direct student to best next state for solving the problem. Our work with Bayesian Knowledge Bases (Chapter 10) breaks our MDPs into their constituent parts to provide more general problem-solving steps that can be used for problems where no data are available.

2.4 Summary

Although ITSs have been shown to improve student learning, their use has not caught on at the same level of CAI in the classroom. The main reason for this is the difficulty in building these adaptive systems. Research has shown that it takes developers, educators, and subject experts 100-1,000 hours to build just one hour of adaptive instruction for a ITS (Murray, 1999). Adoption into schools is difficult for a number of reasons cited by Koedinger, et al (1997). One is that ITSs are self-contained with many of the teaching decisions already built in, meaning that in order to use these systems educators are locked in to using the approaches they give. Distribution and support of the software are important issues. Many tutoring systems are available, but are not well documented or supported. Installing and using them can be difficult. A number of tutors like Ms. Lindquist are available online to make access easier (Heffernan and Koedinger 2002). However, approaches are still needed to make new tutors and make them so that teachers can use them as they wish.

In this thesis we have shown that a Markov Decision Process derived from data can be used to represent procedural domain knowledge in several domains, that we can combine this MDP with instructor knowledge to automatically generate effective, context-specific hints adapted to individual students, and that applying a Bayesian Knowledge Base to these MDPs across multiple problems can be used to create hints for problems where no data yet exists. We believe that our work provides a basis for adding more adaptive support for students to CAI. Our work also provides a foundation for building a tool for teachers to understand student work and modify hints and feedback to adapt a tutor for their own uses.

#### CHAPTER 3: MARKOV MODELS FOR HINT GENERATION

In this chapter, we explore our novel application of Markov decision processes (MDPs) for building and visualizing student knowledge models, and integrating these models into existing computer-aided instructional tools to automatically generate context specific hints. The MDP method is straightforward to implement in many educational domains where computer aided instruction exists. We have focused on improving existing CAI to teach logic proofs. This is a domain with multiple solutions paths to most problems, and based on the rule set available it is likely impossible to cover all possible steps a student might take. For example, students might use the "addition" rule to create a new statement by adding new variables to an existing true statement, leading to infinite possible variations that students can derive.

In this chapter, we first demonstrate how to create a Markov model including defining the state and actions. From this Markov model, a learning algorithm is applied to generate a value for each state. Then, we visually explore student responses combined into a MDP that represents the variety of observed solutions to a problem. Next, we discuss how to construct a hint generator using the MDP and how to construct a feasibility study to determine the probability of hint availability. This feasibility technique is a valuable contribution that can be used to make decisions about the appropriateness of MDPs for hint generation in a particular problem domain. Finally, we describe how a MDP hint generator has been integrated into a logic tutor and discuss its effects on student learning.

#### 3.1 Background

The initial goal for our method was to speed the extraction of production rules from student log files using Markov Decision Processes (MDPs). Since initial conception, we have modified our MDP approach to allow creation of hints without the intermediate creation of production rules. We also leverage existing computer-aided instruction (CAI) tools and data to reduce time to build an intelligent tutor, using the already-built CAI problem-solving interface along with student data to create MDPs for model tracing, and have reduced the hint annotation time by creating an automatic hint generator.

MDP-based tutors work best in situations where CAI already exists, problems consist of a series of related steps most often solved using similar strategies, and log data is readily available. Many CAI tools exist for math and science problems, which often have multiple related steps but involve a limited number of problem-solving strategies. For the best hint generation, it is best if errors and correct solutions are labeled or detected. However, the MDP approach can be used to analyze problems and build probabilistic MDP tutors without correct and incorrect labels.

3.2 Method

The process of creating an MDP analysis or tutor has several phases. In the first phase, we use log data to create a directed graph of student work. We convert each step of a student solution attempt to a state, and states are joined to each other by the actions a student took to move from one state (problem step) to the next. We combine all states and actions to create a graph of all student work, by taking the union of all states and actions, and mapping identical states to one another. In the second phase, we convert this graph of student work into a Markov Decision Process (MDP), where state-transition probabilities are set and reward values are assigned to each state-action pair. Once constructed, this MDP can be used to visualize all student work, with reward values in the MDP representing a measure of the value of each state in reaching a correct or common pattern in problem-solving.

As part of creating an automatic hint generator, we constructed a matching function that behaves as a model tracer that matches student work to states in the MDP. We also construct a hint template in collaboration with domain experts. Together, the MDP, hint template, and matching function combine to create the hint generator which provides individualized hints for a particular problem. When the hint generator is added to a CAI, we create an MDP-tutor.

Formally, a Markov decision process (MDP) is defined by its state set S, action set A, transition probabilities P, and a reward function R (Sutton and Barto 1998) (Russell and Norvig 1995). On executing action a in state s the probability of transitioning to state s 'is denoted  $P(s \ s, a)$  and the expected reward associated with that transition is denoted  $R(s \ s, a)$ . States and transitions in the MDP must be constructed to adhere to the Markov property, which states that the probabilities of reaching future states depend only on the current state, regardless of past states. This means that states do not have memory, so they must contain all information, or features, needed to fully describe each step taken in a problem until the current moment.

The most difficult aspects of MDP problem-solving analysis are feature selection and granularity for defining state and actions, and assigning appropriate values that accurately reflect both successful and incorrect solutions. If a state contains too many features, such as every key or mouse press in a solution, it is likely that too many states will be created, and matching a students' current state to these states will be more difficult. Creating states that contain too few features could result in less specific hints. The state features can be collected in an ordered or unordered fashion. Ordered states retain information on how the student worked the problem and may be particularly important in some domains, but preserving order will increase the state granularity. Actions are the transitions between states. In the context of CAI, an action is anything that changes the problem state. Depending on how states and actions are defined it is possible and acceptable for the same action to lead to multiple different states. For example, when a rule such as DeMorgan's is applied to a logic statement, it could be applied to different parts of the statement, yielding different states. A rule/action might also be misapplied, giving incorrect states in one application and correct ones in another. Similar to state descriptions, the granularity of action descriptors determines whether this type of overlap can occur.

Figure 3.1 shows how we have applied our technique to turn the Deep Thought Logic CAI into an MDP-tutor, which provides hints while students solve logic proofs (Croy 1999). In Deep Thought, state features include the premises, statements, and conclusion visible on the screen. For example, the state in Figure 3.1 could be described as [not(T and L), if not T then not N, not (E or T), if N then T, not E and not T, not T, not N]. Logic tutor "actions" occur when a student clicks on a rule button, shown on the left in Figure 3.1. This granularity allows students to attempt partial steps without invasive feedback during their exploratory step construction.

Applet Viewer: deepThought.class Applet		<u>_   ×</u>
	E and not T not T	Options     ▼       Rules       MP     MT       DS     ADD       SIMP     CONJ       HS     CD       DN     DEM       IMPL     TRANS       EQUIV     Image       COM     ASSOC       DIST     ABS       EXP     TAUT
TOTALS Level1: 0/5 Level2: 0/6 Level3: 0/10	CURRENT 3-6	Hint
Applet started.		

Figure 3.1: An example of the Deep Thought Interface, with problem 3.6 partially completed. The statements at the top are "premises" which are given at the problem start, and the student is trying to prove the statement "not N", as denoted with a question mark.

It is important to consider errors and how they will be recorded into states. When a student makes an error during a problem attempt, a state should be created, but then it must be decided if the student will remain in the error state or will be moved back to the last non-error state. Often this decision will be made based on the way the CAI works when the student makes an error. Does the error remain on the screen, or is a message provided and the student is returned to the state before the error occurred? If errors are persistent in the CAI, they should remain part of the state. When the reward values are assigned, as described below, it is important to penalize only the states in which an error originally occurs, and not those that follow on. In Deep Thought, errors are detected and are not retained on the screen, so in our MDP, error states are recorded, but these states connect back to the preceding problem state.

Once all student attempts are combined into a single graph, we need a way to evaluate states in the MDP and find optimal solutions to complete a problem. In a traditional sense, an optimal solution is a shortest path that takes a student from the start to the correct completion of a problem. If we can determine values for whole student attempts, corresponding to leaves in the student work graph, then we can use reinforcement learning to assign values to intermediate problem states. The simplest way to assign values to valid solutions is to create an artificial "goal" state and connect the last state in a successful problem solution to this goal state.

We set a large reward for the goal state(s) and negative rewards for incorrect states. A small negative reward is assigned to each transition. Setting a negative reward on actions causes the MDP to penalize longer solutions. Next, value iteration, a reinforcement learning technique using Bellman backup, is used to assign values to all states in the MDP (Sutton and Barto 1998). The equation for calculating values V(s) for each state *s*, where R(s) is the reward for the state,  $\gamma$  is the discount factor, and  $P_a(s,s')$  is the probability that action *a* will take state *s* to state *s* 'is:

$$V(s) = R(s) + \gamma \max_{a} \sum_{s'} P_{a}(s,s') V(s')$$

For value iteration, V is calculated for each state until there is little change in the function over the entire state space. Once this is complete, the optimal solution in the MDP

corresponds to taking a greedy traversal approach in the MDP (Barnes and Stamper 2007). The reward values for each state then indicate how close to the goal a state is, while probabilities of each transition reveal the frequency of taking a certain action in a certain state.

The actual reward values may need to be modified to fit a certain domain. In our tests with the logic tutor we initially used a large reward for the goal, +100, and a negative reward, or penalty of -10, for errors. As we analyzed the data it was apparent that our error penalty was too high and caused the best path through the MDP to reflect an error avoidance policy. To correct this issue a smaller error penalty can be used, which will give errors less weight and more weight to a shorter path. In order to determine the best policy to use for a particular domain and group of users it is important to work with domain experts and review several problem MDPs before using them in a live environment.

## 3.3 Hint Generator

Once MDPs are created they can be used with a matching function and hint template to automatically generate individualized hints. In order to prepare the MDP for hint generation, we first remove error states from the MDP, since we would never want to lead students to an error. At this point, when a hint is required the first step is to match the student's current state to a state in the MDP, and we describe several matching functions in Chapter 5. If found, the hint generator can compare that state's successor states, and use the successor with the highest reward value to generate a hint. The hint can suggest the action to take, the state features in the next state, or the state features in the current state that are used to get to the next state. Educators who are using the CAI will be invaluable in determining which state features and actions are important and how they can be generalized into a hint template. Typically a hint sequence will be provided for a given state. A hint sequence refers to hints that are all derived from the same current state, and would be sequentially given to the students each time the hint button was pressed while the problem remained in the same state. A hint sequence for the tutor might consist of four types of hints: 1) indicate a goal expression to derive from the next state, 2) indicate the next action, 3) indicate what parts of the current state are used to reach the next state, and 4) a bottom-out hint combining 1-3. For the problem state seen in Figure 3.1 from the Deep Thought logic tutor, the hint sequence given in Table 3.1 would be generated. These hints are based on the best next action and state from the student's current state. For each state, four distinct hints are generated. If a student requests a hint, then makes an error, and requests a hint again, the next hint generated is the next one in the current sequence. Once a student performs a correct step, the hint sequence is reset.

Table 3.1 Hint sequence derived from example student solution. The best successor state is decomposed into parts to generate each of the hints.

Hint #	Hint Text
1	Try to derive not N working forward
2	Highlight if not T then not N and not T to derive it
3	Click on the rule Modus Ponens (MP)
4	Highlight if not T then not N and not T and click on Modus Ponens (MP) to get not N

One additional consideration is what to do when no match to the current state exists in the MDP. In this case when a specific hint is not available the hint generator can either return that a hint is not available or the hint generator can always seek backwards in the student's path until a state is reached where a hint can be given. Our hypothesis was that we could provide hints a majority of the time using just one semester of data to train an MDP (Barnes and Stamper 2008). In order to validate this hypothesis, we performed a cross-validation study on four semesters of data, checking to see how many hints were available using different semesters and different matching functions for hint generation. This analysis is shown in detail in Chapter 5. We have added a hint generator to the Deep Thought CAI to create an MDP-tutor for several Deep Thought problems, and in Chapters 6 and 7 we discuss two experiments to evaluate the generated hints in an actual classroom.

## 3.4 Summary

In this chapter we have shown how to use student data gathered from CAI to create MDPs to analyze problems and provide context-specific hints. The MDP method for generating hints was applied to a data from tutors for teaching logic proofs, but the method is straightforward to implement in many educational domains where computer aided instruction exists for problem solving in procedural domains. The implementation of our method on three additional domains is in fully shown in Chapter 11.

## CHAPTER 4: MARKOV MODELS AS A VISUALIZATION TOOL

Once a MDP is generated, it can be used by educators to provide a visualization of student solutions to a problem. These visualizations show the many different ways in which students solve a problem. In this chapter we test the following hypotheses:

Hypothesis 1: The generated MDPs can be useful to educators to identify student strategies for solving a problem.

Hypothesis 2: Educators will be able to better identify trouble spots using the MDPs.

Each step of the problem is represented by a state and a reward value that reflect the step's frequency, correctness, and nearness to the solution. This visualization allows educators insight into student learning, revealing correct approaches and student behaviors that can indicate areas for further instruction. A sample problem is shown in Table 4.1 and Figure 4.1, and the visualization of the most frequent valid states in the MDP created for this problem is given in Figure 4.2. The key to the states and actions in this graph are explained in Table 4.2. Figure 4.2 shows the aggregate MDP restricted to only valid states and frequent state-action pairs. Without knowing any information about the domain for the example, the graph still shows interesting information. An observer can see that there is only one frequent successful path – and this solution is also a concise, expert solution. Very quickly, educators can identify the strategies most students

are using to solve a problem, and they can also identify paths in which students appear to be having trouble solving the problem.

#### 4.1 Background

In this chapter, we explore all student attempts at proof solutions, including partial proofs and incorrect rule applications, and use visualization tools to learn how this work can be extended to automatically extract a production rule system to add to our logic proof tutorial. In our first work (Stamper 2006), we performed a pilot study to extract Markov decision processes for a simple proof from three semesters of student data from Deep Thought, and verified that the rules extracted by the MDP conformed to expert-derived rules and generated buggy rules that surprised experts. In this chapter, we apply the technique and extend it with visualization tools to new data from the Proofs Tutorial.

The Proofs Tutorial is a computer-aided learning tool implemented on NovaNET (http://www.pearsondigital.com/novanet/). This program has been used for practice and feedback in writing proofs in university discrete mathematics courses taught by several instructors at North Carolina State University since 2002. In the Proofs Tutorial, students are assigned a set of 10 problems that range from simpler logical equivalence applications to more complex inference proofs. (The tutorial can check arbitrary proofs, but it is used for a standard set of exercises). In the tutorial, students type in consecutive lines of a proof, which consist of 4 parts: the statement, reference lines, the axiom used, and the substitutions which allow the axiom to be applied. After the student enters these 4 parts to a line, the statement, reference lines, axiom, and substitutions are verified. If any of these are incorrect, a warning message is shown, and the line is deleted (but saved for later analysis).

Table 4.1 lists an example student solution. Figure 4.1 is a graphical representation of this proof, with givens as white circles, errors as orange circles, and premises as rectangles.

Statement	Line	Reason
1. a → b		Given
2. $c \rightarrow d$		Given
3. ¬ (a → d)		Given
⊐ a v d	3	rule IM (error)
4. a ^ ¬ d	3	rule IM implication
5. a	4	rule S simplification
b	4	rule MP (error)
b	1	rule MP (error)
6. b	1,5	rule MP modus ponens
7. ¬ d	4	rule S simplification
8. ¬c	2,7	rule MT modus tollens
9. b ^ ¬c	6,8	rule CJ conjunction

 Table 4.1: Sample Proof 1 Solution (red lines are errors)

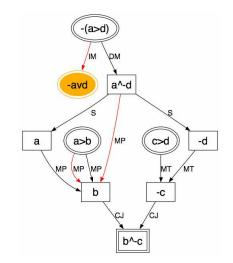


Figure 4.1: Graph of Proof 1 Solution (Red lines are errors)

# 4.2 Experiment

The experiment presented in this chapter uses data from the four fall semesters of 2003-2006, where an average of 120 students take the discrete math course at NC State

University each fall. Students in this course are typically engineering and computer science students in their second or third year of college, but most have not been exposed to a course in logic. Students attend several lectures on propositional logic and complete an online homework where students complete truth tables and fill in the blanks in partially-completed proofs. Students then use the Proofs Tutorial to solve 10 proofs as homework, directly or using proof by contradiction. The majority of students used direct proof to solve proof 1. We extracted 429 of students' first attempts at direct solutions to proof 1 from the Proofs Tutorial. We then removed invalid data (such as proofs with only one step to reach the conclusion), resulting in 416 student proofs. Of these, 283 (70%) were complete and 133 (30%) were partial proofs. Due to storage limitations, a few (6) of these proofs may have been completed by students but not fully recorded. The average lengths were 13 and 10 lines, respectively, for completed and partial proofs. This indicates that students did attempt to complete the proof.

After cleaning the data, we load the proofs into a database and build an MDP for the data. We then set a large reward for the goal state (100) and penalties for incorrect states (10) and a cost for taking each action (1). Setting a non-zero cost on actions causes the MDP to penalize longer solutions (but we set this at 1/10 the cost of taking an incorrect step). These values may need to be adjusted for different sizes of MDPs. We apply the value iteration with a Bellman backup (reinforcement learning technique) to assign reward values to all states in the MDP.

As previously explained in Chapter 3, we use value iteration to generate a value, *V*, that is calculated for each state until there is little change in the value function over the entire state space. Once this is complete, the optimal solution in the MDP corresponds to

taking a greedy traversal approach in the MDP (Sutton and Barto 1998). The rewards for each state then indicate how close to the goal a state is, while probabilities of each transition reveal the frequency of taking a certain action in a certain state. For generating a visualization, just one step of value iteration was performed to cascade goal values through the MDP.

We created MDPs for each semester of data, and one for the aggregate. This resulted in a set of states, reward values, and actions for each MDP. On average, the four semesters yielded MDPs with158 states (ranging from 95-226 states in a semester). The most frequent approaches to problems were very similar across semesters, and the most frequent errors were also repeated. Therefore, in the remainder of this paper, we examine the aggregate MDP. Using Excel®, we assigned labels to each state in the MDP (just using the latest premise added), colors for errors, state values, and action frequencies, and prepared the data for display. We used GraphViz (www.graphviz.org) to display the output and convert into pictures. Table 2 shows the legend for nodes and edges. After graphing each MDP, we continually refined the data being displayed to explore questions about the student data. We present our findings in the following section.

Table 2: Legend for MDP edges and nodes

Edges (Values=Frequency)	Nodes (Values=Rewards)	
	Err <0 (0-19) (20-49) (50-89) (90+	

### 4.3 Results and Discussion

The aggregate MDP run on all four semesters of data has a total of 547 states (individual semester MDPs each contained 95-226 unique states). The MDP can be seen in Appendix B. From interactive exploration, the course instructor found that 90% of all student errors related to explaining their actions, and a great majority of these were on the simplification rule. This indicates a need to improve the interface for students to perform this explanation. The instructor also found that students commit a great number of errors in the first step but less as they progress, indicating that students have the most trouble getting started but after that don't get stuck as often as the instructor thought they might. This work provides the foundation for building a tool for teacher visualization that will allow for pruning nodes below a certain reward or frequency, and also for highlighting all the correct or incorrect applications of a particular action. We demonstrate some of these views in Figures 4.2-4.3.

Figure 4.2 shows the aggregate MDP restricted to only valid states and frequent state-action pairs. Shaded or yellow nodes indicate states where students were likely to make errors in the next step. The graph shows only one frequent successful path – indicating an optimal solution that students can perform. This path also corresponds to an expert solution. On this path, it seems that errors are occurring in going from state (a^-d) to (a), demonstrating our observation that applying simplification is difficult for students. As in the overall MDP, this restricted view also shows many errors at the start, indicating that students have trouble getting started. Following the shaded path, second from the lowest in Figure 4.2, we observe that several (20-49) students apply IM (implication) in various ways; this path is very error-prone and does not (frequently) lead to a solution. This indicates a need to help students plan proof strategies. In future work we could detect this type of path in the MDP and offer hints to help avoid it.

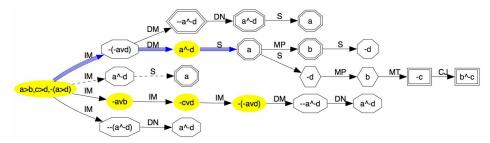


Figure 4.2: View of MDP restricted to valid states and frequent actions

To further examine student approaches, we expand this graph to include error states in Figure 4.3. In most errors, students find the correct premise (e.g. –d, which is correct) but have trouble explaining how the rule was applied to get the premise. For example, the rule for S (simplification) states  $(p^q) \rightarrow p$ , so to obtain  $(a^{-d}) \rightarrow -d$  the student must show that we substitute p=-d and q=a. From this information, the course instructor could conclude that students need a better interface for explaining rule applications. For example, in another logic tutor called Deep Thought, students are not required to perform substitutions if the program can detect them itself, and for simplification, the program asks: Right or Left? Anecdotally and intuitively, students seem to have less trouble with this approach. All but two of the remaining error states (indicated with darker shading and a double border) are due to substitution errors. (Start)  $\rightarrow$  (-(a^-d)) is an incorrect application of IM (it's missing a not), while Contrapositive (CP) was frequently applied to obtain -c from c>d and -d (which needs Modus Tollens, MT). To course instructors, these findings indicate that more practice might be needed with these rules in the context of negated variables.

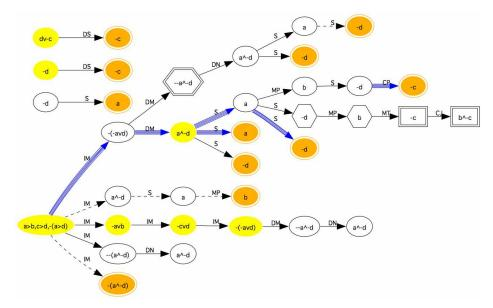


Figure 4.3: View of MDP restricted to frequent states and actions

These visualizations are useful in understanding what states will be used to generate hints based on frequent responses that are closest to the problem solution. However, this does not yield insight into a more general application of MDPs to proofs and what types of production rules might be generated for general problems. To make more general production rules for proof problems, we will take MDPs from several problems and attempt to learn general rules. For instance, a production rule often applied by experts is, "if  $(p \rightarrow q)$  and (p) are statements then apply MP to obtain the new statement (q)". One solution to this issue is to break MDP states down into their problem steps, which can be seen in Chapter 10.

We created Figure 4.4, (which is a directed graph, not a MDP), by mapping all correct states with a common last statement into a single node, which corresponds to grouping unique action/statement pairs. We then eliminated all low-frequency actions (taken less than 9 times) and the simplification rule (since we plan to change the interface to improve usage of this rule). This new visualization of the paths of student solutions

allows us to track frequent solution attempts regardless of order. In other words, our previous MDP views correspond to unique paths, while this graph shows us relationships between consecutive steps in the proof regardless of what was done before.

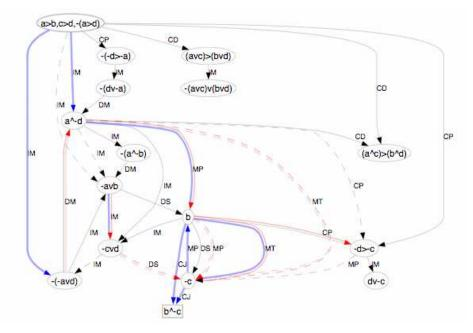


Figure 4.4: Graph showing inferences, unique premises and frequent (>9) actions

In Figure 4.4, there are some dead-end paths, meaning that several students started proofs in these directions but few students were able to reach the solution this way. These dead-end paths can be used to derive feedback to students that their approach may not be productive. We can also use Figure 4.4 to derive most frequent orderings of student solutions. To do so, we start at the (top) start node and choose a frequent (wide) edge, and repeat without visiting nodes twice, until we reach the solution, as in Figure 4.5.

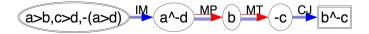


Figure 4.5: Most frequent proof solution sequences, derived from Figure 5

Some secondary approaches are shown in Figure 4.6, demonstrating how a teacher could use Figure 4.4 by following particular paths but not repeating any nodes visited, to find unique solutions to the proof. These approaches demonstrate students' frequent preference to use Disjunctive Syllogism (DS), even though these solutions are longer.

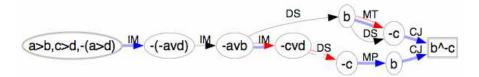


Figure 4.6: Secondary proof approaches derived from Figure 5

In both Figures 4.5 and 4.6, there are errors (on the double edges) leading to and from states containing negated variables. This observation reflects instructors' experience that students need more practice in using rules when variables are of negated, and in applying rules in sequence to achieve a goal.

4.4 Summary

This chapter describes the basis of our approach to mining Markov decision processes from student work to automatically support model tracing and discussed how this approach can be applied to a particular computer-aided instructional system. This approach differs from prior work in authoring tutoring systems by mining actual student data, rather than relying on teachers to add examples the system can learn from. In this chapter, we have explored visualizations of the Markov decision processes extracted from solutions to a formal logic proof to determine how to improve the tutor and how we might proceed in building useful production rules and feedback. We believe that the process we have applied to creating problem visualizations can be useful in learning about other problem-solving processes from student data, instead of creating expert systems by hand. From these visualizations, instructors learned:

1) Although instructors hypothesized that students need help in planning, this did not seem to be the case. Instead, students needed help on getting started.

2) As expected, students need more practice with negation.

3) The overwhelming majority of student errors were in explaining rule applications. A better interface is needed for this step.

We have also concluded that the extracted MDPs will be useful in generating student feedback. The extracted MDP does contain a frequent expert-like path and contains a significant number of correct paths and student errors. The proofs and Depp Thought tutors can already classify many errors students make. Adding the MDP to these tutors will enable them to provide hints. This MDP can constantly learn from new student data. We note that on cold start for a new problem that has no student data, the system will still act as a problem-solving environment, but after even one semester of data is collected, good feedback can be generated as shown in Chapter 5. As more data is added, more automated feedback can be generated.

## CHAPTER 5: AUTOMATIC HINT GENERATION VALIDATION

The goal of this chapter is to use historical data to verify that we can generate a sufficient number of hints to support students while working problems in the the NCSU Proofs Tutorial. Our hypothesis is:

Hypothesis: We will be able to generate hints, from one semester of data, which would have been available 50% of the time if past students could have had hints on every problem step they took.

The hints we generate will help students focus their attention on an appropriate next subgoal.

## 5.1 Background

Giving students hints has been shown to improve learning and skill transfer over minimal and condition violation feedback (McKendree 1990). Since the Proofs Tutorial has been used for several years, we have a large corpus of data to use in building student models from historical data. We create a student model for each problem, and use it to generate intelligent hints. As a new student works a problem, we record his or her sequence of actions as a state. If the current state is matched in the model, and the matched state has a successor closer to the goal, we will enable a Hint Button, as discussed in the next chapter, to give contextual help. From the successor state with the highest reward value, we derive a hint sequence: 1) indicate a goal expression to derive, 2) indicate the rule to apply next, 3) indicate the premises (lines) where the rule can be used, and 4) a bottom-out hint combining 1-3. An example of this hint sequence was previously described in Table 3.1. If a student's state is not found in the model, the Hint Button will be disabled. Such a student will not get goal feedback. However, we can add the student's action and its correctness to our database, and periodically run value iteration to update the reward function values. Before an update is applied, we could test the update by examining new MDP states to ensure that unusual solutions have not superseded existing good solutions as hint sources.

The method of automatic hint generation using previous student data we propose in this chapter reduces the expert knowledge needed to generate intelligent, contextdependent hints. The system is capable of continued refinement as new data is provided. In this chapter, we demonstrate the feasibility of our hint generation approach through simulation experiments on existing student data. We show that our approach is appropriate for generating hints for specific problems with existing prior data, while we show in Chapter 10 that machine learning applied to MDPs may be used to create automated hints for new problems in the same domain.

In this chapter, we use historical data to estimate the availability of hints using different types of state-matching functions and differing datasets for training. We use data from the four fall semesters of 2003-2006 (denoted f3-f6), where an average of 220 students take the discrete math course each fall. Students in this course are typically engineering students in their 2nd or 3rd years, but most have not been exposed to a course in logic. Students attend several lectures on logic and then use the Proofs Tutorial to solve 10 proofs. Sixty percent of students used direct proof when solving proof 1. We extracted 537 of students' first attempts at direct solutions to proof 1.

The data were validated by hand, by extracting all premises generated by students, and removing those that 1) were false or unjustifiable, or 2) were of improper format. We also remove all student steps using axioms Conjunction, Double Negation, and Commutative, since students are allowed to skip these steps in the tutorial. After cleaning the data, there were 523 attempts at proof 1. Of these, 381 (73%) were complete and 142 (27%) were partial proofs, indicating that most students completed the proof. The average lengths, including errors, were 13 and 10 steps, respectively, for completed and partial proofs. When excluding errors and removed steps, the average number of lines in each student proof is 6.3 steps. The validation process took about 2 hours for an experienced instructor, and could be automated using the existing truth and syntax-checking program in our tutorial. We realized that on rare occasions, errors are not properly detected in the tutorial (less than 10 premises were removed).

We performed two experiments to explore the capability of our method to generate automated hints. In each experiment, we isolated the data into training and test sets, where the training set was used to generate the Markov Decision Process (MDP) as described in Chapter 3, and the test set was used to explore hint availability. The process for comparing the test set to the MDP consists of several steps. Because of the structure of the tutorial, we first removed all error states from the MDP and from student attempts before comparison, since the tutorial provides error messages and deletes the corresponding error from the student proof. Then, each attempt in the test set is mapped onto a sequence of states. For each test state, there are two requirements for a hint to be available: 1) there must be a "matching" state in the MDP, and 2) the "matching" state must have a successor state in the MDP (i.e. it cannot be a dead end). The closer the match between a test state and the corresponding MDP state, the more context-specific the hint based on that match will be.

To maximize the probability that our generated hints are in line with a student's current strategy, we seek to give hints based on states very similar to the current state. We considered four matching functions: 1) ordered (exact), 2) unordered, 3) ordered minus the latest premise, and 4) unordered minus the latest premise. An ordered, or exact, state match means that another student has taken the same sequence of steps in solving the proof. An unordered state match means that there is a state with exactly the same premises, but they were not necessarily reached in the same order. An "ordered-1" match looks for an exact match between the student's previous state and an MDP state. An "unordered-1" match looks for an unordered match between the student's previous state and an MDP state. Once a match is made, we generate a hint using the optimal successor state from the matching state. The more specific the match, the more contextualized the hint. Hints generated using unordered matches will reveal steps taken by other students in the same problem state, but who might be using a different approach to problem solving, so these hints may differ from hints based on ordered matches.

To determine hint availability, we calculated two numbers for each match type. The first is "move matches": the percentage of test states, or "moves", including duplicates, with matches in the MDP. The second is the "unique matches": the percentage of unique test states that have matches in the MDP. These move matches give us a measure of the probability that a hint is available for each move. Unique matches reflects the percent overlap in test and training sets, and could indicate if one class is particularly different from the training set.

## 5.2 Experiments

We performed two experiments to test the hypothesis that the MDP method can be used to provide hints on at least 50% of the steps students took on solving this problem in our historical data sets using just one semester of student data. The first experiment compares several semesters of data by identifying the number of overlapping states created which shows how often a hint would be available. In the second experiment we explore how much data is needed before hints can be reliably provided by simulating how continuous updates of our MDP would affect hint availability.

## 5.2.1 Comparing classes

In this experiment, we explored the ability of our system to provide hints using one, two, three, or four semesters of data to build MDPs. Similar to a cross-validation study, each semester is used as a test set while all the remaining semesters are used as training sets for MDPs. This experiment provides us insight into the number of semesters of data we might need to provide hints a reasonable percentage of the time while students are solving proofs. Table 5.1 presents the data for each semester. Semester f5 was unusual: there were a small number of states, but a large number of moves, suggesting that students solved this proof in very similar ways.

Semester	# Attempts	MDP states	# Moves
f3	172	206	711
f4	154	210	622
f5	123	94	500
f6	74	133	304

Table 5.1. Semester data, including attempts, moves, and states in the MDP for each semester

We hypothesized that we could provide hints a majority of the time (e.g. at least 50% of the time) using just one semester as our MDP training data. Table 5.2 shows the percent ordered matches between each semester and the remaining combinations of training sets. We were very encouraged by these data, suggesting that our system would provide highly contextualized hints over sixty-six percent of the time, in the worst case, after just one semester of training. In all cases, adding more data increased the probability of providing hints, though we do see diminishing returns when comparing the marginal increase between 1-2 (6.8%) and 2-3 (2.8%) semesters of data.

Table 5.2. Avg % move matches across semesters using the ordered test sets and MDPs

Test set	1-sem. MDPs	2-sem. MDPs	3-sem. MDPs
f3	68.73%	75.67%	78.62%
f4	69.77%	77.71%	81.03%
f5	86.33%	90.80%	92.00%
f6	66.34%	74.12%	77.63%
Average	72.79%	79.57%	82.32%

Table 5.3. Avg % move matches across semesters using the <u>unordered</u> test sets and MDPs

Test set	1-sem. MDPs	2-sem. MDPs	3-sem. MDPs
f3	76.62%	82.16%	84.37%
f4	75.35%	81.99%	84.41%
f5	91.93%	94.40%	95.40%
f6	74.56%	82.35%	84.87%
Average	79.62%	85.22%	87.26%

Table 5.4. Avg % move matches across semesters using the ordered-1 test sets and MDPs

Test set	1-sem. MDPs	2-sem. MDPs	3-sem. MDPs
f3	76.92%	85.14%	89.00%
f4	76.26%	85.69%	90.35%
f5	90.78%	96.19%	97.80%
f6	75.55%	84.32%	89.14%
Average	79.88%	87.84%	91.57%

Test set	1-sem. MDPs	2-sem. MDPs	3-sem. MDPs
f3	82.63%	89.19%	91.99%
f4	81.73%	90.14%	93.41%
f5	94.60%	97.00%	98.00%
f6	81.03%	89.69%	92.43%
Average	85.00%	91.50%	93.96%

Table 5.5. Avg % move matches across semesters using the un<u>ordered-1</u> test sets and MDPs

Our experiments using the remaining matching techniques (unordered, ordered-1 and unordered-1) showed consistent increases going from 1-semester MDPs up to 2semester MDPs as seen in Table 5.3, 5.4, and 5.5. However, the increases between 2- and 3-semester MDPs are decreasing, suggesting consistent diminishing returns for adding more data to the MDPs. Table 5.6 lists the average percent matches for each of our experiments using the four matching functions. This table gives an indication of the tradeoffs between using multiple semesters of data versus multiple techniques for matching. Here, we see that, on average, for 72% of moves, we can provide highly contextualized (ordered) hints using just one semester of data. With two semesters of data, we can provide these hints almost 80% of the time, but this only increases to 82% for three semesters of data. If we wished to provide hints after collecting just one semester of data, we could provide less contextualized hints for those who don't have ordered matches in the MDP. There is a nearly identical increase in the match rate, to almost 80%, by providing hints using either unordered or ordered-1 searches. We can provide hints an additional five percent of the time if we add the unordered-1 match function.

1-sem. MDPs	2-sem. MDPs	3-sem. MDPs
72.79%	79.57%	82.32%
79.62%	85.22%	87.26%
79.88%	87.84%	91.57%
85.00%	91.50%	93.96%
	72.79% 79.62% 79.88%	72.79%         79.57%           79.62%         85.22%           79.88%         87.84%

 Table 5.6. Comparison of % move matches across multiple semesters and matching techniques

Table 5.7. Comparison of % move matches, excluding f5 from all sets

Test set	1-sem. MDPs	2-sem. MDPs
Ordered	70.97%	78.05%
Unordered	78.69%	83.59%
Ord-1	79.02%	87.99%
Unord-1	85.77%	91.86%

When analyzing these data, we observed a skew in all statistics because of the unusual distribution of states and moves in f5. We therefore repeated all experiments excluding f5, and the results are given in Table 5.7. The differences caused by skew in f5 had a smaller effect moving from top left to bottom right, suggesting that more data or less sensitive matching can mitigate the effect of unusual training data.

Table 5.8 shows the marginal increase, with ordered as a baseline, of each matching technique for each MDP size, to illustrate the tradeoffs between additional data and matching technique. When considering matching functions, the easiest technical change is from ordered to ordered-1, where one premise is removed from the test state before comparison with the MDP states. In all cases, the probability of providing these hints is higher than that of providing hints based on unordered matches. This is probably because there is some inherent partial ordering in proofs, so only limited benefit is seen from reordering premises. When an ordered hint cannot be matched, it is perhaps more likely that the student has just performed a step that no one else has done before, rather than generating a new ordering of steps, so the benefit of ordered-1 can exceed that of

unordered. Providing the unordered search requires us to maintain 2 separate MDPs to make the search more efficient, so there are both time and space tradeoffs to using unordered matching. However, adding unordered-1 after adding unordered provides a very large difference in our capability to provide hints, with little investment in time. As part of this study we also compared the unique states across semesters, as shown in Table 5.9. This gives us a measure of the percent overlap between MDPs. Using 3 semesters of data with ordered matching, or using 1 semester of data with unordered-1 matching, both give us over 50% matching of states across MDPs. When compared with the much higher move matches, this suggests that although a new semester may bring many more different solution steps, the ones actually used for complete solutions already exist and are those most often used by students.

Technique 1-sem. ordered 2-sem. ordered 3-sem. ordered 5.65% Unordered 6.83% 4.94% **Ordered-1** 7.09% 8.27% 9.25% **Unordered-1** 12.21% 11.93% 11.64%

Table 5.8. Marginal increases when comparing matching techniques to ordered

Test set	1-sem. MDPs	2-sem. MDPs	3-sem. MDPs
Ordered	34.55%	45.84%	51.93%
Unordered	43.62%	55.23%	59.90%
Ordered-1	48.25%	63.07%	71.39%
<b>Unordered-1</b>	57.28%	71.98%	77.87%

Table 5.9. Unique state % matches across semesters and techniques

## 5.2.2 Exploring the "cold start" problem

One critique of using data to generate hints has been the expected time needed for the method to be applied to a new problem, or in other words, the "cold start" issue. Our hypothesis was that a relatively low number of attempts would be needed to build an MDP that could provide hints to a majority of students. One method for building our hint MDP would be to incrementally add MDP states as students solve proofs. This experiment explores how quickly such an MDP is able to provide hints to new students, or in other words, how long it takes to solve the cold start problem. For one trial, the method is given in Table 5.10.

Table 5.10: Method for one trial of the cold-start simulation.

1.	Let Test = {all 523 student attempts}
2.	Randomly choose and remove the next attempt a from the Test set.
3.	Add a's states and recalculate the MDP.
4.	Randomly choose and remove the next attempt b from the Test set.
5.	Compute the number of matches between b and MDP.
6.	If Test is non-empty, then let a:=b and go to step 3. Otherwise, stop.

For this experiment, we used the ordered and unordered matching functions, and plotted the resulting average matches over 100,000 trials, as plotted in Figure 5.1. These graphs show a very quick rise in ability to provide hints to students, that can be fit using power functions, whether using ordered or unordered MDP states and matching. Clearly, the availability to give hints ramps up very quickly. Table 5.11 lists the number of attempts needed in the MDP versus target hint percentages. For the unordered matching function, the 50% threshold is reached at just 8 student attempts and the 75% threshold at 49 attempts. For ordered matching, 50% occurs on attempt 11 and 75% on attempt 88. These data are encouraging, suggesting that instructors using our MDP hint generator could seed the data to jump-start new problems. Based on these results, we hypothesized that, by allowing the instructor to enter as few as 8 to 11 example solutions

to a problem, the method might already be capable of automatically generating hints for 50% of student moves. This was investigated in Chapter 9.

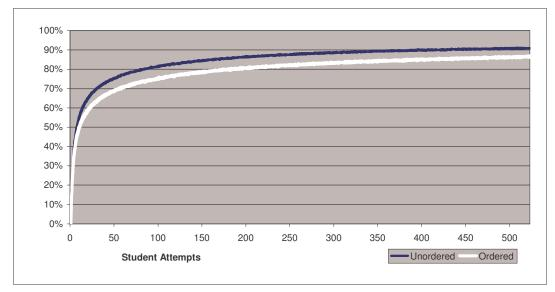


Figure 5.1. Percent hints available as attempts are added to the MDP, over 100,000 trials

Table 5.11. Number of attempts needed to achieve threshold % hints levels

	50%	55%	60%	65%	70%	75%	80%	85%	90%
Un-Ordered	8	11	14	20	30	46	80	154	360
Ordered	11	15	22	33	55	85	162	362	?

### 5.3 Summary

In this chapter, we have proposed and explored the feasibility of an approach to creating Markov decision processes from student work to automatically generate hints. We show that the method is able to give hints for an average of over 72% of student moves using just one semester of student data. Further our experiments clearly show the method quickly ramps up, but after several semesters of data are used more data offers a limited increase in the percentage of moves covered, indicating valuable tradeoffs

between hint specificity and the amount of data used to create an MDP. This approach differs from prior work in authoring tutoring systems by mining actual student data, rather than relying on teachers to add examples the system can learn from. In addition, the generated hints are not created by hand as in example-based tutors, but created based on past student work. Our novel MDP-based approach enables us to automatically provide highly contextual hints, and also allow our knowledge model to learn from new student data. We note that on cold start for a new problem that has no student data, the system will still act as a problem-solving environment, but after even one semester of data is collected, a significant amount of hints can be generated.

#### CHAPTER 6: THE HINT FACTORY – PILOT STUDY

After developing and validating our methods, the next step was to implement the MDPs into an actual tutor. In this chapter we describe a pilot study to investigate how students use hints, and show that hints help students solve more problems than past classes using the tutor without hints.

6.1 Background

The Hint Factory consists of the MDP generator and the hint provider. The MDP generator is an offline process, but the hint provider must be integrated with the CAI. In this experiment we modify the deductive logic Deep Thought tutor to provide hints while students work problems. The modifications are minimal, including creating a hint generator template, tracking the student actions into a state, passing them to the hint provider, and adding a hint button. All of these modifications need only be done once for a particular CAI.

6.1.1 The MDP Generator

The MDP Generator uses historical student data to generate a Markov Decision Process (MDP) that represents a student model, containing all previously seen problem states and student actions. This approach was outlined previously in Chapter 3. Our method takes the current premises and the conclusion as the state, and the student's input as the action. Therefore, each proof attempt can be seen as a graph with a sequence of states (each describing the solution up to the current point), connected by actions. Specifically, a state is represented by the list of premises generated in the student attempt, and actions are the axioms (rules) used at each step.

#### 6.1.2 Deep Thought

Deep Thought is a custom CAI tool that allows students to practice solving logic proofs (Croy 1999). As shown in Figure 3.1, Deep Thought's graphical interface allows the students to visually connect premises and apply logic rules. Our new hint button appears, as shown at the lower right in Figure 1, when a student loads a problem that has available hints. The button is bright yellow to make it more visible. When a new problem with hints is selected, the hint provider loads the entire hint file into memory.

6.1.3 The Hint Provider

When the hint button is pressed, the hint provider searches for the current state in the MDP and checks that a successor state exists. If it does, the successor state with the highest value is used to generate a hint sequence. When attaching the hint provider to an existing CAI, we work with instructors to determine the wording and order of hints. However, these variables are easily changed, and experiments can verify the appropriateness and effectiveness of the generated hints.

We worked jointly with two logic instructors to construct an appropriate sequence of hints to generate from successor states. Our choices were based on one-on-one tutoring strategies, research on hint strategies, and consistency with existing tutors. In one-on-one tutoring, both instructors prefer hints that help students set intermediate goals, as has been shown to be effective in (McKendree 1990). Existing tutors use several additional types of hints, including pointing hints and bottom-out hints. Pointing hints help focus user attention, while bottom-out hints essentially tell students the answer (VanLehn 2006). In this experiment, a hint sequence refers to hints that are all derived based on the same current state. Our logic proofs hint sequence consists of four types of hints: 1) indicate a goal expression to derive, 2) indicate the rule to apply next, 3) indicate the premises where the rule can be used, and 4) a bottom-out hint combining 1-3. For the problem state seen in Chapter 3, Figure 3.1, the hint sequence seen in Table 3.1 would be generated. For each state, four distinct hints are generated. If a student requests a hint, then makes an error, and requests a hint again, the next hint generated is the next one in the current sequence. Once a student performs a correct step, the hint sequence is reset. Whenever the hint button is pressed the hint provider records the time, the hint sequence number and text, and the total number of hints requested so far in the problem.

#### 6.2 Experiment

The main goal of this experiment was to test the capability of the Hint Factory to generate hints for actual students. Our secondary goal was exploratory, to determine how students used the provided hints, to inform our future work. Once the Hint Factory was added to Deep Thought, we generated MDPs and hint files for several Deep Thought problems. Since the current semester was already underway, we chose four level 3 problems from Deep Thought, 3.2, 3.5, 3.6, and 3.8. In case of unexpected errors, we enabled the instructor to quickly disable hints in Deep Thought. Fortunately, the software worked well and this was not necessary. Table 6.1 shows the problems used and the minimum number of rules needed to solve them (as determined by logic instructors).

MDPs were generated using data extracted from Deep Thought solutions from two 2007 Deductive Logic courses (PHIL 2105) taught in the philosophy department: spring (30 students) and summer (20 students). The data were cleaned by removing all incomplete proofs and log files with missing data. Table 6.2 shows the number of student attempts used to create the MDPs for each problem, the average length of the attempt with minimum and maximum lengths. Based on these and the expert data in Table 6.1, the problems can be listed in order of difficulty from 3.6, 3.8, 3.2, 3.5.

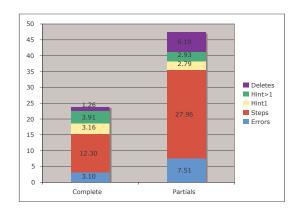
Table 6.1: Deep Thought problems where hints were added (> is implies)

Prob.	Problem Description	Expert length	Rules used; features
3.6	-(T&L), -T>-N, -(EVT)/-N	3 steps	DEM,SIMP, MT
3.8	Y=P, -Y>-C, -P=-C /Y>C	6 steps	EQUIV(2), SIMP(2), TRANS, HS
3.2	(A>-B)vC, -C, DvB/-D>-A	6 steps	DS, TRANS, DN, DN, IMPL, HS
3.5	K>M, Z>R, -(K>R)/M&-Z	8 steps	IMPL, DEM, DN, SIMP, SIMP, MP, MT, CONJ

Table 6.2: Characteristics of spring and summer 2007 data used to create MDPs. Attempts include only completed proofs. Length includes correct and incorrect steps.

Problem	3.6	3.8	3.2	3.5
# Complete Proofs	26	25	16	22
Average Length	8.0	11.9	11.3	18.8
Std Dev Length	5.9	3.1	4.0	12.4
Avg. Correct Steps	5.5	11.2	9.0	16.7
Average Errors	1.1	1.1	0.9	3.1
Time	3:23	6:14	4:25	9:58

Forty students in the spring 2008 course were assigned to work these four problems (as many times as desired). We hypothesized that, with hints, a higher percentage of students would complete the given proofs. This can be measured in two ways: by class and by attempts. Class participation and completion rates for the experimental class were much higher than the source class. For 2008, the attempt and completion rates were 88 and 83%, respectively, out of 40 students. For 2007, these rates were at most 48%, out of 50 students. This may be due to a novelty effect, since the 2008 class was asked to test hints.



## 6.3 Results and Discussion

Figure 6.1: Comparison of behavior between complete and partial solutions

Figure 6.2 shows the percent of solution attempts that are complete for the source (2007) and hints (2008) groups. For all problems but 3.5, there was a slightly higher percent complete with hints available. Problem 3.5 showed much higher completion rates for the hints group. Figure 6.1 shows a comparison in behavior during complete and partial solutions. Partial problems were longer by both time and the number of actions. Complete solutions have fewer errors and deletions and more hint usage. These results suggest that some scaffolding may help identify unhelpful behaviors and be used to train students to more effectively learn and use help (Aleven et al, 2004).

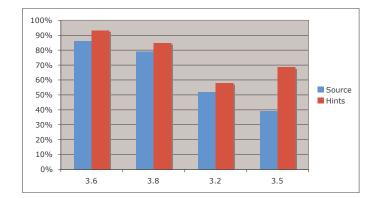


Figure 6.2: Percent attempt completion between the source and hints groups

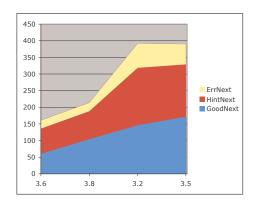


Figure 6.3 Number of steps after a hint that are correct (good) steps, hints, or errors

Figure 6.3 shows the number of hints for each problem, broken down by color into the distribution of hint sequence length. We hypothesized that, as learning occurs, the usage of shorter hint sequences should increase. We do not have reliable data on the sequence of problems that students performed, so we have ordered problems by difficulty. We see here that students did use more hints as we move from less to more difficult problems, and the number and proportion of hint sequences of length 1 seems to go up from 3.6 to 3.8 and from 3.2 to 3.5. Another way to measure the effectiveness of hints is to examine behavior just after receipt of a hint. We therefore investigated the

number of errors, correct or good steps, and hint requests immediately following a hint, as shown in Figure 6.3. The proportion of good steps just after a hint goes consistently up, while there is a jump in the number hints and errors requested between problems 3.8 and 3.2. When we examine the difference between 3.2 and 3.5, we see more good steps, and slightly more hints and fewer errors just after a hint. Along with its higher completion rate, this suggests that the hints may be more effective for 3.5.

Table 6.3 shows the hint usage and availability for all 2008 completed and partial attempts. "Moves" is the total number of non-error student actions in the interface. In our prior feasibility study, we built a model to predict the probability that we could provide a hint based on the size of the MDP. In that study, we predicted that proof MDPs built using 16-26 attempts on problem 3.5 have a probability of providing hints 56-62% of the time (Chapter 5). In our current experiment, if a student had pressed the hint button after every move taken, a hint would have been available about 48% of the time. This is lower than our prediction. This difference in the prediction ay be due to student differences in the classes or that the existence of the hint button may have changed student behavior.

Problem	3.2	3.5	3.6	3.8	Total
Attempts	69	57	44	46	216
Moves	999	885	449	552	2885
Moves w/ Avail. Hints	442	405	230	269	1346
% Moves w/ Avail. Hints	44.2%	45.8%	51.2%	48.7%	47.9%
Hint1 Requests	236	232	70	154	692
Hint1 Delivered	213	212	66	142	633
% Hint1s Delivered	90.3%	91.4%	94.3%	92.2%	91.5%

Table 6.3: Hint usage and availability by problem, including all solution attempts in Spring 2008

We were encouraged by the comparison of this rate with the hint availability when students requested hints. In Table 6.3, Hint1 Requests counts the number of times a first hint was requested (since hints beyond the first in a sequence are all available if the first one is). Hint1 Delivered shows the number of times a first hint was provided. "% Hint1s Delivered" shows that, over 91% of the times a hint was requested, a hint was available. This percentage quite exceeded our expectations. This suggests that hints are needed precisely where we have data in our MDPs from previous semesters. It is possible that the new paths that were created where hints were not available represent exploratory strategies where students have already determined the apporoach that they are going to take, and therefore they may have high confidence in these steps and need no help.

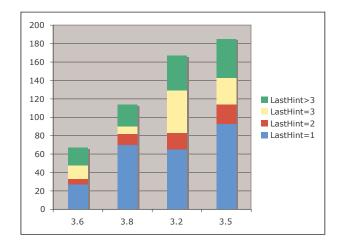


Figure 6.4: Distribution of hint sequences by sequence length.

#### 6.4 Summary

Our tutor can already classify many errors students make, but adding the MDP to this tutor enables it to provide hints. This MDP can constantly learn from new student

data. This chapter represents the implementation and a pilot study for our hint generation method in an actual classroom setting. We achieved our main goals, which were to verify that the software would work in a class setting, students would request hints, and hints would be available when requested.

# CHAPTER 7: EXPERIMENTAL EVALUATION OF AUTOMATIC HINT GENERATION

## 7.1 Background

Our spring 2008 pilot study, discussed in Chapter 6, demonstrated that we could successfully use the Hint Factory with the Deep Thought Tutor to automatically deliver context specific hints to students solving four logic proofs. In spring 2009, we added hints to 4 more problems, for 8 total, and examined their use in three deductive logic classes, some with and some without hints. Below are the hypotheses that we tested.

Hypothesis 1: Hints will improve students' ability to solve the proof problems.

Hypothesis 2: System generated hints will help in overall learning of the material. We tested Hypothesis 1 by examining the completion rate of each of the three levels of problems, as well as success on two "no hint" problems given at the end of the third level. We tested Hypothesis 2 by measuring differences between each student's performance on pre and post tests.

#### 7.2 Experiment

We created MDPs using value iteration with the goal state assigned a value of 100, errors a value of -10, and transitions -1, to generate hints for 4 new DT level one problems: 1-1, 1-2, 1-4, and 1-5. We created a "DT-hints" version of DT with hints for these and problems 3-2, 3-5, 3-6, and 3-8, and a "DT-nohints" version without.

We refer to the 3 Spring 2009 classes in this study Online-Hint, Hint, and Non-Hint. The number of students in each class can be seen in Table 7.2. The Online-Hint and Hint classes received unlimited hints on the hint problems and the Non-Hint class received no hints. Online-Hint was an asynchronous online course while Hint and Non-Hint were traditional courses that met on campus. All classes were assigned the problems shown in Table 7.1 (explanation of the symbol notation for these problems is available in Appendix B). In addition to the hint problems there were six additional problems without hints for any classes. Of the six problems without hints, we were especially interested in problems 3-9 and 3-10 since these would represent the last problems the students would have to work, and therefore would provide data to compare learning gains between hints and no-hints classes. Students completed the problems, in order, over the course of the semester. Students accessed the Deep Thought tutor via the learning management system used to administer the course. All three classes used the same system and had the same problems.

Problem	Givens	Conclusion	Hints
1-1	A>(B&C), AvD, ~D&E	В	Yes
1-2	(FvG)>H, IvF, ~I&J	Н	Yes
1-3	(~KvL)>(M&N),K>O,~O	Ν	No
1-4	(~T&S)>~R, ~T, (~QvP)>S, Q>T	~RvN	Yes
1-5	Z>(~Y>X), Z&~W, Wv(T>S), ~YvT	XvS	Yes
1-6	B>(A>J),D&~(A>~C),Bv(A>~C),J>~C	A>~C	No
2-1	(F&I)>M, ~M&(~V>R), (J>K)v(F&I), K>~V	J>R	No
3-1	V>D, ~~~D	~(VvD)	No
3-2	(A>~B)vC, ~C,DvB	~D>~A	Yes
3-5	K>M, Z>R, ~(K>R)	M&~Z	Yes
3-6	~(T&L), ~T>~N, ~(EvT)	~N	Yes
3-8	Y=P, ~Y>~C, ~P=~C	Y>C	Yes
3-9	SvB, B>D, S>G	DvG	No
3-10	J>H, ~W>(~H&~F), J	W	No

Table 7.1. Descriptions for DT problems assigned to the Spring 2009 classes (see Appendix B for symbol descriptions)

#### 7.3 Results and Discussion

After the semester was completed, we analyzed data from the Deep Thought log files. Table 7.2 shows a summary of the number of students in each class, the number of students who completed at least one problem in each of the three DT levels, the number of students who completed the post test, and the number of students who completed the class. All the students who completed the course attempted level 1 problems, but the Non-Hint class had many more students who did not attempt any level 3 problems or who did not take the post test. This result suggests that having hints keep struggling students engaged enough with the tutor to attempt the level 3 problems.

 Table 7.2. Profile of number of students in each deductive logic class with level attempts, and course and posttest completion

Class	Hints	Enrolled	Tried Level 1	Tried Level 2	Tried Level 3	Completed Post test	Completed Course
Online Hint	Hints	46	38	32	35	37	38
Hint	Hints	37	28	22	25	28	28
Non-Hint	No hints	37	28	16	18	21	28

Next, we tested Hypothesis 1, by measuring the average number of completed problems for each of the three DT levels, L1-L3, for the hint group (Online Hint and Hint) and the non-hint group (Non-Hint). Table 7.3 shows the average and standard deviation of the number of problems completed by students in each class, in each DT level and also for the separate problems 3-9 and 2-10 which did not have hints for any students. We used two-tailed t-tests to compare the results of the Hint (Online Hint and Hint) group with the Non-Hint group. There were no significant difference in level 2 performance, but level 2 only included one problem assigned. The Hint group performed significantly better, t(N=44) = 2.85, p = 0.007, on L3. This is expected since L3 includes 4 problems with hints, that students are more likely to be able to complete. The Hint group also performed better on the last two questions of level 3, which had no hints, t(N=92) = 1.9, p = 0.06.

Table 7.3. Average Number & Standard Deviation of Completed Problems for DT LevelsL1-L3 and Problems 3-9 & 3-10 for each Spring 2009 class

Class	Ν	L1 Avg.	L1 SD	L2 Avg.	L2 SD	L3 Avg.	L3 SD	3-9 & 3-10 Avg.	3-9 & 3-10 SD
Online Hint	38	4.13	1.80	1.16	1.51	4.13	2.90	1.05	0.98
Hint	28	4.46	1.50	0.89	1.10	5.30	2.81	1.21	0.96
Non-Hint	28	3.54	2.13	1.04	1.73	2.96	3.35	0.71	0.9

Since the online class may have other factors influencing behavior, we performed a comparison between both on-campus courses. Again, there were no significant differences in level 2 performance. The hint group performed significantly better on L3 overall, t (N=54) = 2.80, p = .007, and on the last two L3 problems, t (N=54) = 2.01, p = .049.

We then looked at the likelihood that a student would complete a level 3 problem. Table 7.4 shows the number of students who attempted and did not attempt level 3 for the hint and non-hint groups. This data only consisted of the traditional classes (online class was removed, although adding the online class only increases the likelihood). Based on this information the 89.28% of the hint group attempted level three while only 64.28% of the non-hint group attempted level three. Additionally, holding all other values constant the likelihood of the hint group attempting level 3 is 4.6 times the likelihood of the nonhint group. Regressing level three attempts and no attempts as a binary value onto hintgroup in a binary logistic regression showed hint-group to be a significant predictor, X-square(1) = 5.12, p=.024. This means that students who have hints in level 1 are more likely to attempt level 3.

Group	Number of Students who Attempt	Number of Students who do not attempt	Percentage that Attempted
Hint	25	3	89.28
Non-Hint	18	10	64.28

Table 7.4. Overview of Student attempts on Level 3 (traditional classes only)

We hypothesized (H2) that students with hints would have higher pre- to post-test learning gains. The post test consisted of material from the entire course, including problems in logic. There were five logic proof problems in the post test were screenshots from the Deep Thought tutor where the student needed to fill in the next step. Unfortunately, we were not able to show a significant increase in the post-test results of the hint group vs. non-hint group. We believe one reason for lack of increase was the high attrition rate in the non-hint group. Because of the attrition, these students in the non-hint group did not that complete the post-test and we believe they would have scored lower since these students were also the students who did not attempt level three. The pre and post tests also contained material for the entire course and not just logic proof problems. We had hoped to look at just the post test data for just the proof section, but due to the data collection from the learning management system it was not possible.

Several limitations of our study may have affected our results. The syllabus was the same for all three classes, so the intended teaching objectives and assignments were all identical. However, there can be significant differences between professors, between different classes, and between online and traditional on-campus classes. The pre- and post-tests were not specific enough to help us understand the effects of hints, since they included questions from the entire course. To improve the design of the experiment we are performing a crossover of the hint and non-hint groups using the same professors, but switching which professors are using hints in their classes. This will mitigate the differences between professors. Additionally, we will also isolate the proof questions on the pre and post tests to more fully analyze the effect of hints on proofs as well as the entire class.

## 7.4 Summary

Our main hypothesis in this study was to show that adding hints to Deep Thought would increase logic proof learning outcomes. Although our tests did not show significant differences in pre- to post-test learning gains in the course overall, our results showed that students who received hints on Deep Thought level 1 (L1) were more likely to attempt problems in level 3. This result is important because students who are able to solve the proofs in level 3 are more likely to complete the course and understand the overall material presented in the logic course. We believe this is because the hints during level 1 allowed students who might otherwise give up to continue through the tutor problems. The post-test results did not show any significant results across the hints and no-hints groups, but 25% of the non-hint group did not complete the post-test. Of these 25% who completed the course but did not complete the post-test, only one student attempted level 3 problems. We believe this result shows that only the higher level students in the non-hint group were able to complete the DT problems successfully since

most of the students who had difficulty in DT did not reach level 3 and did not take the post test.

#### CHAPTER 8: UNSUPERVISED MDP VALUE SELECTION FOR HINTS

#### 8.1 Background

In Chapters 6 and 7, we have shown that we can successfully generate contextspecific hints for a logic tutor using a Markov decision process (MDP) built from historical student data. The core element of this work that makes automated hint generation possible is the assignment of relative values or "rewards" to each step in a problem solution, since this allows the tutor to identify the action that will lead to the next state with the highest value. Therefore, the value of the state could also be called the expected utility of the state. While a straightforward implementation of value iteration on a MDP has been successful in generating valid hints, there have been instances where the hint was not directly helpful in solving the problem. Therefore, alternate rewards may be needed to avoid "non-helpful" states, or allow for hints tailored to specific student needs or readiness to learn.

As in a recommender system that makes purchase suggestion based on frequent behaviors, we believe that hints generated based on the frequency of a particular step represent those that the majority of students would understand and be able to apply. Vygotsky's theory of the zone of proximal development states that students are able to learn new things that are closest to what they already know (Vygotsky 1987). Presumably, frequent actions could be those that more students feel fluent using. Therefore, paths based on typical student behavior may be more helpful than optimal or expert solutions, which may be above a student's current ability to understand.

Based on this idea, and the observation that our MDP method sometimes generates a hint that a typical student would not do, or one that is technically correct but was not necessary to the problem solution, we hypothesized that we may be able to generate hints based on "usefulness" and frequency for a particular step in a student's attempt. As explained in Chapter 3, when we construct our MDP, we connect all correct student attempts to a synthetic goal state, assign this state a high value and errors negative values, and rely on value iteration to assign high values to states that are close to the goal, and lower values to those further away. Using this approach results in high values for expert-like solutions, which are short and have few errors. However, in a few instances our tutor gives hints that suggest a less popular path with additional, unnecessary steps. Close inspection of the MDP showed that the states derived from a single, error-free student's solution could get higher values than a more popular route, but that had a significant number of errors. A metric that more heavily emphasizes frequency can mitigate this issue.

The overall goal of our work is to derive domain-independent ways to add intelligence to tutors. However, our typical MDP approach requires that we can label all data as correct or incorrect. In the logic proofs domain, this is simple but in other domains, especially ill-defined domains, hand grading of all student solutions might be required. For example, it is often difficult to determine if a computer program is complete and correct, but it is possible to extract features that many attempts contain, such as variables or loop structures. It seems reasonable to propose that the more student attempts that contain a particular feature, the more likely it is that this feature is a necessary part of a correct program. To lay the foundation for hint generation in such illdefined domains, we performed an experiment to verify that we could use an unsupervised utility metric to label and value states in an MDP for logic. We hypothesized that this metric would result in similar hints in the logic domain to those we derive using our MDP method.

In our logic proof data, a subset of statements that students use in problem solutions could be considered necessary for problem completion, and therefore all correct attempts will contain these necessary statements. Therefore, it makes sense that a frequency metric that determines how often a statement is used across a student data set might point to necessary steps.

Research on ill-defined domains such as medical diagnosis, computer programming and legal reasoning has shown that it is difficult to generate feedback in environments where there are many possible ways to solve a problem (Lynch et al 2006). For example, in the domain of computer programming, it can be difficult to determine if a program is complete and correct, but it is possible to extract features that many attempts contain such as variables or loop structures. We could suppose that the more student attempts that contain a particular feature, the more likely this feature is a necessary part of the completed program.

Sequential Pattern Matching (SPM) is a data-mining method used in ill-defined domains to extract frequent actions into plans. SPM has been used in a tutor to teach astronauts to use a robotic arm, where the tutor suggested a plan based on their current location in the problem (Nkambou et al 2008). Like our approach, this method only uses good solutions and takes into account how often different actions occur, but is specific to the robotic arm control domain.

# 8.2 Method

The utility method that we present here shows a capable method for determining the "goodness" of a state by taking into account the state features contained in the state. In our original MDP method, all paths which solved the problem were directed to a goal state which was given a high reward value. The use of a single goal state works well unless we do not know if the student solved the problem in the attempt. So unlike our original method where the goal state was known, the utility method has no known goal states so all terminal, non-error states are treated as a possible goal.

We derive our utility metric using techniques related to Latent Semantic Indexing (LSI), which are used to search large databases of text documents (Landauer et al 1998). In LSI, terms refer to words, while for logic proofs, we define a term, or feature, as the statement a student derives in a single problem-solving step. Therefore, each attempt is composed of a sequence of statements. As in LSI, we use a term-document matrix, as shown in Table 8.2, to show the occurrence of each statement or term in each student attempt, marking a 1 for terms that occur and 0 that do not occur. We then compute the frequency by summing the columns. We set a percentage frequency threshold such that all state features above the threshold had a good potential of being a part of the solution. Setting this threshold can be done automatically or with the help of a domain expert.

Once a list of frequent statements is determined, we calculate initial utility values for all terminal states (leaves) in the MDP. This replaces our original approach of creating a goal state with a single positive value. Valid terminal states are therefore candidate goal states. The utility value of a terminal state is the sum of the value for each step (or feature) in the student attempt. The value of each step is positive if it was frequent and negative otherwise. Error states receive a high negative start value, and all other states start at zero. After the initial values are set, value iteration is applied until the state values stabilize resulting in a value for every state.

# 8.3 Experiment

We applied the utility method to our NCSU-Proof1 problem and dataset as described in section 4.2. We compared the results of both our traditional and utility methods to assign values to terminal states for this problem, paying special attention to states that had different best values. For these states, we hypothesized that the hints resulting from the utility method would be at least as good as those using the traditional method.

State	State Description	Error	Action	Result State
1	$a \rightarrow b, c \rightarrow d, -(\sim(a \rightarrow d)$		IM	2
2	$a \rightarrow b, c \rightarrow d, -(\sim(a \rightarrow d), -\sim a \lor d)$	Yes		1
1	$a \rightarrow b, c \rightarrow d, -(\sim(a \rightarrow d)$		IM	3
3	$a \rightarrow b, c \rightarrow d, -(\sim(a \rightarrow d), a \wedge -\sim d)$		S	4
4	$a \rightarrow b, c \rightarrow d, -(\sim(a \rightarrow d), a \wedge -\sim d, a$		MP	5
5	$a \rightarrow b, c \rightarrow d, -(\sim(a \rightarrow d), a \wedge -\sim d, a, b$	Yes		4
4	$a \rightarrow b, c \rightarrow d, -(\sim(a \rightarrow d), a \wedge -\sim d, a$		MP	6
6	$a \rightarrow b, c \rightarrow d, -(\sim(a \rightarrow d), a \wedge -\sim d, a, b$		S	7
7	$a \rightarrow b, c \rightarrow d, -(\sim(a \rightarrow d), a \wedge -\sim d, a, b, -\sim d$		MT	8
8	$a \rightarrow b, c \rightarrow d, -(\sim(a \rightarrow d), a \wedge -\sim d, a, b, -\sim d, -\sim c$		CJ	9
9	$a \rightarrow b, c \rightarrow d, \text{-}(\text{-}(a \rightarrow d), a \wedge d, a, b, d, c, b \wedge c$			

Table 8.1. Sample states derived from example student attempt in Figure 4.1

#### 8.3.1 Data

An MDP was created from the NCSU-Proof 1 data as using the MDP method as described in section 4.2, resulting in 821 unique states. Table 8.1 shows the states created in our MDP for the student attempt shown in Figure 4.1. In the logic domain, a step in the solution is considered to be a new statement added to the previous state. For example, in state 2, the statement ~a v d is the next "step" in the problem, however, since it is an error detected by the software, this statement is deleted and the problem is returned to state 1.

#### 8.3.2 Utility Process

If our data are labeled, we simply connect all valid solutions to a synthetic goal state. However, when goal states are unknown, we need a way to label or measure correct attempts. The utility metric is one way that assumes that frequent features are important in the problem solution.

	Terms								
	$a \rightarrow b^*$	$c \to d^\ast$	$-(\sim(a \rightarrow d)^*$	a ^ -~d	а	b	-~d	-~c	b ^ -~c
Attempt 1	1	1	1	1	1	1	1	1	1
Attempt 2	1	1	1	0	0	1	1	1	1
Attempt 3	1	1	1	1	0	0	1	0	0

 Table 8.2. Sample matrix showing the occurrence of elements in student solution attempts.

From our 523 attempts, we extracted 50 unique statements (including 3 given statements) and calculated their frequencies. A partial sample of the statement frequencies is shown in Table 8.2. Note that only the first three attempts are shown and only the statements appearing in those three attempts. The complete term-document

matrix, given in Appendix E, contains all 50 statements on the x-axis and all 523 attempts on the y-axis. To determine statement frequency, we sum each column.

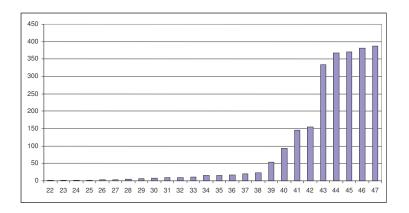


Figure 8.2. Frequency of Statements in Proof 1

To determine a threshold for which steps should be considered "useful," we graphed the frequency of each step (numbered 1 through 47) by their frequency shown in Figure 8.2. Note that the 3 given statements were not included since all attempts had those statements.

Statements 1-22 occurred only once in the data, while statements 43-47 occur in over 370 unique student attempts. Since there is variation in correct solutions, we consider somewhat frequent steps may be useful, so in this case we set a threshold frequency of 8 which is true for statements 29 and higher. We had a logic instructor verify that all the statements at this level could reasonably be expected to occur in student solutions, while those with fewer were not as useful or productive. This threshold value could also be chosen automatically using the frequency profile.

Next we calculate the starting values for states in the MDP. For the possible goal states (terminal, non-error states), the initial value was a sum of the individual scores

given to the component statements or "features." Each statement score was +5 if its frequency was above the threshold and was -1 for those below, and the state value is the sum of its component scores. Error states received a value of -2, and all other states started at zero. Finally, after the initial values were set we applied to the terminal states we ran a value iteration algorithm until the state values stabilized. Note that during value iteration, a -1 transaction cost was associated with each action taken.

#### 8.3.3 Comparing Utility Method to MDP Method

We use an MDP along with its state values to generate hints that provide students with details of the best next state reachable from their current state. To compare the utility method to our traditional MDP method we compared the effects of state values on the choice of the "best" next state. Both methods create the same 821 states, of which 384 were non-error states. From the non-error states, 180 states had more than one action resulting in new state. These 180 states are the ones that we focused on since these are the only states that could lead to different hints between the two methods. Comparing the two methods, they agree on the next best state in 163 states out of 180 (90.56%). For the remaining 17 states where the two methods disagreed, logic instructor experts identified 4 states where the MDP method identified the better choice, 9 states where the utility method identified the better choice, and 4 states that were essentially equivalent. These 17 states can be seen in Table 8.3, with the highlighted cells marking the expert choice.

These results show that the utility method does at least as good a job as the traditional MDP method in determining state values even when it is not known if the student attempt was successful. According to our logic experts, in all cases, the hints that would be delivered with either method would be helpful and appropriate. We believe that

the utility metric provides a strong way to bias hint selection toward statements derived by a majority of students, which may give students hints at a more appropriate level.

State	State Description	# of Possible Actions	MDP next Statement	MDP Value	Utility next Stmt	Utility Value
1	a>b,c>d,-(a>d)	14	-d>-c	49.91	-(-a+d)	10.57
2	a>b,c>d,-(a>d),-(-a+d)	9	b	98.00	(a*-d)	14.00
3	a>b,c>d,-(a>d),-(-a+d),a*-d	8	-(a*-b)	93.00	-(a*-b)	29.00
4	a>b,c>d,-(a>d),-(-a+d),a*-d,b	4	-C	87.72	-d>-c	38.74
7	a>b,c>d,-(a>d),-a+b	6	-d>-c	29.00	-d>-c	18.00
8	a>b,c>d,-(a>d),-a+b,-c+d	2	b+-c	99.00	-(-a+d)	18.02
19	a>b,c>d,-(a>d),-(-d>-a)	2	-(d+-a)	27.13	a*-d	7.67
36	a>b,c>d,-(a>d),-c+d,-(-a+d),a*-d	2	-c	24.33	b	6.04
53	a>b,c>d,-(a>d),-d>-c	5	-(-a+d)	96.00	-b>-a	21.00
82	a>b,c>d,-(a>d),(a*-d),-c	3	b	99.00	-(a*-b)	14.00
91	a>b,c>d,-(a>d),-(-a+d),a*-d,-d>-c	3	(a*-d)>(b*-c)	99.00	b	19.33
119	a>b,c>d,-(a>d),-(-a+d),a*-d,b,-d>-c	3	-c+d	98.00	-c	42.71
156	a>b,c>d,-(a>d),-(-a+d),a*-d,-a+b	2	-d>-c	98.00	b	29.60
228	a>b,c>d,-(a>d),a*-d,-d>-c	2	-c	76.20	b	14.00
333	a>b,c>d,-(a>d),a*-d,-c+d	2	-a+b	99.00	-C	19.00
337	a>b,c>d,-(a>d),-a+b,-(-a+d),a*-d,b	2	-c+d	61.67	-c	20.20
522	a>b,c>d,-(a>d),-(-a+d),a*-d,b,-c+d,-d>-c	2	-C	99.00	-c+d	30.00

Table 8.3. States where the methods disagree (17 total states)

Before we derived the utility metric presented here, we considered modifying MDP values by combining them in a weighted sum with a utility factor after value iteration had been completed. In our first attempt to integrate frequency and usefulness into a single metric, we analyzed all of our attempts to find derived statements that were necessary to complete the proof, by doing a recursive search for reference lines starting from the conclusion back through a student's proof. For each attempt, this "used again" value was set to 1 if a derived statement could be reached backward from the goal, and zero otherwise. We summed the total times a statement was used again, and compared this with the total times a statement occurred in attempts. Table 8.4 shows the comparison of the frequency and used again values for all statements where used again was more than 1. The values have no real correlation, but most items that were used again had high (>7) frequencies, so we decided that frequency was a relatively good indictor of usefulness in the logic proof domain. The "used again" calculation is possible in the logic domain because students must provide a justification for the current statement using rules and references to prior statements. In other domains, this may not be possible but we believe that frequency of occurrence in student solutions indicates that a step is either needed, or is a very common step that will only skew state values in a consistent way.

Statement Number	Statement	Frequency	Used Again
30	(a+c)>(b+d)	8	2
31	-(a*c)+(b*d)	9	2
32	-(d+-a)	9	7
33	(a*-d)>(b*-c)	10	10
34	-(-d>-a)	15	7
35	-b>-a	16	5
36	-(c*-d)	17	6
37	(a*c)>(b*d)	20	4
38	-(a*-b)	23	8
39	(a*-d)	53	44
40	-d>-c	93	71
41	-a+b	145	69
42	-c+d	155	80
43	-(-a+d)	334	300
44	-c	367	344

Table 8.4. Comparison of the frequency and the number of times used again forstatements used in proof 1

# 8.4 Summary

The most important feature of the MDP method is the ability to assign a "value" to the states. This allows the tutor to identify the action that will lead to the next state

with the highest value. In this chapter we have shown that, in our logic proof domain, the utility metric for assigning values to terminal states is better than assigning a single goal value to all goal states.

The main contribution of this chapter is to show how this new utility metric can be used to generate MDP values based on features of student solution attempts. Our results show that the utility metric could be used to achieve equivalent or better hints than our prior single-goal MDP approach. This is significant because the utility metric does not require a known goal state, so it can be applied in domains where the correctness of the student attempts is unknown, or difficult or costly to compute. The method of using term-document matrix to determine utility could also be extended into using more complicated Latent Semantic Indexing techniques which would be a natural fit for tutors using textual answers such as essay response questions. Text based answers are prevalent in legal reasoning and medical diagnosis tutors.

# CHAPTER 9: EXPERT SEEDING OF MDPS

One goal of our data-driven methods is to be effective quickly. One criticism of data-driven techniques is the amount of time it takes to be able to achieve results for a new problem with no data. Although we addressed this issue with the cold start analysis in Chapter 5, in this chapter we provide an additional method to speed up hint giving capabilities. An expert "seeds" the dataset by completing examples to new problems and we use these examples to create initial MDPs. This process is similar to that used by the example-tracing Cognitive Tutor Authoring Tool, where teachers work example problems that are used as a source to extract problem-specific rules that model how students solve problems. We hypothesize that we can provide significant coverage (over 50%) for hints with just a small amount of time devoted to experts solving a problem by working examples.

In addition to the seeding experiment, this analysis examines additional problems in logic domain order to further validate the work done in chapter 5. We show that three additional problems show similar hint coverage to the problem (NCSU Proof 1) previously studied.

# 9.1 Background

Historically, the research and development of intelligent tutors have relied on subject area experts to provide the background knowledge to give hints and feedback. Both the cognitive tutors and constraint based tutors that have been the most successful rely on "rules" that the experts create (Mitrovic et al, 2003). This is a time consuming process, and requires the experts to not only understand the subject material, but also to understand the underlying processes used to give help and feedback.

Recently, the makers of the CTAT authoring tools have implemented an "example tracing" tutor (Salden et al, 2008). This type of tutor allows experts to enter in example problems into a tutor and annotate hints as they step through a solution. In many ways this is similar to the seeding approach that we are proposing. There are a number of differences in the approach, the most important is that the expert need not supply the specific hint in our tutor and only needs to provide completed example problems. Additionally, the example tracing tutors will only have the knowledge that the expert has added, while our methods would allow the tutor to continue to improve with additional expert or student problem attempts. Finally, our method still computes a value for the states automatically, and this value allows the tutor to make decisions on which path to suggest even when multiple choices are reasonable. This ability to differentiate between several good solutions based on the specific context of student's current state remains the strong point of the Hint Factory.

#### 9.2 Method

We performed this experiment using problems 1-4 from the NCSU dataset from fall semesters 2003, 2004, 2005, and 2006 as described in section 4.2. We generated an MDP for each semester of data separately, and Table 9.1 shows the number of states generated and number of total moves generated from each problem during each of the four semesters. Note that problem 1 was used in the original validation experiments that were reviewed in Chapter 5. In Table 9.1, note that the total number of attempts, states, and moves are lower in the Fall 2005 and significantly lower in Fall 2006 semesters. We note that problem 4 has significantly fewer attempts than other problems in every semester, and according to the instructor this is because the problem is more difficult than the others.

Problem	Semester	# Attempts	MDP states	# Moves
1	f3	172	206	711
1	f4	154	210	622
1	f5	123	94	500
1	f6	74	133	304
2	f3	138	162	628
2	f4	142	237	752
2	f5	105	122	503
2	f6	63	103	279
3	f3	139	145	648
3	f4	145	184	679
3	f5	113	103	577
3	f6	71	94	372
4	f3	103	46	166
4	f4	59	63	103
4	f5	34	30	48
4	f6	33	20	41

Table 9.1. Semester data, including attempts, moves, and states in the MDP for each semester

We analyzed these problems using the class cross-validation as in Chapter 5 to see how much coverage the expert seeding provided. Table 9.2 shows the average move matches for each problem when one, two, and three semesters of data are used. The results are similar to those in Chapter 5. With one semester of data the MDP covers an average of 71.46% of all the valid moves seen in a new semester of data. With two semesters of data the average move coverage reaches 77.32% for a 5.86% marginal increase. Adding a third semester of data results in an average move coverage of 79.57%,

a 2.25% marginal increase over two semesters. For each individual problem the marginal return on adding another semester decreases as we add each subsequent semester. Problem 4 is interesting in that the total percentage of move matches is approximately 15-20% lower than the other problems. Further investigation of this problem show that the fewer number of attempts to be the main cause of the lower percentages. Our experts note that this problem seems to be more challenging for students.

Problem	1-sem. MDPs	2-sem. MDPs	3-sem. MDPs
1	72.79%	79.57%	82.32%
2	75.08%	80.58%	82.96%
3	79.01%	83.35%	84.89%
4	58.94%	65.77%	68.09%
Average	71.46%	77.32%	79.57%

Table 9.2. Average % move matches across problems using the <u>ordered</u> test sets and MDPs

The seeding data was provided by two subject area experts (Tiffany Barnes and Marvin Croy) who spent less than one hour on each problem making several attempts to solve them. Table 9.3 shows the expert problem attempts used to seed the MDPs for each problem. These problems can be seen in Appendix B. MDP states are unique steps that were seen across all solutions, while the number of moves represents all student steps and counts states multiple times. Between two and four attempts were used to generate problem-specific MDPs with between 8 and 15 total states. When compared to the semester data, these states were clearly "high impact" states since these states included such high coverage of the moves, as seen in Table 9.5, especially for problems 1 and 3. These states included the most used paths to solve the problems by the students.

Problem	# Attempts	<b>MDP</b> states	# Moves
1	3	10	19
2	4	12	27
3	2	15	21
4	3	8	20

Table 9.3. Seeding data, including attempts, moves, and states in the MDP for each semester

Table 9.4 shows the average number of unique state matches that seeding gives compared to MDPs made from one semester of data. Table 9.5 shows this comparison for average move matches, which is more indicative of the percent hint coverage we can provide. Comparing Tables 9.4 and 9.5 shows that although only a small percentage of the seeded states appeared in all of the semesters of class data, they could be used to provide hints for a large percentage of the moves (42.95% on average).

 Table 9.4. Average % state matches for seeded MDPs and 1-semester MDPs using <br/>
 <u>ordered</u> matching

Problem	Seeds	1-sem. MDPs
1	6.22%	34.55%
2	11.40%	34.60%
3	7.69%	33.36%
4	12.46%	23.45%
Average	9.44%	31.49%

 Table 9.5. Average % move matches for seeded MDPs and 1-semester MDPs using 

 ordered matching

Problem	Seeds	1-sem. MDPs
1	62.08%	72.79%
2	29.82%	75.08%
3	53.33%	79.01%
4	26.57%	58.94%
Average	42.95%	71.46%

It is interesting to note the move matches for seeded MDPs vary much more than those for an MDP derived from 1 semester of student data. This should be expected since there are only a few attempts used for seeding. In fact, with further analysis of the individual problems we see for problems 1 and 3 there are two common solutions, and these common solutions were also present in the expert seeds, resulting in high move coverage percent rates (62.08% and 53.33% respectively). On the other hand, problems 2 and 4 have many common solutions (neither problem had a solution that was used in more than 15% of the solutions), which results in much lower, but still promising move coverage considering the small number of expert seed attempts.

# 9.3 Revisiting the Cold Start

In Chapter 5, our cold start experiment explored how quickly an MDP is able to provide hints to new students, or in other words, how long it takes to solve the cold start problem. In this section, we repeat the cold start experiment for problems 1-4 to compare the results from a cold start to those for problems with an MDP seeded with expert solutions. Table 9.6 lists the method for one cold start experiment trial for one problem.

Table 9.6: Method for one trial of the cold-start simulation.

1.	Let Test = {all student attempts}
2.	Randomly choose and remove the next attempt a from the Test set.
3.	Add a's states and recalculate the MDP.
4.	Randomly choose and remove the next attempt b from the Test set.
5.	Compute the number of matches between b and MDP.
6.	If Test is non-empty, then let a:=b and go to step 3. Otherwise, stop.

In this experiment, we plotted the percent of moves each consecutive student could receive with MDPs derived from both student and expert-seeded MDPs using the ordered matching function. To smooth the curve we took the average move matches over 100,000 trials. The graph of MDP and seeded MDP move matches for problem 3 is given in Figure 9.1. The graph shows how the seeding shifts the initial starting point giving a boost over 50% at the start and then converges back towards the non-seeded curve as the number of attempts increases. By 50 attempts the seeded set is just a few attempts ahead and by 100 attempts the 2 graphs are the same. This shows that over time the seeding loses its effect, but as a boost to the startup of new problems, seeding is very effective. The cold start compared with seeded MDPs is similar for the remaining problems, as shown in Table 9.6. Table 9.7 lists the number of attempts needed in the cold start MDP and seeded MDPs to achieve target hint percentages. Again we see that the seeding of each problem gives an initial boost that fades over time as more student attempts are added, which confirms our hypothesis that seeded MDPs can help provide hints early on when little data is available.

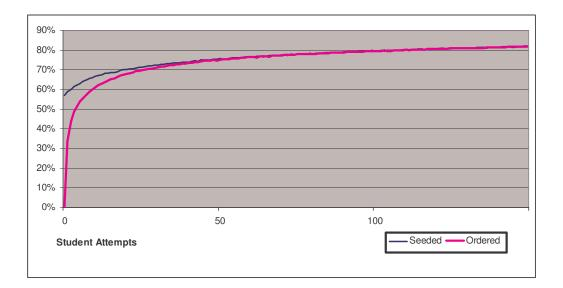


Figure 9.1. Percent hints available as attempts are added to the MDP, over 100,000 trials

for Problem 3

Problem		50%	55%	60%	65%	70%	75%	80%	85%	90%
1	Ordered	8	11	14	20	30	46	80	154	360
1	Seeded/Ordered	0	0	4	8	21	46	80	155	360
2	Ordered	9	15	24	36	59	88	149	286	*
2	Seeded/Ordered	2	3	16	22	46	80	146	286	*
3	Ordered	5	7	10	16	27	50	110	266	*
3	Seeded/Ordered	0	1	3	8	20	48	110	266	*
4	Ordered	25	31	54	82	*	*	*	*	*
4	Seeded/Ordered	12	22	53	80	*	*	*	*	*

Table 9.6. Number of attempts needed to achieve threshold % hints levels

# 9.4 Summary

Although we believe that our method already ramps up quickly as shown in Chapter 5, seeding using expert examples enhances our ability to give hints. For the seeding problems 100% of all the seeded states appeared in each semester of data. Obviously, the educators know the most common solutions to the problems and by seeding the MDPs they can quickly get this data included to help jump start the hint giving process.

Although this experiment showed positive results with historical data, there are some caveats to applying expert seeding to provide hints in practice. The most important caveat here is that hints based on expert solutions may bias students towards trying one of only a few expert solutions. This can result in students not working hard enough to find a solution on their own. It can also limit the variability in the student problem solution space, a characteristic of the type of data we use for constructing effective MDPs that can provide hints for a wide variety of student approaches. Seeding would likely reinforce the expert solution for a long time to come even as additional data is acquired, so the curves shown here for percent move matches may rise much more slowly in practice. To alleviate this problem, instructors can vary which problems get hints each semester so that clean data with no hints can be collected on every problem at some point.

Another potential drawback of using expert seeding is that experts may not include some common or important ways of working a problem in their seeding set. Then, some students would get hints while others with perfectly good solutions might not have hints available. Since we've anecdotally observed that students sometimes modify their proof approaches based on whether hints are available, we believe that the change in hint availability may give the unintentional message to some students that their solutions are not viable or correct and cause them to change course.

# CHAPTER 10: USING A BAYESIAN KNOWLEDGE BASE FOR HINT SELECTION ON DOMAIN SPECIFIC PROBLEMS

The major goal of our research has been to provide hints to students with as little human intervention as possible. Our hint generation methods using MDPs have been successful in fulfilling this goal, but are limited to individual problems with previously collected data. To address this issue we have explored a number of additional methods to decrease the ramp up time needed to give hints. One method we explored is "expert seeding" of the MDP (Chapter 9). With experts adding a few problem examples we were able to get an initial set of states that would allow for hints on what the experts thought were good solutions. The drawback of this method is that it does not take into account student preferences for solving the problem and does add an amount of bias towards provided expert solutions. In some domains, logic included, it would be possible to use a proof solver to obtain a solution at any point in the problem. It would be difficult, however, to achieve the context specificity that our method provides by generating hints through exact matches to student attempt sequences, since the proof solver would have to take into account student work in its own solution. We believe that extracting information from multiple problem MDPs and creating a corpus of knowledge that can be used to solve new problems would inherently incorporate student preferences and bias hints toward the rules that students actually use. This may benefit students by providing more easily understood problem solutions and hints.

To accomplish this solution we extracted individual model components (MCs) from each of the MDPs to create a large Bayesian Knowledge Base (BKB) that can then be applied to any problem in the domain. A MC represents a piece of knowledge in the BKB, and in our case this will contain all or part of a student step. MCs are different from Knowledge Components (KCs) as described in Intelligent Tutoring Systems research (Anderson, 1982). A knowledge component in this context represents a concept that a student is learning. Knowledge components are an integral part of knowledge tracing which is used to model student learning and knowledge. Model Components (MCs), on the other hand, are used for model tracing to track what processes students are applying on individual problem steps. A model component could correspond to one or more knowledge tracing. In the logic domain, some knowledge components represent the ability to apply specific logic rules, and our most specific extracted model components often correspond to individual rule applications.

In the remainder of this chapter, we give an overview of Bayesian Knowledge Bases, explain how our data can be structured in a BKB, and show the results of experiments to test the capabilities of our BKB.

10.1 Background

The main hypothesis of this chapter is that we will be able to combine MDPs on problems with data to create new knowledge in a way that can be used to provide hints for problems with no prior data. Therefore, we need ways to analyze our MDPs and prior data in ways that allow us to aggregate knowledge across these structures. Techniques built on Latent Semantic Analysis (LSA) (Landauer et al 1998) can be applied to domains such as algebra, geometry, and logic to extract individual features of problems and solutions in those domains. In our utility work (see chapter 8), we used term-document matrices as part of the formula for calculating state-action utility.

The use of more complex MDPs such as Hidden Markov Models (HMMs) and Partially Observable Markov Models (POMDPs) have also shown good results in natural language processing (Rabiner 1989) Similar to our MDP method, these techniques apply values to various speaking states in order to determine probabilistically what was said. An HMM can be described as a MDP where some state information is unknown or hidden. In our case, we create our MDPs at a point in time where we assume that the past represents entire possible space even though we know this is not true. It would be possible to use a HMM to include hidden states to model states that we may see in the future but have no information at the current time.

Research into more advanced Bayesian Networks such as Dynamic Bayes Nets (Murphy 2002) or probabilistic Bayesian Knowledge Bases (Antal and Millinghoffer 2005) can provide a basis for extracting parts of the MDP allowing the individual state action pairs to be reused and potentially allow for the emergence of production rules. These production rules could be applied to any problem, including new problems where no previous data had been collected. For this research, we chose to use the Bayesian Knowledge Base (BKB) method to expand our individual MDPs into a full corpus of domain knowledge, since the breakdown of the MDP states into if-then steps closely resembled the individual nodes in a BKB.

Bayesian networks (BN) have been extensively used in intelligent tutoring systems for knowledge tracing, to model the probability of knowing a certain skill (Baker

93

et al. 2008) (Arroyo and Woolf, 2005). Bayesian knowledge tracing incorporates probabilities that a student sometimes gets a problem correct when they do not know the skill by guessing, and conversely sometimes gets a problem wrong when they know the skill (called slipping). Bayesian networks have also been used in model tracing in the Andes physics tutor, which predicts which strategy a student is using by using a solver to create all possible solution paths and then applies probabilities to those paths using likely sequences (Conati et al. 1997). This was possible due to the small number of steps required to solve a problem in the Andes tutor. In the logic proof domain it would not be feasible to compute all possible solution paths.

A BKB is a generalization of a BN where each node has independence from the others (Santos and Santos, 1996). This independence is important because, without it, no problem-solving steps could be separated from the others. BKBs have been used with success in areas where complete knowledge is not available and a full BN cannot be constructed such as in natural language processing (Haddawy, 1994). Figure 10.2 shows an example of a partial BN on the left and the resulting BKB records on the right, which are subgraphs of the BN. The BKB can be thought of as a group of small Bayes Nets where each Bayes Net consists of a parent node and its children connected by actions that have probability distributions. By matching nodes and edges in a particular problem state to those in one or more of our BKB components we can use the Bayesian relationships in the best components to suggest a next step. In other words, given a certain state and its matched model components, probabilities can be calculated within each model component to determine the next action-state pair with the highest likelihood of success. In our implementation the BKB is a group of model components where each component

consists of a state, actions, and new resulting states, and we compute a BKB value for each resulting state that will be used for hint selection.

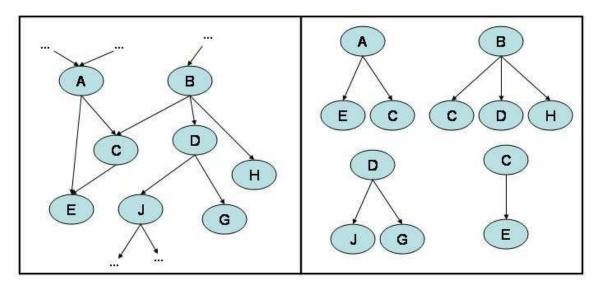


Figure 10.2. Partial Bayesian Network (left) and extracted BKB Model Components (right) (state labels are the same for both)

We know that our data contains certain patterns that we can exploit to create general domain knowledge that could be used to predict new problem solutions and perhaps help in hint generation. The logic domain is a good candidate for study since there are actual rules that we can discover, so we can compare the derived rules with those used in the domain, such as those used in logic proof solvers (e.g. McCune & Shumsky, 2000). However, the best available theorem provers are not easily exploited to provide appropriate help, especially to beginning students, because the proofs they generate do not correspond to the reasoning patterns commonly deployed in "natural deduction" proof systems. Our goal is to use the derived model components to determine the next best state for a student and provide context specific hints that would lead students to that state.

#### 10.2 Method

BKB model components (MCs) can be constructed at three different levels of granularity, as shown in Table 10.1. Level 3 MCs correspond to creating a new MC for each "parent" state in the MDP – consisting of that state, and all the successive actionstate pairs that can be taken from that state. Level 2 MCs are level 3 MCs split up so that they contain only one type of action, but can contain multiple new states if the same action is used to derive them. Level 1 MCs contain the smallest knowledge component that can be extracted and consist of the specific part of a state used by an action, the action, and the resulting part of the new state. In practice in the logic domain, a level 1 MC usually represents a logic rule application. Level 3 MCs contain the most context specific information, but will be the hardest to match to student problem states since the MCs describe a specific situation and include multiple premises and logic statements. Before use, all states in the BKB are normalized by replacing problem-specific letters with variables so that they represent more general problem structures.

For the experiments in this chapter, we determine the effectiveness of our BKBs by determining how many states in an unseen problem can be matched with model components in the BKB for hint generation, similar to the cold start experiment. To do this we use only the level 1 MCs since they are the most general and the level 2 and 3 MCs would be redundant in terms of problem space coverage (since level 2 and 3 MCs are composed of level 1 MCs).

Level	Description
1	The smallest component of knowledge in our BKB. It is just the needed statements, an action, and new statements.
2	Intermediate step, can contain multiple actions.
3	The most robust. It is an entire MDP state and actions

Table 10.1. Levels of Model Components and Description

Table 10.2 shows an example state and its successive action-state pairs from Deep Thought problem 3-6 (see Appendix B for more detail on this problem), from solutions students derived in Spring 2009. The MDP Values for the successor states in the table are the same as those in the Spring 2009 MDP. These values are retained as each MC is broken down into smaller parts. This table also represents a single level 3 MC: a normalized copy of the state from the original MDP. This MC is then broken down into 3 level 2 MCs, which can be represented by separating the table into three parts, one for each type of action from state 2 to another state. The level 2 MCs are further broken down to the four level 1 MCs shown in Table 10.3. Level 2 and 3 MCs encode full sets of states, actions, and new states, including all features of the individual problem, even those that are not relevant to the current actions. On the other hand, level 1 MCs contain only the state features used for the given action and those new ones resulting from the action. In the logic domain, correct level 1 MCs correspond to application of standard logic rules, while level 2 and level 3 MCs correspond to full problems with partial steps worked.

Note that one of the Level 1 MCs in Table 10.3 has a MDP value of -10, indicating that its action results in an error state. Although it can be useful for analysis to keep errors in the BKB, we remove them when using the BKB for hint generation. We don't remove them before MDP derivation because the error states are important in the formulation of the MDP values for all the non-error states as well.

State	Description	Actions	New States	MDP Values
~T 2 ~(I	~(T&L),	F-SIMP	3	84.00
	~T>~N, ~(EvT),	F-DEM	6	96.33
	~(Ev1), ~E&~T	F-TRANS	63	-10.00
	/~N	F-TRANS	64	68.25

Table 10.2. Level 3 Model Component derived from State 2 from the Spring 2009 MDPfor Deep Thought problem 3-6

When constructing a BKB from multiple MDPs, we break each MDP into Level 3 MCs, and break these further down until we have level 1 node-action-node triplets, where the node descriptions are those that are relevant to the current action, as shown in Figure 10.3, and combine all of these level 1 MCs into a BKB. There will be a one to one mapping from the level 3 BKB records and the states in the MDP, however the number of level 1 MCs corresponds to the number of rule applications that have been seen in the student data. We compute BKB values for each successor state in an MC from the MDP values, and these BKB values will be used to select the best action for the student to take in hint generation.

Since we're going to create a BKB from MCs derived from different MDPs, it is important to normalize their parameters so the MCs from one MDP do not dominate the derived BKB because its values are in a different range than another's. To maintain this needed consistency, the same parameters for the goal, errors, and state transitions were used to generate each MDP. These values were 100, -10, and -1 respectively. We then save each MDP state with its successors (e.g. the state, its actions and resulting new states) as a Level 3 model component. We give each of these MCs in the BKB their state values and transition probabilities from the initial MDP. A level 3 component will only be seen once in an MDP so the values can just be transferred. The initial BKB values and transition probabilities for level 1 and 2 MCs are the average value and transition probabilities of all the Level 3 MCs that contain them.

	New State			
State Features	Action	Features	Value	
~A&~B	F-SIMP	~B	84.00	
~(A&B)	F-DEM	~Av~B	96.33	
~A>~B	<b>F-TRANS</b>	~B>~A	-10.00	
~A>~B	F-TRANS	B>A	68.25	

Table 10.3. Level 1 Model Components derived from State 2, Problem 3-6 of DT dataset.

We combine two BKBs by taking the union of all of their MCs, and modifying their BKB values using a weighted sum, discounting the MCs in one BKB by an alpha between 0 and 1. For our experiment we chose alpha=0.5 for the older problem in the BKB (but this parameter can be empirically tuned for individual problems or domains). We then recalculate the transition probablilities based on the combined MCs. If the problems in a set are ordered from easier to harder, as many problem sets are, this means that MCs used in later and therefore harder problems will have higher weights in the BKB. This makes it so that using a BKB for a harder problem will be skewed toward giving hints related to MCs used in the most recent problems. If this is not appropriate for a problem set, the alpha values can be modified for appropriate weightings, either through consulting with domain experts, or by empirical evaluation (e.g. using different alpha values and testing the hint coverage and appropriateness for the resulting BKB).

#### 10.3 Experiment

We hypothesized that we can derive meaningful MCs from problems using the BKB method. The features in a MC can be matched to the features in a students current state and the transition probabilities and values allow us to determine the next best state the student can reach. We can then generate a hint that will take the student towards this state. To test this we create a BKB from problems in our logic data sets and verify that the level 1 MCs correspond to valid rules in the logic domain, and can be used to generate hints for different problems. Also, different problems will have different MCs that are of varying importance to each problem. This will be shown by the distribution of MCs across different problems. This means that some problems will favor BKB items higher than others, but the distribution will be smoother as a variety of different problems are added. Even though these are different, they can be combined to make a general rule set that can be used to solve a new proof problem. We show this by deriving a BKB from a set of problems and testing the MCs on a new problem to see if we could select rules in such a way that the problem can be solved by applying the hints it suggests in succession. In domains that have clear and definable rule sets, the BKB can be used to extract these rules from individual problems and generalize them to be used on new problems. Most mathematics domains would be candidates for this method. In fact, any domain that could be implemented with a production rule system should also work with this method, since the effect of breaking out the individual MCs is to create components that are similar to production rules. In the logic domain this will show how

well the rule set gets covered. The experiment is a leave-one-out cross validation where all but one problem is used to make the BKB and then the remaining problem is the test case for the BKB.

We used MDPs derived from the NCSU dataset (1,2,3,4) and the DT dataset (1-1,1-2,1-4,1-5, 3-2, 3-5,3-6,3-8). Problem descriptions for these are given in Table 10.4 and information on the notation is given in Appendix B. We note that problems 1-4 in the NCSU dataset are similar in difficulty to level 3 problems in Deep Thought.

From these data we transformed the Deep Thought data into a format compatible with the NCSU data. We note that although both of these data represent solving logic problems there are differences in the way the two CAIs work. Deep Thought has a graphical interface and allows students to work forwards or backwards to solve proofs (Croy 1999), while the NCSU CAI allows only forwards actions. Deep Thought also allows students to delete steps in their problems. To make sure that the hints would be acceptable for both data sets we eliminated student attempts in the Deep Thought data that used backwards solving and we removed all delete actions. Using the MDP files we extract the individual states as level 3 model components and place them into a Bayesian Knowledge Base (BKB). The steps are further broken down into level 1 model components that are represented by statements, an action applied to the statements, and resulting statements. The level 3 model components represent the specific problem while the level 1 MCs represent the generalized knowledge from the problem.

Problem	Givens	Conclusion
1	A>B, C>D, ~(A>D)	B&~C
2	A>B, ~C>D, ~Bv~D	A>C
3	(BvA)>C	A>(B>C)
4	Av(B>C), BvC, C>A	А
1-1	A>(B&C), AvD, ~D&E	В
1-2	(FvG)>H, IvF, ~I&J	Н
1-4	(~T&S)>~R, ~T, (~QvP)>S, Q>T	~RvN
1-5	Z>(~Y>X), Z&~W, Wv(T>S), ~YvT	XvS
3-2	(A>~B)vC, ~C,DvB	~D>~A
3-5	K>M, Z>R, ~(K>R)	M&~Z
3-6	~(T&L), ~T>~N, ~(EvT)	~N
3-8	Y=P, ~Y>~C, ~P=~C	Y>C

Table 10.4. Problem Descriptions for NCSU and DT Datasets

After creating level 1 MCs, we immediately noticed that the NCSU dataset resulted in many more MCs than were derived from the Deep Thought data. Some of the discrepancy was due to invalid data in the NCSU dataset. 16 attempts had invalid items, and the entire attempts containing these were removed. The resulting number of MCs for each of the problems in our BKB (excluding error states) can be seen in Table 10.5 and a list of the MCs is available in Appendix F.

The NCSU dataset still has more MCs, and the remaining discrepancy can be explained partly due to the interfaces and partly due to the specific problems. The NCSU interface is text based while DT is graphical. The graphical interface in DT is more structured allowing students to use the mouse to select rows and create statements. The text-based interface of the NCSU proof tutor is more general, allowing students to enter new statements via the keyboard. This allows students to enter a much wider range of erroneous data when solving the proofs. Also, the DT interface has an overall smaller rule set. Additionally, the rule sets in DT are clearly broken down by inference rules and replacement rules in the interface such that students are unlikely to try rules outside of the ones they are studying for a particular problem. These differences do affect our ability to give hints between the two tutors; this is further discussed in the results section.

Problem	Data Set	Level 3 MCs	Level 1 MCs
1	NCSU	302	58
2	NCSU	428	47
3	NCSU	366	44
4	NCSU	522	78
1-1	DT	248	15
1-2	DT	139	9
1-4	DT	261	12
1-5	DT	342	20
3-2	DT	217	33
3-5	DT	277	40
3-6	DT	246	14
3-8	DT	193	31

Table 10.5. Model Components generated from problems.

Problem 4 in the NCSU dataset has the most states and the most total MCs. According to the instructor, this was the most difficult of the 4 NCSU problems, prompting more exploration in student attempts to solve it. In order to create a Level 1 MC, a rule does not have to be essential to the solution, only it needs to be applied correctly in a problem attempt, and then later the solution needs to be reached. It turns out that many unnecessary rules do get applied correctly in some problem attempts, but then the resulting statements are not used to reach the final solution. Again, this type of behavior was seen much more in the NCSU data compared to DT. This behavior was likely due to the built in scaffolding that DT provides where students can graphically see the connections between the statements. Although the NCSU proof tutor requires students to justify each statement with the line number of a previous statement that was used, it is harder to see the overall structure of the proof solution graph.

After converting the problem MDPs into model components, we compared the coverage of level 1 MCs for each problem. In other words, we use the level 1 MCs from one problem as the source for hints and compute what percentage of the level 1 MCs in the target problem exist in the source. This gives us an idea of the probability that an individual step (corresponding to a single action) will have an available hint using the source problem to derive a BKB, as in the cold start experiment.

Table 10.6 shows this analysis for each problem where source problems are listed in the rows and their level 1 MC percent overlap is given for all the other problems used as targets, given in columns. There was a wider range for the percentage of overlap than we expected. We had expected problems that contained the same rule applications to match at a very high rate; however this was not the case. Further investigation showed that the level 1 MCs for a problem still included specific features of the problem which made the same rule application appear different in another problem. For example, the two level 1 MCs for the application of Simplification in DT problem 1-1 appeared as:

# A&B SIMP A A&B SIMP B

While in DT problem 1-2, the application of Simplification looked like:

~A&B SIMP ~A ~A&B SIMP B And in NCSU problem 4, the application of Simplification looked like: (A&B) & (A& C) SIMP (A&B) (A&B) & (A& C) SIMP (A&C)

Essentially, all of the MCs are equivalent, but our matching function did not match them as the same, because we are simply doing a straight match. This raises the question of whether we should further generalize our MCs. This is certainly possible in the logic domain, but would require additional domain knowledge. The cumulative effect of adding many problems to the BKB, which is described next, mitigates this issue and the detail of our level 1 MCs. When we offer help, this will cause help messages to be more tailored to what students do in a particular problem, and will add more context specificity to the BKB method. This is important because these small differences in rule applications and whether a negation occurs in a statement can make a big difference in students' ability to apply a rule (Newell et al 1957).

Some similar source problems do have much higher match rates as seen in the lower right hand corner of Table 10.6. The level 3 DT problems show a relatively higher match rate with the other level 3 DT problems than with the NCSU Proofs tutorial problems as seen in Table 10.7. Also note that DT problem 1-2 had the overall highest match rate. DT 1-2 had the fewest number of MCs and was the most straightforward problem in the set, and this may mean that its MCs reflect general rules that apply to many problems. On a high level this match rate shows the number of low level features that are present in each of the problems. In the logic domain these level 1 MCs translate into the overlap in the rule set usage among problems.

Target:	1	2	3	4	1-1	1-2	1-4	1-5	3-2	3-5	3-6	3-8
Source												
1	NA	7.4	4.4	13.4	8.9	8.9	8.9	8.9	5.9	20.9	13.4	4.4
2	8.7	NA	8.7	15.7	10.5	8.7	5.2	17.5	7.0	12.2	7.0	10.5
3	5.7	9.6	NA	13.4	5.7	1.9	0.0	5.7	7.6	7.6	5.7	5.7
4	6.2	6.2	4.9	NA	6.2	4.2	2.8	6.2	4.2	6.9	5.5	4.2
1-1	25.0	25.0	12.5	37.5	NA	33.3	16.6	29.1	25.0	37.5	29.1	16.6
1-2	40.0	33.3	6.6	40.0	53.3	NA	20.0	40.0	20.0	40.0	33.3	20.0
1-4	37.5	18.7	0.0	25.0	25.0	18.7	NA	25.0	6.2	43.7	25.0	6.2
1-5	20.0	33.3	10.0	30.0	23.3	20.0	13.3	NA	26.6	36.6	23.3	30.0
3-2	10.0	10.0	10.0	15.0	15.0	7.5	2.5	20.0	NA	17.5	17.5	15.0
3-5	27.4	13.7	7.8	19.6	17.6	11.7	13.7	21.5	13.7	NA	27.4	19.6
3-6	39.1	17.3	13.0	34.7	30.4	21.7	17.3	30.4	30.4	60.8	NA	39.1
3-8	7.6	15.3	7.6	15.3	10.2	7.6	2.5	23.0	15.3	25.6	23.0	NA

Table 10.6. Comparison of Match % of problems on Level 1 MCs. (Rows are sources, Columns targets)

Table 10.7. Comparison of Match % of problems on Level 1 MCs and complete problemsets.

Problem	NCSU	Deep Thought	All Problems
1	8.40	10.03	9.58
2	11.03	9.83	10.15
3	9.57	4.99	6.24
4	5.77	5.03	5.23
1-1	25.00	26.70	26.08
1-2	29.98	32.37	31.50
1-4	20.30	21.40	21.00
1-5	23.33	24.73	24.22
3-2	11.25	13.57	12.73
3-5	17.13	17.89	17.61
3-6	26.03	32.87	30.38
3-8	11.45	15.31	13.91

To provide hints with the BKB method, the current state in the new problem will be broken down into its own MCs and then these will be matched against the BKB. The current state's MCs are matched using a straight, ordered matching function. All matching model components will be returned, and the BKB values will be compared for all action-state pairs, and the one with the highest BKB value will be selected for hint generation, as in original MDP method. To test if the BKB method is able to give hints we use the 11 other problems as source and the current problem as a target, and compute how many MCs in the current problem are matched in the source MCs. If all of the MCs in the current problem are matched, then that means we can generate hints on 100% of the states in the new, unseen problem.

We found MC matches for all problems except DT 3-8. This is the only problem in the set that requires the "Equivalence" rule in order to reach a solution. When we used source BKBs derived only from the same tutor (NCSU or DT), all MCs for each problem were matched, except for problem DT 3-8. This shows that we would be able to give hints using the BKB with most new problems unless they contained rules that had not previously occurred in a problem data set.

We hypothesized that the MDP method of generating hints will be more contextspecific and more valuable for students, but that the BKB method will generate some of the same hints, or at least ones of comparable quality. To test the BKB's hint generating ability, we compared the hint-generating states from a BKB to those with an MDP for problem 1-5. In other words, we made a BKB with all the other problems in the set, and compared which model components would be used to generate hints with those in the 1-5 MDP that would be used to generate hints. Out of the 158 states that had more than one choice for hints, the BKB and MDP method agreed on 139 (87.97%). Of the 19 states remaining, 14 suggested the "Delete" action, which was not included in the BKB. The remaining 5 items that disagreed are shown in Table 10.8. In all cases, the instructor indicated that both hints were equally appropriate.

State	State Description	MDP Action	MDP resulting component	MC to apply	MC resulting component
1	Z>(~Y>X), Z&~W, Wv(T>S), ~YvT / XvS	Simplification	~W	A&~B, SIMP, A	Z
13	Z>(~Y>X), Z&~W, Wv(T>S), ~YvT, Z / XvS	Modus Ponens	~Y>X	A&~B, SIMP, ~B	~W
16	Z>(~Y>X), Z&~W, Wv(T>S), ~YvT, Z, ~Y>X / XvS	Double Negation	~~Wv(T>S)	A&~B, SIMP, ~B	~W
22	Z>(~Y>X), Z&~W, Wv(T>S), ~YvT, Z, ~Y>X, ~W, T>S / XvS	Conjunction	(~Y>X)& (T>S)	~AvB, IMPL, A>B	Y>T
48	Z>(~Y>X), Z&~W, Wv(T>S), ~YvT, ~W / XvS	Dysjunctive Syllogism	T>S	A&~B, SIMP, A	Z

Table 10.8. States where the BKB and MDP methods disagree; in all cases experts agree that either hint is appropriate.

### 10.4 Discussion of Results and Summary

The primary findings of this research suggest that we can generalize the MDP method into a Bayesian Knowledge Base, which contain MCs that can be used to solve new problems. We also showed that a BKB composed of our logic proof problems could be used to provide hints in all but one of the other problems. The structure of the MCs can be stated in an "if-then" format that is very similar to the production rules used in the cognitive tutors. For example, the MC's listed here:

A&B SIMP A A&B SIMP B could be be turned into the following production rules:

> If you have A&B and your goal is to get A then use SIMP

> If you have A&B and your goal is to get B then use SIMP

This is encouraging since the ability to automatically create some or all production rules for a cognitive tutor would save a tremendous amount of time in cognitive tutor development. This type of BKB could be integrated with an authoring tool such as CTAT, to provide non-expert developers a way to generate feedback without manually creating production rules.

There were some issues that we saw with our MCs. First, we expected the level 1 MCs to generalize down to the specific rule applications. This did occur, but leaving in negations and compound statements caused for more level 1 MCs to be created for many of the problems. This affected our ability to match level 1 MCs across problems, even when the same rules were used. This issue was mitigated when enough problems were used to generate the BKB, allowing for MC matches for almost all the problems in our set. Another issue is that in its current form the BKB will always prefer certain rules much like a production rule system does. In our datasets, the BKB has higher values for Simplification MCs. This is not necessarily bad, but this means that sometimes hints from the BKB would suggest simplifying a statement even if the new statement created was not used again for the solution.

### CHAPTER 11: EXTENDING METHOD TO OTHER TUTORS

In this chapter, we show how the MDP method and Hint Factory would work in other domains. We have performed validation experiments on two additional domains. The first is the Algebra tutor from Carnegie Mellon University (Koedinger & Sueker, 1996). This tutor is one of the most studied and refined examples of an ITS, having been in use for almost 15 years. This gives us an excellent opportunity to compare its existing hints to our automatically generated hints. The second is a CAI used to teach a type of Chemistry called Stoichiometry. This CAI currently does not have any adaptive tutoring capabilities.

### 11.1 Carnegie Mellon Algebra Tutor

Data for the Algebra tutor is publicly available from the Pittsburgh Science of Learning Center's (PSLC) DataShop repository. The DataShop is the largest repository of ITS based data and contains nearly one billion transactions. With over 500,000 students currently using tutors connected to this database the number of transactions is expected to grow at an exponential rate (Koedinger et al 2008). We used the Hampton data set that includes work done in middle school algebra using the tutor during the 2005-2006 school year. An example of the tutor can be seen in Figure 11.1. The data set contains the work of 59 students over an entire school year and includes 8,978 problems with 62,223 unique steps.

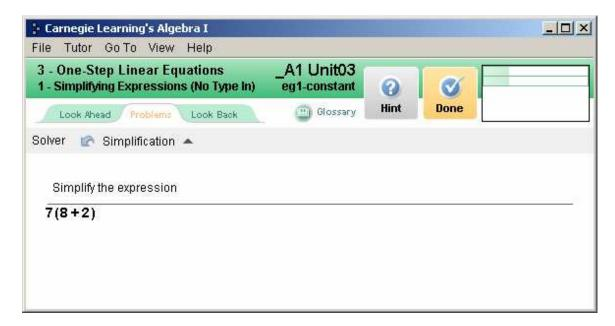


Figure 11.1. Screen Shot of the Algebra Tutor where student is asked to simplify an algebraic equation, the student can enter the simplified expression, ask for a hint via the hint button or complete the problem with the done button.

Upon investigating the data from the algebra tutor, we noted the problems tend to be shorter and more specific to individual skills than in our previous domain (logic). Many of the problems have a single successful path to a solution. While it is possible to apply the MDP method to these problems only one successful attempt would be needed. We do believe that the MDPs generated from these problems could be useful in looking at the possible errors that students make by showing educators how often a particular error occurs at each step. There are a number of problems that are prime candidates for the MDP method. These problems require simplifying equations and have several different paths to the solution. Figure 11.2 shows a problem to which the MDP method was applied. To complete a problem, students select from a dropdown menu what action to perform on the equation (Table 11.1 contains a list of actions that are available in this problem), and then enter the correct numbers for the completed action. Table 11.2 shows three solutions seen for this problem. Solution 1 is the most common solution seen and comprises 70% of the solutions. Solution 2 just changes the order and was seen 12% of the time, while solution 3 is a complex approach that is acceptable by the tutor, but was only seen once.

Solve for x	
-42-30x-44x = -32	

Figure 11.2. Example Problem from the Algebra Tutor, Unit 09-EG3.

The MDP computed from the student attempts consisted of 42 non-error states. Of these 42, the most common solution (solution 1 in Table 11.2) accounted for 6 of the states. This solution was the shortest path, and also had the highest values in the MDP.

Actions
Simplification – Add/Subtract Terms
Simplification – Perform Multiplication
Simplification – Simplify Fractions
Simplification – Simplify Signs
Simplification – Distribute
Transformation – Add to both Sides
Transformation – Subtract from both Sides
Transformation – Multiply both Sides
Transformation – Divide both Sides

Table 11.1. Actions available for problem EG3

From the data generated for the MDP, we have devised 2 types of hints per step. The first hint would tell the student the best action to take (e.g. simplificationadd/subtract terms), and the second hint would tell the student what they needed to make the equation look like (e.g. -74x = -32+42), which would be the description of the next state in the MDP. In our logic tutor we gave a third type of hint based on what features from the current state could be used to advance to the new state. We cannot offer this type of hint based on the current state features since the features that are used to arrive at the next state are not stored out in the log file for this tutor. The current tutor offers two hints per step as well, but both hints refer specifically to the action to take. The first hint is the more general action (e.g. "Put the equation in its simplest form"), and the second hint tells the more specific action to take (e.g. "Add or subtract terms from both sides").

In the Algebra tutor, some problem states further into the solution, the hints do tell the student which items to apply the action to. Because students do not indicate what parts of an expression they are modifying in a step, the raw data does not reflect this information. It could be derived using domain knowledge about algebra. This is an example where some domain specific knowledge would be needed in order to format the automatically generated hints. The hints from our MDP and the tutor's hints for the initial state can be seen in Table 11.3.

The results of our analysis show that the MDP method is applicable for some problems in a domain like the Algebra tutor. Specifically, these problems have multiple steps and multiple solution paths which allows for the creation of MDPs with values that can be used to direct problem solving. These problems, in general, have less steps and a more structured solution which leads to MDPs with fewer states, but this only increases the effectiveness of the MDP with fewer student attempts. Although these problems have the state-action-next state format that our method uses, the individual problems are not as structured as in the logic domain. This can make it more difficult to provide a general format for hints, and may require annotation or review by educators. However, considering the time that was taken to write out two hints for every step of every problem in the tutor, the MDP method could at least be used to give the educators a list of the possible hints that could be used, and shorten the overall time to annotate solutions with hints.

Solution	Description	Action
	-42-30x-44x = -32	Simplification – Add/Subtract Terms
	-42-74x = -32	Transformation – Add to both Sides
1	-42-74x+42 = -32+42	Simplification – Add/Subtract Terms
1	-74x = -32+42	Simplification – Add/Subtract Terms
	-74x = 10	Transformation – Divide both Sides
	-74x/-74 = 10/-74	Simplification – Simplify Fractions
	x = -5/37	
	-42-30x-44x = -32	Transformation – Subtract from both Sides
	-42-30x-44x-(-42) = -32-(-42)	Simplification – Add/Subtract Terms
	-74x = -32 - (-42)	Transformation – Divide both Sides
	-74x/-74 = (-32 - (-42))/-74	Simplification – Simplify Fractions
2	$\mathbf{x} = (-32 - (-42))/-74$	Simplification – Simplify Signs
	x = -(-32+42)/74	Simplification – Distribute
	x = (-(-32)-42)/74	Simplification – Simplify Signs
	x = (32-42)/74	Simplification – Add/Subtract Terms
	x = -5/37	
	-74x+74 = 10+74	Transformation – Divide both Sides
	-74x = 10	Transformation – Divide both Sides
	-42-30x-44x = -32	Simplification – Add/Subtract Terms
	-42-74x = -32	Transformation – Divide both Sides
	(-42-74x)/-74 = -32/-74	Simplification – Simplify Fractions
	-(-42-74x)/74 = -32/-74	Simplification – Simplify Fractions
	-(-42-74x)/74 = 16/37	Simplification – Distribute
3	(-(-42)-(-74x))/74 = 16/37	Simplification – Simplify Signs
	-42-30x-44x = -32	Simplification – Add/Subtract Terms
	-42-74x = -32	Transformation – Add to both Sides
	-42-74x+42 = -32+42	Simplification – Add/Subtract Terms
	-74x = -32+42	Simplification – Add/Subtract Terms
	-74x = 10	Transformation – Divide both Sides
	-74x/-74 = -5/37	Simplification – Simplify Fractions
	x = -5/37	

Table 11.2. Example Solutions from the Algebra Tutor

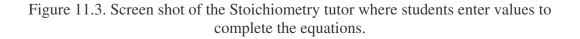
Hint Type	Description
Algebra Tutor – Hint 1	Put the equation in its simplest form
Algebra Tutor – Hint 2	Add/Subtract Terms
MDP Method – Hint 1	Perform Action - Simplification -
	Add/Subtract Terms
MDP Method – Hint 2	Derive $-42 - 74x = -32$

Table 11.3. Example Hints Comparison for State 0 (starting State)

## 11.2 Stoichiometry

The Stoichiometry tutor is a browser based tutor and consists of problems where students have to fill in text boxes and use dropdowns to balance Chemistry equations. A screen shot of the Stoichiometry tutor is given in Figure 11.3, which is available online at: http://learnlab.web.cmu.edu/~pact/chemstudy/learn/tutor1.html. The data for the Stoichiometry tutor was also from the PSLC DataShop, and is available for download with permission. The data set consisted of 1,929 problems, and we analyze problem 1 here. There were 498 student attempts of problem 1 of which 120 were completed and 378 were partial attempts.

Proble	m Statement															
Can yo	ou tell me how m	hany gr	ams (g) a	are in 10.6	milligrams	s (mg) of w	rood alc	ohol (COI	44)? Yo	ur result s	hould h	ave 3 si	gnificant f	igures	30	
													Result			
	m Units Substar	nce -	#	Units Su	bstance 🛩	#	Units 5	Substance	/ #	Units	Substa	nce -	Result #	Units	S	Substan
#		ice -	#	Units Su	and the second	#	Units	Substance		Units	Substa	ince /	Result #	Units	-	Gubstan COH4
Proble # 10.6	Units Substar	Torona I.	# 1 1000	g • 0	and the second	#		and a second second	<u> </u>	1000	the com	ana-in	#	1	•	and a state
#	Units Substar		1	[g ▼]0	он4 🗾	#		· •	<u> </u>		•	<u>.</u>	#	g	•	COH4



As we discussed in Chapter 3, the most challenging part of implementing the MDP method is deciding how to describe the states and actions. The stoichiometry tutor records a label for each interactive element of the interface, as shown in Figure 11.3, along with what data is selected or entered in that element.. Therefore, it is logical that our MDP states should consist of label-value pairs for each interface element, as shown by the sample state in Table 11.4. Actions in the tutor correspond to a change in values for any element, such as "Numerator1Value."

State Feature	Value
Numerator1Units	mg
Numerator1Value	10.6
Denominator2Units	mg
Denominator2Value	1000
Numerator2Units	g
Numerator1Value	1

Table 11.4. Example State Description for Stoichiometry Problem

In this tutor, errors are flagged, but remain on the screen until the student changes the value. In the logic tutors, errors never remain as part of a good state that is in the solution path. Errors are terminal nodes and the problem state is returned to its previous state just after the error is made and a message is shown to the student. This simplifies hint generation, since good states never contain errors. We replicate this for stoichiometry. When an error occurs we add the error state, but then revert back to the pre-error state even though the error still exists on the screen.

After the state description and actions were defined we created an MDP for both ordered and unordered states. Ordered states keep the order that the items were filled in as part of the state, while unordered considers all moves with the same items filled in the same state. Table 11.5 shows the number of states generated for the MDPs, which is considerably higher than the logic problems. This difference makes sense since there are 42 separate interactive elements for the students to complete in the stoichiometry tutor.

Table 11.5. MDP States Generated for Problem 1

Туре	<b>Total States</b>	Good States	Error States
Ordered	4052	1978	2074
UnOrdered	1798	854	944

Next, we replicated the cold start experiment with this MDP to see how quickly we could generate hints in this domain. Figure 11.4 shows the graph of how quickly the ordered and unordered MDPs can give hints. Table 11.6 shows the number of attempts to reach the percentage thresholds. The resulting curves look very similar to those from the logic data but the ramp up takes significantly more attempts and the highest percentage of hints we can give is at 65% instead of the 95% values we could achieve with enough data in the logic domain. It is possible that, with more data, we could achieve this amount for Stoichiometry, but the curves imply that we may not be able to do better than 70% hints. We believe this has to do with the complexity of the states and the large number of partial attempts.

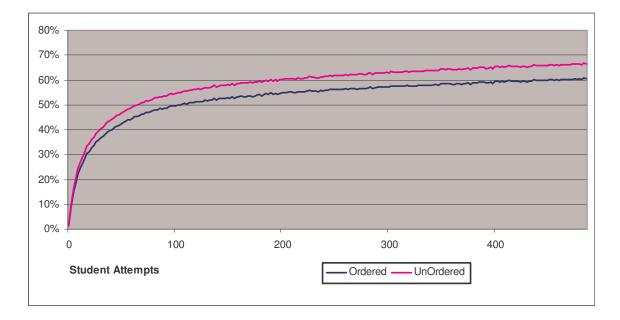


Figure 11.4. Percent hints available as attempts are added to the MDP, over 100,000 trials for Problem 1

Table 11.6. Number of attempts needed to achieve threshold % hints levels

Туре	40%	45%	50%	55%	60%	65%
Ordered	52	60	101	189	422	*
UnOrdered	44	51	68	108	192	397

Finally, we looked at the types of hints that could be supplied for this domain. We propose a hint sequence that can be seen in Table 11.7, which would consist of 3 hints. This hint sequence is based on the information that we have about the current state, the actions taken, and the next state. The first tells the student which interactive element to fill in. The second tells the student the correct value to enter. The third hint restates the first two hints together.

Based on the analysis we have performed here, we believe this domain is a good fit for the MDP method. Creating hints for all possible steps in these problems would be extremely difficult for experts to do by hand, since there are so many possible items on each screen. We have offered the MDP method to the developers of this tutor and they are interested in performing experiments to determine the effectiveness of hints in this domain.

Table 11.7 Proposed Hint Sequence for Stoichiometry tutor.

Hint #	Hint
1	State which interactive element to fill in (based on best action)
2	Give the correct value to enter (based on next state)
3	Give the interactive element and value to complete (combination of the above)

#### 11.3 Summary

The primary research goal of this chapter is to show that our methods can be applied to a variety of domains. We have shown two additional and different domains that could benefit from our method. Additional work by Fossati, et al (2009) shows that others have seen the potential uses of MDP for providing adaptive feedback and are starting to apply our methods in their work. Looking at the similarities of the MDP generation process between these very different domains gives support that we can reach our longer term goal of creating a "black box" version of the MDP software that could be easily used to add intelligent hints and feedback to any existing CAI for multi-step problem solving.

### CHAPTER 12: CONTRIBUTIONS, IMPACT, AND FUTURE WORK

The main contribution of this work is the automation of the creation of contextspecific hints similar to those in intelligent tutors. In the past five years, there has been a trend for colleges to offer more and more instruction online, and now we see this trend continuing to the K-12 level (my kindergarten daughter is using a learning management system and CAI). In, 1993-94, a curriculum designed around the algebra tutor was introduced in the Pittsburgh Public School District and showed impressive results (Koedinger and Anderson 1995). From this success, the cognitive tutors, now distributed through Carnegie Learning, (www.carnegielearning.com), are now being used by more than 500,000 students per year. By automating a portion of the process of creating ITSs from CAI we will be able to take advantage of and promote this trend. The MDP method is the foundation to the proposed "Cascading Hint Factory" which can be seen in Figure 12.1.

The idea of the cascading hint factory is to provide a framework for the automatic generation of hints. Starting with our MDP method, which is the most context specific, the system can try and produce a hint from the student model if it exists. If the current student state does not exist in our model the MDP method is unable to give a hint, so our framework looks to the expert generated "seeded MDP" which has many of the common

solutions that experts predict will be seen, but may not support student thought processes as well as the MDP method. If a hint is still not available with the seeded MDP, the framework passes the state on to the BKB method where the features of the current state are matched against the records in a Bayesian knowledge base that was created from similar problems. If appropriate BKB records exist, they can be used to point to the next best action and a hint can be given. If, however, the BKB fails to match any records for a given state, the cascading hint factory can still give a hint using a low level solver. Solvers exist and can be used in a number of domains such as logic (McCune & Shumsky 2000) and Geometry (Bouma et al 1995). Although the solver can provide a solution path that can be used to give a hints, these hints will be the least context specific and least likely to correspond to the way students learn and solve problems.

In the proposed cascading system, one or more of our hint generating methods could be employed to generate hints for any encountered student states. Combined with the ability for teachers to annotate the MDP, this implementation would provide intelligent hints with a much smaller time investment that that needed for cognitive tutors. We envision this cascading hint factory attaching to existing computer aided instruction, collecting student data, building student models, and delivering hints, with little expert human involvement. This is a tremendous contribution to the ITS field: automatic hint generation allows for the quick addition to context-specific hints to existing CAI tools, and the cascading hint factory can also serve as a repository to collect empirical data about learning in the CAI's content domain. This can be used to better understand how students solve problems in the given domain through the implicit domain models being created through the MDP andBKBs.

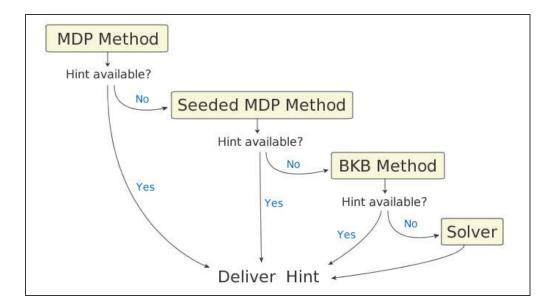


Figure 12.1. Cascading Hint Factory framework for automatically generating hints

## 12.1 Contributions

In this dissertation, we have presented a novel method of automatic hint generation using past student data. These hints are highly contextualized for a specific problem state. This method which is implemented using Markov Decision Processes, as presented in chapter 3, forms the foundation of the Hint Factory. Using the hint factory we can automatically generate hints for students in a number of domains. The majority of the research here focused on tutors for solving logic proofs. In chapter 3, we introduced the MDP method for generating hints. We have validated the MDP method for hint generation (chapter 5 and 9) and implemented it in a live classroom (chapter 6 and 7).The MDP method represents the most context specific way to automatically generate hints. We discussed the need for data and showed that in the logic domain the method quickly ramped up with a minimal number of student attempts (chapter 5 and 9). However, to improve the hint giving capabilities, we introduced the addition of a utility metric (chapter 8). The utility metric allows for the creation of MDPs with less knowledge of the domain. In chapter 9, we showed that experts can give the MDP method a boost by attempting the problems themselves, thereby "seeding" the MDP. We further loosened the problem knowledge constraints by introducing the BKB method (chapter 10), which allows hints to be generated from completely different problems. Finally, the method has been shown to be generalizable enough to be used with multiple tutors in different math and science domains (chapters 11). Specifically, we showed a tutor for Algebra and another for Stoichiometry. This means the door is open for others to automate ITS capabilities for CAI. In fact, we have already started to see this happening with other researchers citing and implementing our method, such as with the iList Linked List tutor (Fossati et al., 2009).

#### 12.2 Impact

As more educational systems are being developed and more courses are moving online, a tremendous amount of data is being collected. The field of educational data mining (EDM) has begun to branch from the fields of intelligent tutoring and AI in education. With this new field of EDM our work is recognized as having a major impact. Our paper in the 9th International Conference on Intelligent Tutoring Systems in 2008 that covered the validation of the MDP method (Appendix A), was selected as a best paper nominee. Further, the MDP method has been included in the first Educational Data Mining Handbook, which is expected to be published in 2010 (Appendix A).

More importantly others have recognized our contribution and we have begun to see its impact in their work. Our work has been cited by three major ITS and EDM research groups (Chi 2009) (Fossati et al. 2009) (Fournier-Viger et al. 2009), and one of them implemented the MDP method into their tutor to successfully generate hints. The iList tutor is used to teach the computer science concept of linked lists (Fossati et al. 2009). The tutor represents linked lists in a graphical form that students can manipulate in order to gain a better understanding of the concepts without the need for large amounts of programming.

A screen shot of the tutor can be seen in Figure 12.2. Differing from our goal of providing hints, the group working on iList is using the method to deliver what they call "proactive feedback." This is essentially a forced hint message that appears when the student enters a certain state. The proactive feedback is positive or negative depending on the "goodness" value of the state the student has entered. If the MDP value is low the feedback may say that the student has a very low probability of solving the problem from where they are while a highly-valued state may deliver a message saying that the student is on the right track. This feedback working with linked lists.

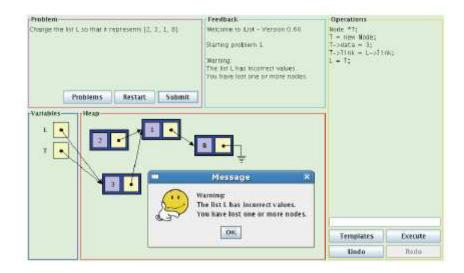


Figure 12.2. A screen shot of the iList tutor where the student is given a proactive hint based on a move made.

Fossati, et al., performed a ramp up experiment to see how well the method would be able to match states in various problems. Figure 11.6 shows the results of Problems 1 and 4. Problem 1 was the quickest learned problem and problem 4 was the slowest. Problem 1 hit 80% at just 4 attempts, 85% at 14 attempts, and 90% after 40 attempts. Problem 4 reached 80% after 52 attempts. These curves look very similar to the other problems we have seen, and show that the complexity of the problem and solution can affect the number of attempts needed to provide quality hints (or in this case proactive feedback). A classroom experiment was run to test learning gain. The five groups represent a human tutored group, three groups using the different versions of iList, and a control group that did an unrelated activity between the pre and post tests. Of the 3 versions of iList, only version 3 had the MDP method incorporated. The ANOVA results showed a significant difference across the five groups. The control group showed no significant learning and the human tutored group showed a 14% average gain. Although the difference between the 3 versions of iList was not significant, the MDP version was only marginally lower than the human tutored group with a 12% average learning gain compared to 8% and 10% in the other two iList groups. The authors believe that with a larger sample they may be able to show the version using the MDP method does lead to superior learning gain. They plan to run additional experiments with more students.

As adaptive computer aided instruction becomes more prevalent, techniques to automate the generation of these adaptive features will become more important. Due to the needs of the ITS community and the growth of data collection from computer aided instruction, we fully expect that in the next few years the methods described here will become common in the ITS field. The continued growth of the EDM community will also provide additional opportunities for these methods.

#### 12.3 Future Work

We suggest extensions to our hint generation techniques to provide knowledge assessment, varied hint types, and user adaptation. This chapter concludes with a discussion of the future of using MDPs and other data-derived models for learning about and supporting student learning and problem solving.

There are a number of new directions we are exploring with the general MDP method (chapter 3). While we created only one MDP from a specific problem date set, it is possible to cluster different types of students and then create separate MDPs with different reward functions for each cluster. MDPs could be generated for 1) expert, 2) typical, and 3) least error-prone groups of students. The reward function we have described herein reflects an expert reward function, where the value for a state reflects the shortest path to the goal state. Alternatively, when the Hint Button is pressed, we could select a personalized reward function for the current student based on their student profile. If we have identified the student as an at-risk student, we may select the "least error-prone" reward function for generating hints. On the other hand, high-performing students would likely benefit from expert hints, while students between these two extremes may benefit from hints reflecting typical student behavior. If there is sufficient data, we can create separate MDPs for students in particular groups, such as high, low, and medium performers on a previous exercise, learning styles, GPA, or other factors, and use these to generate personalized hints. These hints would be contextualized both within the problem and by student characteristics.

The research on utility (chapter 8) introduced the idea of providing feedback based on a metric that measured the most frequent approach to a problem rather than the optimal solution that a teacher or proof solver might provide. It is often the case that students are not ready to apply optimal solutions to a problem. However, detecting this readiness is a challenging user modeling problem. It may be possible that student feedback based on frequency rather than optimality can provide most students with the help they need. Testing the standard MDP method, the utility method, seeded MDP method, and a solver all in a classroom setting could show interesting results. We believe that different type of hints may encourage differences in student reflection and engagement with the tutor.

The BKB method (chapter 10) can help increase the applicability of the hint factory set of tools. In the future we plan to incorporate the BKB into our existing MDP based tutor and perform experiments to see how often the two methods agree on hints, and how often the BKB can give hints that are not available via the traditional MDP method. We envision creating a framework for the Hint Factory that could be incorporated by other developers of existing CAI. This framework could be linked to a large data store of educational data such as the Pittsburgh Science of Learning Center's DataShop which could eventually allow for larger pooling of knowledge across multiple systems in the same domain.

This BKB work also lays the foundation for our research in automatic question generation. Generating questions for CAI is a very time consuming and difficult task. One of the most difficult aspects of question generation is the creation of different problems that are of the same difficulty and require the same skills. We believe that the use of our "values" with respect to the the novel model components (MCs) that we developed will provide a solution to this question generation problem. We plan to create an interface to allow educators to create several "equal" questions by using our BKB, then we will test with real students to see if these questions truly are equal based on expert and statistical analysis of students work.

Finally, we plan to team with other researchers in the EDM field, including the Pittsburgh Science of Learning Center DataShop (Koedinger et al 2008), to connect our methods automatically to large data sets that are currently being collected from a wide variety of domains. We plan not only to use our MDPs to provide hints, but also to give educators a visual tool to explore their problem spaces and understand the "value" of the individual steps in their problems. We believe that our work, along with the future directions we plan, will advance the cause of providing personalized learning to a much broader audience within a more diverse set of learning domains.

#### REFERENCES

Ainsworth, S. and Grimshaw, S. (2004) 'Evaluating the REDEEM authoring tool: can teachers create effective learning environments?', *International Journal of Artificial Intelligence in Education*, Vol. 14, pp.279–312.

Ainsworth, S.E., Major, N., Grimshaw, S.K., Hayes, M., Underwood, J.D., Williams, B. & Wood, D.J. (2003). REDEEM: Simple Intelligent Tutoring Systems From Usable Tools, In *T. Murray, S. Blessing & S.E. Ainsworth (eds). Advanced Tools for Advanced Technology Learning Environments.* pp. 205-232. Amsterdam: Kluwer Academic Publishers.

Ainsworth, S.E., Williams, B.C & Wood, D.J. (2001) Using the REDEEM ITS Authoring Environment in Naval Training. *IEEE International Conference on Advanced Learning Technologies*.

Ainsworth, S.E. Underwood, J.D. & Grimshaw, S.K. (2000) Using an ITS Authoring Tool to Explore Educators' Use of Instructional Strategies. In G. Gauthier, C. Frasson and K. VanLehn (Eds.) *Intelligent Tutoring Systems: Proceedings of the 5th International Conference ITS 2000.* pp 182-191.

Aleven, V., McLaren, B.M., Sewall, J., & Koedinger, K.R. (2009). A new paradigm for intelligent tutoring systems: Example-tracing tutors. *International Journal of Artificial Intelligence in Education*, 19(2), 105-154.

Aleven, V., McLaren, B. M., Sewall, J., & Koedinger, K. (2006). The Cognitive Tutor Authoring Tools (CTAT): Preliminary evaluation of efficiency gains. In M. Ikeda, K. D. Ashley, & T. W. Chan (Eds.), *Proceedings of the 8th International Conference on Intelligent Tutoring Systems* (ITS 2006), (pp. 61-70). Berlin: Springer Verlag.

Aleven, V., McLaren, B., Roll, I., & Koedinger, K. (2004). Toward tutoring help seeking: Applying cognitive modeling to meta-cognitive skills. In J. C. Lester, R. M. Vicari, & F. Paraguaçu (Eds.), *Proc. 7th Intl. Conference on Intelligent Tutoring Systems, ITS 2004* (pp. 227-239). Berlin: Springer Verlag.

Aleven, V., & Koedinger, K. R. (2000). Limitations of Student Control: Do Student Know when they need help? In *G. Gauthier, C. Frasson, & K. VanLehn (Eds.), Proceedings of the 5th International Conference on Intelligent Tutoring Systems,( ITS 2000)* (pp. 292-303). Berlin: Springer Verlag.

Anderson A., Skwarecki, (1986). The Automated Tutoring of Introductory Computer Programming. *Communications of the ACM* 29: pp. 842-849.

Anderson, J. R., Boyle, C. F., & Reiser, B. J. (1985). Intelligent tutoring systems. Science, 228, 456-462.

Anderson, J. (1983). The Architecture of Cognition. Harvard University Press, Cambridge, MA.

Anderson, J. R., Corbett, A. T., Koedinger, K. R., & Pelletier, R. (1995). Cognitive tutors: Lessons learned. *The Journal of the Learning Sciences*, 4, 167-207.

Anderson, J. R., F. G. Conrad, and A. T. Corbett, (1989). Skill Acquisition and the LISP Tutor. *Cognitive Science*, 13, 467-505.

Antal P., Millinghoffer A. (2005). A probabilistic knowledge base using annotated Bayesian network features. *In Proceedings of the 6th International Symposium of Hungarian Researchers on Computational Intelligence*, pages 1–12.

Arroyo, I., Woolf, B. (2005) Inferring learning and attitudes from a Bayesian Network of log file data. In C.K. Looie, G. McCalla, B. Bredeweg, and J. Breuker (eds) *Proceedings of the 12th International Conference on Artificial Intelligence in Education*. Amsterdam: IOS Press. pp 33-40.

Baker, R. (2007). Modeling and understanding students' off-task behavior in Intelligent Tutoring Systems. *CHI 2007 Proceedings*. San Jose, CA, USA.

Baker, R., Corbett, A.T., Aleven, V. (2008) More Accurate Student Modeling through Contextual Estimation of Slip and Guess Probabilities in Bayesian Knowledge Tracing. In E. Aimeur, & B. Woolf (Eds.) *Proceedings of the 9th International Conference on Intelligent Tutoring Systems (ITS 2008)*, pp. 406-415. Berlin, Germany: Springer Verlag.

Bass, E. J. (1998). "Towards an Intelligent Tutoring System for Situation AwarenessTraining in Complex, Dynamic Environments", *In B. Goettl, H.M. Halff, C.L. Redfield, and J.V. Shute (Eds) Proceed-ings of the 4th International Conference on Intelligent Tutoring Systems (ITS1998).* pp. 26-35. Springer., Berlin.

Beck, J., Woolf, B. P., and Beal, C. R. (2000). ADVISOR: A Machine Learning Architecture for Intelligent Tutor Construction. In: 7th National Conference on Artificial intelligence, pp. 552—557. AAAI Press / The MIT Press.

Bouma, W., Fudos, I., Hoffmann, C. M., Cai, J., AND Paige, R. (1995). A geometric constraint solver. Computer Aided Design. 27, 6 (June), 487–501.

Boyan, J., Freitag, D., Joachims, T. (1996). A machine learning architecture for optimizing web search engines. *In AAAI Workshop on Internet Based Information Systems*, August 1996. AAAI Press.

Buchanan, B.G. and Shortliffe, E.H. (eds) (1984). Rule-Based Expert Systems: The MYCIN Experiments of the Stanford Heuristic Programming Project. Reading, MA: Addison-Wesley,.

Burke, L.A. & Hutchins, H.M. (2007) Training transfer: An integrative literature review, *Human Resource Development Review*, 6, 3, 263-296.

Chang, K., Beck, J., Mostow, J., & Corbett, A. (2006). Does Help Help? A Bayes Net Approach to Modeling Tutor Interventions. *Proceedings of the AAAI2006 Workshop on Educational Data Mining*, 21st National Conference on Artificial Intelligence, Boston, MA.

Clancey, W. (1979). Transfer of Rule-Based Expertise through a Tutorial Dialogue. *Intelligent Tutoring Systems*, D. Sleeman and J. Brown. London, Academic Press: 201-225.

Conati, C., Gertner, A., VanLehn, K., and Druzdzel, M. (1997). Online student modeling for coached problem solving using Bayesian networks. *In Proceedings of the Sixth International Conference on User Modeling*, Sardinia, Italy, pages 231-242. User Modeling, Springer-Verlag.

Conati, C. Gertner, A. S. and VanLehn, K. (2002). Using Bayesian Networks to Manage Uncertainty in Student Modeling. In User Model. User-Adapt. Interact, volume 12 (4).

Craig S., D'Mello S., Witherspoon A., & Graesser A, (2007). Emote-Aloud during learning with AutoTutor: Applying the facial action coding system to cognitive-affective states during learning. *Cognition and Emotion*, 22, 777–788.

Croy, M. (1999). Graphic Interface Design and Deductive Proof Construction. Journal of Computers in Mathematics and Science Teaching, 18 (4):371–386.

D'Mello, S.K., Craig, S.D., Witherspoon, A., McDaniel, B., & Graesser, A.C. (2008). Automatic detection of learner's affect from conversational cues. *User Modeling and User-Adapted Interaction*, 18(1-2), 45-80.

Fossati, D., Di Eugenio, B., Ohlsson, S., Brown, c., Chen, L., Cosejo, D. (2009) I learn from you, you learn from me: How to make iList learn from students. In V. Dimitrova, R. Mizoguchi, B. Du Boulay and A. Graesser (Eds.), *Proceedings of the 14th International Conference on Artificial Intelligence in Education (AIED 2009)*. Springer-Verlag.

Fournier-Viger, P., Nkambou, R., Nguifo, E. (2009) Exploiting Partial Problem Spaces Learned from Users' Interactions to Provide Key Tutoring Services in Procedural and Ill-Defined Domains. In V. Dimitrova, R. Mizoguchi, B. Du Boulay and A. Graesser (Eds.), *Proceedings of the 14th International Conference on Artificial Intelligence in Education* (*AIED 2009*). Springer-Verlag.

Graesser, A.C., Person, N.K. and Magliano, J.P., (1995). Collaborative dialogue patterns in naturalistic one-to-one tutoring. *Applied Cognitive Psychology* 9, pp. 495–522.

Haddawy, P. (1994) Generating Bayesian Networks from Probability Logic Knowledge Bases. *In Proceeding of the 10<sup>th</sup> Annual Conference on Uncertainty in Artificial Intelligence (UAI 1994)*. pp 262-269.

Heffernan, N.T. and Koedinger, K.R. (2002). An Intelligent Tutoring System Incorporating a Model of an Experienced Human Tutor. In Intelligent Tutoring Systems, pages 596–608.

Karabenick, S. A. (Ed.) (1998). Strategic help seeking. <u>Implications for learning and teaching</u>. Mahwah: Erlbaum.

Koedinger, K., Cunningham, K., Skogsholm A., and Leber, B. (2008). An open repository and analysis tools for fine-grained, longitudinal learner data. In R. Baker, T. Barnes, J. Beck (Eds.) *Proceedings of the 1<sup>st</sup> International Conference on Educational Data Mining (EDM 2008)*, pp. 157-166. Montreal, Canada.

Koedinger, K. R., Aleven, V., Heffernan. T., McLaren, B. & Hockenberry, M. (2004). Opening the door to non-programmers: Authoring intelligent tutor behavior by demonstration. *In Proceedings of the 7th Intelligent Tutoring Systems Conference*, pp. 162-173.

Koedinger, K. R., Anderson, J.R., Hadley, W.H., & Mark, M. A. (1997). Intelligent tutoring goes to school in the big city. *International Journal of Artificial Intelligence in Education*, 8, 30-43.

Koedinger, K. R., & Sueker, E. L. F. (1996). PAT goes to college: Evaluating a cognitive tutor for developmental mathematics. In Proceedings of the Second International Conference on the Learning Sciences, (pp. 180-187). Charlottesville, VA: Association for the Advancement of Computing in Education.

Koedinger, K., and Anderson, J. (1995). Intelligent tutoring goes to the big city. Proc. of the International Conference on Artificial Intelligence in Education, Jim Greer (Ed). AACE: Charlottesville, VA pp. 421-428.

Landauer, T. K., Foltz, P. W., and Laham, D. (1998). Introduction to Latent Semantic Analysis. *Discourse Processes*, 25, 259-284.

Lynch, C., Ashley, K., Aleven, V., & Pinkwart, N. (2006). Defining Ill-Defined Domains; A literature survey. In V. Aleven, K. Ashley, C. Lynch, & N. Pinkwart (Eds.), *Proceedings of the Workshop on Intelligent Tutoring Systems for Ill-Defined Domains at the 8th International Conference on Intelligent Tutoring Systems* (p. 1-10).

Matsuda, N., & VanLehn, K. (2004). GRAMY: A geometry theorem prover capable of construction. *Journal of Automated Reasoning*, 32(1), 3-33.

Matsuda, N., Cohen, W. W., Sewall, J., Lacerda, G., & Koedinger, K. R. (2007). Predicting students performance with SimStudent that learns cognitive skills from observation. In R. Luckin, K. R. Koedinger & J. Greer (Eds.), Proceedings of the international conference on Artificial Intelligence in Education (pp. 467-476). Amsterdam, Netherlands: IOS Press.

McCune, W. and Shumsky, O. (2000) "Ivy: A Preprocessor and Proof Checker for Firstorder Logic". Chapter 16 in Computer-Aided Reasoning: ACL2 Case Studies (ed. M. Kaufmann, P. Manolios, and J Moore), Kluwer Academic Publishers.

McLaren, B., Koedinger, K., Schneider, M., Harrer, A., & Bollen, L. (2004). Bootstrapping Novice Data: Semi-automated tutor authoring using student log files, In Proc. Workshop on Analyzing Student-Tutor Interaction Logs to Improve Educational Outcomes, *In Proceedings of the 7th Intl. Conf. Intelligent Tutoring Systems (ITS-2004)* pp199-207.

McKendree, J. (1990). Effective Feedback Content for Tutoring Complex Skills. *Human-Computer Interaction* 5(4), pp. 381—413. Lawrence Earlbaum.

Merceron, A. and Yacef, K. (2005). Educational Data Mining: a Case Study. *In 12th International Conference on Artificial Intelligence in Education (AIED 2005)*, IOS Press.

Mitrovic, A., Martin, B., Suraweera, P. (2007). Constraint-based tutors: past, present and future. *IEEE Intelligent Systems, special issue on Intelligent Educational Systems*, vol. 22, no. 4, pp. 38-45.

Mitrovic, A., Suraweera, P., Martin, B., Zakharov, K., Milik, N., Holland, J. (2006). Authoring constraint-based tutors in ASPIRE. M. Ikeda, K. Ashley, and T.-W. Chan (Eds.) *Proceedings of the 8th International Conference on Intelligent Tutoring Systems* (*ITS 2006*), LNCS 4053, pp. 41-50.

Mitrovic, A., Koedinger, K. & Martin, B. (2003). A comparative analysis of cognitive tutoring and constraint-based modeling. *User Modeling*. pp 313-322.

Mitrovic, A., Martin, B., (2002). Evaluating the Effects of Open Student Models on Learning. *Second International Conference on Adaptive Hypermedia and Adaptive Web-Based Systems*. Berlin, Springer-Verlag: 296-305.

Mitrovic, A., Ohlsson, S. (1999). Evaluation of a Constraint-Based Tutor for Database Language. *International Journal of Artificial Intelligence in Education* 11(2): pp 238-256.

Molnar, A. (1990). Computers in Education: A Historical Perspective of the Unfinished Task. *T.H.E. Journal* 18 (4).

Mostow, J., Beck, J. (2007). When the Rubber Meets the Road: Lessons from the In-School Adventures of an Automated Reading Tutor that Listens. In B. Schneider & S.-K. McDonald (Eds.), *Conceptualizing Scale-Up: Multidisciplinary Perspectives* (Vol. 2, pp. 183-200). Lanham, MD: Rowman & Littlefield. Murphy, K., (2002). Dynamic Bayesian Networks: Representation, Inference and Learning. PhD thesis, UC Berkeley, Computer Science Division.

Murray, T. (1999). Authoring intelligent tutoring systems: An analysis of the state of the art. *Intl. J. Artificial Intelligence in Education*, pp10: 98-129.

Newell, Shaw and Simon (1957). "Empirical Explorations with the Logic Theory Machine", Allen Newell, J. C. Shaw, Herbert Simon, *Proceedings of the Western Joint Computer Conference 15*. pp. 218-329.

Nkambou, R., Mephu Nguifo, E., Fournier-Viger, P.(2008) Using Knowledge Discovery Techniques to Support Tutoring in an Ill-Defined Domain. In *E. Aimeur, & B. Woolf (Eds.) Intelligent Tutoring Systems (ITS 2008)*, pp. 395-405. Berlin: Springer Verlag.

Ohlsson, S. (1994). Constraint-Based Student Modeling. Student Modeling: The Key to Individualized Knowledge Based Instruction. JE Greer and G. McCalla: pp167-189.

Pavlik, P. I., Jr., & Anderson, J. R. (2004). An ACT-R model of memory applied to finding the optimal schedule of practice. *In Proceedings of the sixth International Conference on Cognitive Modeling* (pp. 376-377). Pittsburgh, PA: Carnegie Mellon University/University of Pittsburgh.

Rabiner. L. (1989). A tutorial on hidden markov models and selected applications in speech recognition. *Proceedings of IEEE*, pp. 257-286.

Ringenberg, M., VanLehn, K., (2006). "Scaffolding Problem Solving with Annotated Worked-Out Examples to Promote Deep Learning." In *Intelligent Tutoring Systems: Eighth International Conference (ITS 2006), Jhongli*, Taiwan. Springer-Verlag Lecture Notes in Computer Science.

Russell, S. and Norvig, P. (1995). Artificial Intelligence: A Modern Approach, Prentice Hall, Englewood Cliffs, NJ.

Salden, R., Aleven, V., Renkl, A., & Schwonke, R. (2008). Worked examples and tutored problem solving: redundant or synergistic forms of support? In C. Schunn (Ed.) *Proceedings of the 30th Annual Meeting of the Cognitive Science Society, CogSci 2008* (pp. 659-664). New York, NY: Lawrence Earlbaum.

Santos, E., Jr., & Santos, E. (1996) Bayesian Knowledge-bases. *Technical report AFIT/EN/TR96-05*, Department of Electrical and Computer Engineering, Air Force Institute of Technology.

Scheines, R., & Sieg, W. (1994). Computer environments for proof construction. *Interactive Learning Environments*, 4(2), 159-169.

Shute, V. J. (2008). Focus on formative feedback. *Review of Educational Research*, 78(1),153-189.

Sieg, W. (2007). The AProS project: Strategic thinking & computational logic. *Logic Journal of the IGPL*, 15(4):359–368.

Suppes, P. (1982). Future educational uses of interactive theorem proving. *University-Level Computer-Assisted Instruction at Stanford: 1968-1980.* Stanford Institute for Mathematical Studies in the Social Sciences: 339-430.

Sutton, S. and Barto, A.(1998). Reinforcement Learning: An Introduction. Cambridge: MIT Press,

Taatgen, N.A. & Anderson, J.R. (2008). *ACT-R*. In R. Sun (ed.), Constraints in Cognitive Architectures. Cambridge University Press, pp 170-185.

VanLehn, K. (2006). The behavior of tutoring systems, *International Journal of Artificial Intelligence in Education*, 16, pp: 227-265.

Vygotsky, L. (1986). Thought and language. Cambridge, MA: MIT Press.

### APPENDIX A: DERIVED PUBLICATIONS

The following works were published by the author in conjunction with research in

this thesis.

Barnes, T., Stamper, J. (2008). Toward Automatic Hint Generation for Logic Proof Tutoring Using Historical Student Data. *In E. Aimeur, & B. Woolf (Eds.) Proceedings of the 9th International Conference on Intelligent Tutoring Systems (ITS 2008)*, pp. 373-382. Berlin, Germany: Springer Verlag.

Barnes, T., Stamper, J., Croy, M., Lehman, L. (2008). A Pilot Study on Logic Proof Tutoring Using Hints Generated from Historical Student Data. In R. Baker, T. Barnes, J. Beck (Eds.) *Proceedings of the 1<sup>st</sup> International Conference on Educational Data Mining (EDM 2008)*, pp. 197-201. Montreal, Canada.

Barnes, T., Stamper, J. (2007). Toward the extraction of production rules for solving logic proofs. In C. Heiner, T. Barnes, & N. Heffernan (Eds.) *Proceedings of the 13th International Conference on Artificial Intelligence in Education, Educational Data Mining Workshop (AIED2007)*, pp. 11-20. Los Angeles, CA.

Barnes, T., Stamper, J., Madhyastha (2006). T. Comparative Analysis of Concept Derivation Using the Q-matrix Method and Facets. In J. Beck and T. Barnes (Eds.) *Proceedings of the AAAI 21th National Conference on Artificial Intelligence Educational Data Mining Workshop (AAAI2006)*, pp. 21-30. Menlo Park, CA: AAAI Press.

Croy, M., Barnes, T., and Stamper, J. (2008). Towards an Intelligent Tutoring System for Propositional Proof Construction. In A. Briggle, K. Waelbers, & E. Brey (Eds.) *Current Issues in Computing and Philosophy*, IOS Press: Amsterdam, Netherlands.

Stamper, J., Barnes, T. (2009). An Unsupervised, Frequency-based Metric for Selecting Hints in an MDP-based Tutor. In Barnes, T., Desmarais, M., Romero, C., & Ventura, S. (Eds.) *Educational Data Mining 2009: 2nd International Conference on Educational Data Mining, Proceedings.* pp. 180-189.Cordoba, Spain. July 1-3, 2009.

Stamper, J., Barnes, T. (2009). Utility in hint generation: Selection of hints from a corpus of student work. In V. Dimitrova, R. Mizoguchi, B. Du Boulay and A. Graesser (Eds.), *Proceedings of the 13th International Conference on Artificial Intelligence in Education (AIED 2009).* Brighton, England: IOS Press.

Stamper, J., Barnes, T. (2008). The Hint Factory: Automatic Generation of Contextualized Help for Existing Computer Aided Instruction. In G. Gouarderes, & R.M. Vicari (Eds.) *Proceedings of the 9<sup>th</sup> International Conference on Intelligent Tutoring Systems Young Researchers Track*, pp. 71-78. Montreal, Canada. Stamper, J., Barnes, T., Croy, M., Lehmann, L. (2008). The Validity of Providing Automated Hints in an ITS Using a MDP. In Proceedings *of the 23<sup>nd</sup> AAAI Conference on Artificial Intelligence (AAAI 2008)*, pp. 1830-1831. Menlo Park, CA: AAAI Press.

Stamper, J., Barnes, T., Croy, M. (2007). Extracting Student Models for Intelligent Tutoring Systems. In Proceedings of the 22<sup>nd</sup> AAAI Conference on Artificial Intelligence (AAAI 2007), pp. 1900-1901. Menlo Park, CA: AAAI Press.

Stamper, J. (2007). Automating the Generation of Student Models for Intelligent Tutoring Systems. In R. Luckin, K. Koedinger, & J. Greer (Eds.), *Proceedings of the 13th International Conference on Artificial Intelligence in Education (AIED 2007).* pp. 701-702. Amsterdam, the Netherlands: IOS Press.

Stamper, J. (2006). Automating the Generation of Production Rules for Intelligent Tutoring Systems. *In Proceedings of the 9th International Conference on Interactive Computer Aided Learning (ICL2006)*, Kassel University Press.

## APPENDIX B: PROBLEM DESCRIPTIONS AND SYMBOL NOTATION

Many different forms of notation exist in logic. In this research we use a symbol notation. The notation and English equivalents can be seen in Figure A.1.

Symbol	English	Symbolic Example	English Example
~	Not	~A	Not A
>	If/Then	A>B	If A then B
V	Or	AvB	A or B
&	And	A&B	A and B
=	Implies	A=B	A Implies B

Table A.1. Symbol notation and English Eqivalents

As described in the main chapters, the logic proof problems in this research are from two different computer aided instruction used to teach logic. The NCSU proof tutor is a text based system where students are given a list of premises and a conclusion. The students input new statements and actions along with justifications of each line. A list of the NCSU problem set can be seen in A.2 and a list of the actions available for use in the NCSU problem set can be seen in A.3.

Table A.2. Problem Descriptions for NCSU Dataset

Problem	Givens	Conclusion	
1	A>B, C>D, ~(A>D)	B&~C	
2	A>B, ~C>D, ~Bv~D	A>C	
3	(BvA)>C	A>(B>C)	
4	Av(B>C), BvC, C>A	A	

Action	Description	Number Used in Tutor
ACTION	Description	Hypothetical
1	$[(p \rightarrow q) \ \land \ (q \rightarrow r)] \Rightarrow (p \rightarrow r)$	Syllogism
2	$[(p \lor q) \land \neg p] \Rightarrow q$	Disjunctive Syllogism
3	$[p \land (p  ightarrow q)]  ightarrow q$	Modus Ponens
4	$[(p  ightarrow q) \land \neg q]  ightarrow \neg p$	Modus Tollens
5	$(p \rightarrow 0) \Rightarrow \neg p$	Absurdity
6	$(p\wedgeq){\Rightarrow}p$	Simplification
7	$[(p \rightarrow q) \land (r \rightarrow s)] \Rightarrow [(p \lor r) \rightarrow (q \lor s)]$	Constructive Dilemma (∨)
8	$[(p \rightarrow q) \land (r \rightarrow s)] \Rightarrow [(p \land r) \rightarrow (q \land s)]$	Constructive Dilemma (∧)
9	$p \Rightarrow (p  \lor  q)$	Addition
10	$[p\wedgeq]$ $ ightarrow$ $(p\wedgeq)$	Conjunction
11	$\neg \neg p \Leftrightarrow p$	Double Negation
12	$(p ~\lor~ q) \Leftrightarrow (q ~\lor~ p)$	Commutative Laws
13	$(p \land q) \Leftrightarrow (q \land p)$	Commutative Laws
14	$[(p\veeq)\veer] \Leftrightarrow [p\vee(q\veer)]$	Associative Laws
15	$[(p\wedgeq)\wedger] \Leftrightarrow [p\wedge(q\wedger)]$	Associative Laws
16	$[p \lor (q \land r)] \Leftrightarrow [(p \lor q) \land (p \lor r)]$	Distributive Laws
17	$[p \land (q \lor r)] \Leftrightarrow [(p \land q) \lor (p \land r)]$	Distributive Laws
18	$(p ~\lor~ p) \Leftrightarrow p$	Idempotent Laws
19	$(p  \land  p) \Leftrightarrow p$	Idempotent Laws
20	(p $\lor$ 0) $\Leftrightarrow$ p	Idempotent Laws
21	$(p \lor 1) \Leftrightarrow 1$	Idempotent Laws
22	$(p\wedge0) \Leftrightarrow 0$	Identity Laws
23	$(p \land 1) \Leftrightarrow p$	Identity Laws
24	$(p \rightarrow p) \Leftrightarrow 1$	Identity Laws
25	$(p \lor \neg p) \Leftrightarrow 1$	Tautology
26	$(p \land \negp) \Leftrightarrow 0$	Contradiction
27	$ eg(p \lor q) \Leftrightarrow (\neg p \land \neg q)$	DeMorgans
28	$\neg(p\wedgeq) \Leftrightarrow (\negp\vee\negq)$	DeMorgans
29	$(p \rightarrow q) \Leftrightarrow (\neg q \rightarrow \neg p)$	Contrapositive
30	$(p  ightarrow q) \Leftrightarrow (\neg p \ \lor \ q)$	Contrapositive
31	$(p  ightarrow q) \Leftrightarrow  ightarrow (p \ \land \  ightarrow q)$	Implication
32	$[(p \to r) \ \land \ (q \to r)] \Leftrightarrow [(p \ \lor \ q) \to r]$	Implication
33	$[(p \to q) \ \land \ (p \to r)] \Leftrightarrow [p \to (q \ \land \ r)]$	Implication

Table A.3. Actions in NCSU Proof Tutor

The Deep Thought tutor has a graphical interface which was described in detail in chapter 3. This tutor can be set to display the problems using the symbol or English notation. The default is set based on the instructor preference, although students can change the notation type at the beginning of a problem. The problems used in this research from Deep Thought can be seen in A.4, and a list of actions available in Deep Thought can be seen in A.5.

Problem	Givens	Conclusion
1-1	A>(B&C), AvD, ~D&E	В
1-2	(FvG)>H, IvF, ~I&J	Н
1-4	(~T&S)>~R, ~T, (~QvP)>S, Q>T	~RvN
1-5	Z>(~Y>X), Z&~W, Wv(T>S), ~YvT	XvS
3-2	(A>~B)vC, ~C,DvB	~D>~A
3-5	K>M, Z>R, ~(K>R)	M&~Z
3-6	~(T&L), ~T>~N, ~(EvT)	~N
3-8	Y=P, ~Y>~C, ~P=~C	Y>C

Table A.4. Problem Descriptions for DT Dataset

Table A.5. Actions available for DT Dataset	
---	--

Action	Description
MP	Modus Ponens
MT	Modus Tollens
DS	Disjunctive Syllogism
HS	Hypothetical Syllogism
ADD	Addition
SIMP	Simplification
CONJ	Conjunction
CD	Constructive Dilema
DN	Double Negation
DEM	Demorgan's
IMPL	Implication
TRANS	Transitive
COM	Communication
ASSOC	Association
DIST	Distribution
ABS	Absorption
EXP	Exportation
TAUT	Tautology

## APPENDIX C: GENERATED MARKOV GRAPHS

The following is an example Markov Descision Processes created for the research from the NCSU data set problem number 1. Additional MDPs are available from the author who can be contacted at john@stamper.org.

State: S1	a>b,c>d,-(a>d)			
	Action: 1	To State: 769	Prob: 0.169204737732657	Times: 1
	Action: 1	To State: 653	Prob: 0.169204737732657	Times: 1
	Action: 1	To State: 603	Prob: 0.169204737732657	Times: 1
	Action: 1	To State: 537	Prob: 0.169204737732657	Times: 1
	Action: 1	To State: 467	Prob: 0.169204737732657	Times: 1
	Action: 1	To State: 325	Prob: 0.169204737732657	Times: 1
	Action: 1	To State: 122	Prob: 0.169204737732657	Times: 1
	Action: 1	To State: 114	Prob: 0.169204737732657	Times: 1
	Action: 1	To State: 113	Prob: 1.52284263959391	Times: 9
	Action: 2	To State: 571	Prob: 0.169204737732657	Times: 1
	Action: 2	To State: 311	Prob: 0.169204737732657	Times: 1
	Action: 2	To State: 33	Prob: 0.169204737732657	Times: 1
	Action: 3	To State: 811	Prob: 0.169204737732657	Times: 1
	Action: 3	To State: 785	Prob: 0.169204737732657	Times: 1
	Action: 3	To State: 783	Prob: 0.169204737732657	Times: 1
	Action: 3	To State: 573	Prob: 0.169204737732657	Times: 1
	Action: 3	To State: 528	Prob: 0.676818950930626	Times: 4
	Action: 3	To State: 466	Prob: 0.169204737732657	Times: 1
	Action: 3	To State: 462	Prob: 0.169204737732657	Times: 1
	Action: 3	To State: 303	Prob: 0.169204737732657	Times: 1
	Action: 3	To State: 236	Prob: 0.50761421319797	Times: 3
	Action: 4	To State: 570	Prob: 0.169204737732657	Times: 1
	Action: 4	To State: 569	Prob: 0.169204737732657	Times: 1
	Action: 4	To State: 529	Prob: 0.338409475465313	Times: 2
	Action: 4	To State: 33	Prob: 0.169204737732657	Times: 1
	Action: 5	To State: 770	Prob: 0.169204737732657	Times: 1
	Action: 5	To State: 149	Prob: 0.169204737732657	Times: 1
	Action: 7	To State: 588	Prob: 0.169204737732657	Times: 1
	Action: 7	To State: 402	Prob: 0.846023688663283	Times: 5
	Action: 7	To State: 330	Prob: 0.169204737732657	Times: 1
	Action: 7	To State: 150	Prob: 0.676818950930626	Times: 4
	Action: 8	To State: 331	Prob: 0.50761421319797	Times: 3
				Times:
	Action: 8	To State: 72	Prob: 1.69204737732657	10
	Action: 9	To State: 615	Prob: 0.169204737732657	Times: 1
	Action: 10	To State: 527	Prob: 0.169204737732657	Times: 1
	Action: 27	To State: 180	Prob: 1.01522842639594	Times: 6
	Action: 27	To State: 108	Prob: 0.169204737732657	Times: 1
	Action: 28	To State: 290	Prob: 0.676818950930626	Times: 4

Action: 29	To State: 761	Prob: 0.169204737732657	Times: 1
Action: 29	To State: 672	Prob: 0.169204737732657	Times: 1
Action: 29	To State: 362	Prob: 0.169204737732657	Times: 1
Action: 29	To State: 252	Prob: 0.676818950930626	Times: 4
Action: 29	To State: 246	Prob: 1.35363790186125	Times: 8
			Times:
Action: 29	To State: 53	Prob: 2.7072758037225	16
			Times:
Action: 29	To State: 19	Prob: 1.86125211505922	11
Action: 30	To State: 826	Prob: 0.169204737732657	Times: 1
Action: 30	To State: 807	Prob: 0.169204737732657	Times: 1
Action: 30	To State: 705	Prob: 0.169204737732657	Times: 1
Action: 30	To State: 694	Prob: 0.338409475465313	Times: 2
Action: 30	To State: 658	Prob: 0.338409475465313	Times: 2
Action: 30	To State: 583	Prob: 0.338409475465313	Times: 2
Action: 30	To State: 564	Prob: 0.169204737732657	Times: 1
Action: 30	To State: 543	Prob: 0.338409475465313	Times: 2
Action: 30	To State: 540	Prob: 0.338409475465313	Times: 2
Action: 30	To State: 536	Prob: 0.676818950930626	Times: 4
Action: 30	To State: 494	Prob: 0.676818950930626	Times: 4
Action: 30	To State: 239	Prob: 1.01522842639594	Times: 6
			Times:
Action: 30	To State: 236	Prob: 1.86125211505922	11
Action: 30	To State: 191	Prob: 0.338409475465313	Times: 2
Action: 30	To State: 148	Prob: 0.169204737732657	Times: 1
Action: 30	To State: 128	Prob: 0.50761421319797	Times: 3
Action: 30	To State: 81	Prob: 0.169204737732657	Times: 1 Times:
Action: 30	To State: 34	Prob: 1.69204737732657	10
Action: 30	To State: 33	Prob: 0.676818950930626	Times: 4
			Times:
Action: 30	To State: 7	Prob: 14.2131979695431	84
			Times:
Action: 30	To State: 2	Prob: 38.917089678511	230
Action: 31	To State: 784	Prob: 0.169204737732657	Times: 1
Action: 31	To State: 716	Prob: 0.169204737732657	Times: 1
Action: 31	To State: 468	Prob: 0.169204737732657	Times: 1
Action: 31	To State: 345	Prob: 0.338409475465313	Times: 2
Action: 31	To State: 302	Prob: 0.169204737732657	Times: 1
Action: 31	To State: 281	Prob: 0.169204737732657	Times: 1
Action: 31	To State: 280	Prob: 0.169204737732657	Times: 1
Action: 31	To State: 210	Prob: 1.69204737732657	Times: 10
Action: 31	To State: 143		Times: 5
ACTION: 31	10 State. 143	Prob: 0.846023688663283	Times: 5
Action: 31	To State: 115	Prob: 4.23011844331641	25
Action: 31	To State: 85	Prob: 0.338409475465313	Times: 2
Action: 31	To State: 40	Prob: 0.169204737732657	Times: 2
		1105.0.105204707752037	Times:
Action: 31	To State: 16	Prob: 7.27580372250423	43
Action: 32	To State: 753	Prob: 0.169204737732657	Times: 1
Action: 32	To State: 210	Prob: 0.169204737732657	Times: 1
-			

	Action: 37	To State: 535	Prob: 0.169204737732657	Times: 1	
State: S2	a>b,c>d,-(a>d),-(-a+d)				
	Action: 1	To State: 126	Prob: 0.3690036900369	Times: 1	
	Action: 2	To State: 126	Prob: 0.3690036900369	Times: 1	
	Action: 3	To State: 501	Prob: 0.3690036900369	Times: 1	
	Action: 3	To State: 266	Prob: 0.738007380073801	Times: 2	
	Action: 27	To State: 636	Prob: 0.3690036900369	Times: 1	
	Action: 27	To State: 541	Prob: 0.3690036900369	Times: 1	
	Action: 27	To State: 484	Prob: 0.3690036900369	Times: 1	
	Action: 27	To State: 475	Prob: 1.1070110701107	Times: 3	
	Action: 27	To State: 127	Prob: 1.4760147601476	Times: 4	
				Times:	
	Action: 27	To State: 71	Prob: 5.16605166051661	14	
	Action: 27	To State: 51	Prob: 0.738007380073801	Times: 2	
				Times:	
	Action: 27	To State: 3	Prob: 71.5867158671587	194	
			<b>_</b>	Times:	
	Action: 28	To State: 3	Prob: 14.0221402214022	38	
	Action: 29	To State: 710	Prob: 0.3690036900369	Times: 1	
	Action: 29	To State: 3	Prob: 0.738007380073801	Times: 2	
	Action: 30	To State: 616	Prob: 0.3690036900369	Times: 1	
	Action: 30	To State: 64	Prob: 1.1070110701107	Times: 3	
	Action: 31	To State: 794	Prob: 0.3690036900369	Times: 1	
State: S3	a>b,c>d,-(a>d),-(-a	+d) a*-d			
olulo. oo	Action: 1	To State: 504	Prob: 0.304878048780488	Times: 1	
	Action: 1	To State: 502	Prob: 0.609756097560976	Times: 2	
	Action: 1	To State: 26	Prob: 0.609756097560976	Times: 2	
	Action: 2	To State: 27	Prob: 0.304878048780488	Times: 1	
	Action: 3	To State: 611	Prob: 0.609756097560976	Times: 2	
	Action: 3	To State: 399	Prob: 1.52439024390244	Times: 5	
	Action: 3	To State: 183	Prob: 0.609756097560976	Times: 2	
				Times:	
	Action: 3	To State: 27	Prob: 15.2439024390244	50	
				Times:	
	Action: 3	To State: 4	Prob: 43.5975609756098	143	
	Action: 4	To State: 610	Prob: 1.21951219512195	Times: 4	
	Action: 4	To State: 182	Prob: 0.609756097560976	Times: 2	
	A A	<b>T</b> 0: : : : <b>-</b> :		Times:	
	Action: 4	To State: 171	Prob: 9.14634146341463	30 Timooi	
	Action: 4	To State: 170	Prob: 5.18292682926829	Times: 17	
	Action: 4	To State: 27	Prob: 0.609756097560976	Times: 2	
	Action: 5	To State: 399	Prob: 0.304878048780488	Times: 2	
	Action: 7	To State: 26	Prob: 0.609756097560976	Times: 2	
	Action: 8	To State: 164	Prob: 1.21951219512195	Times: 2	
	Action: 10	To State: 508	Prob: 0.609756097560976	Times: 4	
	Action: 27	To State: 182	Prob: 0.304878048780488	Times: 2	
	Action: 27	To State: 26	Prob: 0.304878048780488	Times: 1	
		10 State. 20	1100.0.0040/0040/00400	Times: T	
	Action: 29	To State: 91	Prob: 3.35365853658537	11	

	Action: 30	To State: 685	Prob: 0.609756097560976	Times: 2
	Action: 30	To State: 605	Prob: 0.304878048780488	Times: 1
	Action: 30	To State: 6	Prob: 0.304878048780488	Times: 1
	Action: 30	To State: 269	Prob: 0.304878048780488	Times: 1
				Times:
	Action: 30	To State: 173	Prob: 4.57317073170732	15
				Times:
	Action: 30	To State: 140	Prob: 3.65853658536585	12
	Action: 31	To State: 782	Prob: 0.304878048780488	Times: 1
	Action: 31	To State: 709	Prob: 0.304878048780488	Times: 1
	Action: 31	To State: 469	Prob: 0.304878048780488	Times: 1
	Action: 31	To State: 332	Prob: 0.609756097560976	Times: 2
	Action: 31	To State: 268	Prob: 0.914634146341463	Times: 3
	Action: 31	To State: 49	Prob: 0.304878048780488	Times: 1
	Action: 32	To State: 27	Prob: 0.304878048780488	Times: 1
	Action: 33	To State: 163	Prob: 0.304878048780488	Times: 1
Chatas C.4		. d) o* d b		
State: S4	a>b,c>d,-(a>d),-(-a	,	Droh: 0 50051050001407	Timeer 1
	Action: 2	To State: 52	Prob: 0.50251256281407	Times: 1
	Action: 3	To State: 52	Prob: 2.01005025125628	Times: 4 Times:
	Action: 4	To State: 52	Prob: 16.5829145728643	33
	Action: 4		1105.10.3023143720045	Times:
	Action: 4	To State: 5	Prob: 52.2613065326633	104
	Action: 5	To State: 28	Prob: 0.50251256281407	Times: 1
	Action: 10	To State: 400	Prob: 1.50753768844221	Times: 3
	Action: 29	To State: 405	Prob: 1.00502512562814	Times: 2
				Times:
	Action: 29	To State: 119	Prob: 11.0552763819095	22
	Action: 29	To State: 118	Prob: 3.51758793969849	Times: 7
		<b>T</b> 01 1 <b>F</b> 0		Times:
	Action: 29	To State: 52	Prob: 6.03015075376884	12
	Action: 30	To State: 198	Prob: 5.0251256281407	Times: 10
		10 01010. 100	1100.0.0201200201407	10
State: S5	a>b,c>d,-(a>d),-(-a	+d),a*-d,b,-c		
	Action: 2	To State: 408	Prob: 0.854700854700855	Times: 1
	Action: 10	To State: 631	Prob: 0.854700854700855	Times: 1
	Action: 10	To State: 403	Prob: 0.854700854700855	Times: 1
	Action: 10	To State: 274	Prob: 7.69230769230769	Times: 9
				Times:
	Action: 10	To State: 6	Prob: 89.7435897435898	105
0 0.0	1 *			
State: S6	b*-c	To Olate Ood	D	<b>T</b> '
	Action: 10	To State: 361	Prob: 9.09090909090909	Times: 1
	Action: 10	To State: 356	Prob: 18.1818181818182	Times: 2
	Action: 10	To State: 6	Prob: 72.7272727272727	Times: 8
	a>b,c>d,-(a>d),-			
State: S7	a+b			
	Action: 2	To State: 601	Prob: 2.08333333333333333	Times: 2
	Action: 27	To State: 376	Prob: 1.041666666666667	Times: 1

	Action: 28	To State: 377	Prob: 1.04166666666666	Times: 1
	Action: 29	To State: 627	Prob: 1.041666666666667	Times: 1
	Action: 30	To State: 745	Prob: 2.083333333333333	Times: 2
	Action: 30	To State: 563	Prob: 1.041666666666667	Times: 1
	Action: 30	To State: 559	Prob: 1.041666666666667	Times: 1
	Action: 30	To State: 558	Prob: 1.041666666666667	Times: 1
	Action: 30	To State: 275	Prob: 1.041666666666667	Times: 1
	Action: 30	To State: 137	Prob: 3.125	Times: 3
	Action: 30	To State: 123	Prob: 2.0833333333333333	Times: 2
				Times:
	Action: 30	To State: 43	Prob: 13.5416666666667	13
	Action: 30	To State: 42	Prob: 1.04166666666667	Times: 1
	Action: 30	To State: 41	Prob: 1.041666666666667	Times: 1
	Actions 20	To Chokey 0	Drob. CE COE	Times:
	Action: 30	To State: 8	Prob: 65.625	63 Timooy 0
	Action: 31	To State: 291	Prob: 2.0833333333333333	Times: 2
State: S8	a>b,c>d,-(a>d),-a+b,	,-c+d		
	Action: 3	To State: 435	Prob: 1.3333333333333333	Times: 1
	Action: 4	To State: 827	Prob: 1.3333333333333333	Times: 1
	Action: 10	To State: 655	Prob: 1.3333333333333333	Times: 1
	Action: 10	To State: 654	Prob: 1.3333333333333333	Times: 1
	Action: 27	To State: 168	Prob: 1.3333333333333333	Times: 1
	Action: 28	To State: 353	Prob: 1.3333333333333333	Times: 1
	Action: 29	To State: 436	Prob: 2.666666666666667	Times: 2
	Action: 29	To State: 168	Prob: 1.3333333333333333	Times: 1
	Action: 30	To State: 516	Prob: 1.3333333333333333	Times: 1
	Action: 30	To State: 31	Prob: 1.3333333333333333	Times: 1
	Action: 30	To State: 30	Prob: 1.3333333333333333	Times: 1
	Action: 30	To State: 29	Prob: 1.33333333333333333	Times: 1 Times:
	Action: 30	To State: 10	Prob: 70.66666666666667	53
	Action: 30	To State: 9	Prob: 4	Times: 3
	Action: 31	To State: 641	Prob: 2.66666666666666	Times: 2
	Action: 31	To State: 213	Prob: 5.3333333333333333	Times: 4
State: S9	a>b,c>d,-(a>d),-a+b,	,-c+d,-(-a+b) 0		
State: S10	a>b,c>d,-(a>d),-a+b,	,-c+d,-(-a+d)		
	Action: 1	To State: 728	Prob: 1.58730158730159	Times: 1
	Action: 27	To State: 354	Prob: 3.17460317460317	Times: 2
	Action: 27	To State: 129	Prob: 7.93650793650794	Times: 5
				Times:
	Action: 27	To State: 12	Prob: 76.1904761904762	48
	Action: 27	To State: 11	Prob: 6.34920634920635	Times: 4
	Action: 28	To State: 12	Prob: 4.76190476190476	Times: 3
State: S11	a>b,c>d,-(a>d),-a+b,	,-c+d,-(-a+d),a*-d 0		
State: S12	a>b,c>d,-(a>d),-a+b,			<b>-</b> : :
	Action: 1	To State: 228	Prob: 1.26582278481013	Times: 1

Action: 1	To State: 227	Prob: 1.26582278481013	Times: 1
Action: 1	To State: 226	Prob: 1.26582278481013	Times: 1
Action: 1	To State: 130	Prob: 2.53164556962025	Times: 2
Action: 2	To State: 138	Prob: 8.86075949367089	Times: 7
Action: 2	To State: 124	Prob: 8.86075949367089	Times: 7 Times:
Action: 2	To State: 14	Prob: 20.253164556962	16 Times:
Action: 2	To State: 13	Prob: 20.253164556962	16 Times:
Action: 3	To State: 14	Prob: 12.6582278481013	10
Action: 4	To State: 167	Prob: 1.26582278481013	Times: 1
Action: 5	To State: 758	Prob: 1.26582278481013	Times: 1
Action: 7	To State: 131	Prob: 1.26582278481013	Times: 1
Action: 8	To State: 258	Prob: 1.26582278481013	Times: 1
Action: 8	To State: 257	Prob: 1.26582278481013	Times: 1
Action: 8	To State: 13	Prob: 1.26582278481013	Times: 1
Action: 9	To State: 125	Prob: 1.26582278481013	Times: 1
Action: 10	To State: 6	Prob: 1.26582278481013	Times: 1
Action: 10	To State: 470	Prob: 2.53164556962025	Times: 2
Action: 27	To State: 758	Prob: 2.53164556962025	Times: 2
Action: 27	To State: 169	Prob: 2.53164556962025	Times: 2
Action: 27	To State: 155	Prob: 1.26582278481013	Times: 1
Action: 27	To State: 154	Prob: 1.26582278481013	Times: 1
Action: 29	To State: 471	Prob: 1.26582278481013	Times: 1
Action: 31	To State: 156	Prob: 1.26582278481013	Times: 1

State: S13 a>b,c>d,-(a>d),-a+b,-c+d,-(-a+d),a\*-d,b 0

State: S14 a>b,c>d,-(a>d),-a+b,-c+d,-(-a+d),a\*-d,b

	a>0,0>0,-(a>0),-a+1	J,-0+0,-(-a+0),a -0,i		Times:
	Action: 2	To State: 15	Prob: 51.6129032258064	16
	Action: 3	To State: 15	Prob: 3.2258064516129	Times: 1
	Action: 4	To State: 719	Prob: 3.2258064516129	Times: 1
	Action: 4	To State: 718	Prob: 3.2258064516129	Times: 1
	Action: 4	To State: 240	Prob: 9.67741935483871	Times: 3
	Action: 4	To State: 15	Prob: 22.5806451612903	Times: 7
	Action: 7	To State: 59	Prob: 3.2258064516129	Times: 1
	Action: 9	To State: 721	Prob: 3.2258064516129	Times: 1
State: S15	a>b,c>d,-(a>d),-a+b,-c+d,-(-a+d),a*-d,b,-c			
	Action: 2	To State: 550	Prob: 4.16666666666667	Times: 1
	Action: 9	To State: 32	Prob: 4.166666666666667	Times: 1 Times:
	Action: 10	To State: 6	Prob: 91.66666666666667	22
State: S16	a>b,c>d,-(a>d),(a*-	d)		
	Action: 1	To State: 622	Prob: 1.58730158730159	Times: 1
	Action: 1	To State: 364	Prob: 1.58730158730159	Times: 1
	Action: 1	To State: 109	Prob: 1.58730158730159	Times: 1
	Action: 3	To State: 706	Prob: 1.58730158730159	Times: 1

	Action: 3	To State: 110	Prob: 7.93650793650794	Times: 5 Times:
	Action: 3	To State: 17	Prob: 31.7460317460317	20
	Action: 4	To State: 517	Prob: 1.58730158730159	Times: 1
	Action: 4	To State: 82	Prob: 11.1111111111111	Times: 7
	Action: 5	To State: 720	Prob: 1.58730158730159	Times: 1
	Action: 5	To State: 364	Prob: 1.58730158730159	Times: 1
	Action: 8	To State: 392	Prob: 1.58730158730159	Times: 1
	Action: 8	To State: 286	Prob: 3.17460317460317	Times: 2
	Action: 8	To State: 285	Prob: 3.17460317460317	Times: 2
	Action: 8	To State: 93	Prob: 3.17460317460317	Times: 2
	Action: 9	To State: 312	Prob: 1.58730158730159	Times: 1
	Action: 27	To State: 420	Prob: 1.58730158730159	Times: 1
	Action: 29	To State: 368	Prob: 6.34920634920635	Times: 4
	Action: 30	To State: 802	Prob: 1.58730158730159	Times: 1
	Action: 30	To State: 690	Prob: 1.58730158730159	Times: 1
	Action: 30	To State: 312	Prob: 1.58730158730159	Times: 1
	Action: 31	To State: 481	Prob: 3.17460317460317	Times: 2
	Action: 31	To State: 111	Prob: 1.58730158730159	Times: 2
	Action: 31	To State: 94	Prob: 6.34920634920635	Times: 4
	Action: 35	To State: 109	Prob: 1.58730158730159	Times: 4
	Action: 55	10 State: 109	1100. 1.30730130730133	111165.1
State: S17	a>b,c>d,-(a>d),(a*-c	,		<b>-</b>
	Action: 3	To State: 50	Prob: 3.44827586206897	Times: 1
	Action: 4	To State: 50	Prob: 13.7931034482759	Times: 4 Times:
	Action: 4	To State: 18	Prob: 51.7241379310345	15
	Action: 5	To State: 365	Prob: 3.44827586206897	Times: 1
	Action: 9	To State: 578	Prob: 3.44827586206897	Times: 1
	Action: 10	To State: 578	Prob: 6.89655172413793	Times: 2
	Action: 10	To State: 6	Prob: 3.44827586206897	Times: 1
	Action: 29	To State: 397	Prob: 3.44827586206897	Times: 1
	Action: 29	To State: 396	Prob: 3.44827586206897	Times: 1
	Action: 30	To State: 779	Prob: 3.44827586206897	Times: 1
	Action: 31	To State: 579	Prob: 3.44827586206897	Times: 1
State: S18	a>b,c>d,-(a>d),(a*-c	d).bc		
	Action: 9	To State: 366	Prob: 5.88235294117647	Times: 1
				Times:
	Action: 10	To State: 6	Prob: 94.1176470588235	16
State: S19	a>b,c>d,-(a>d),-(-d>	>-a)		
	Action: 29	To State: 434	Prob: 10	Times: 1
	Action: 29	To State: 298	Prob: 10	Times: 1
	Action: 29	To State: 297	Prob: 10	Times: 1
	Action: 30	To State: 20	Prob: 70	Times: 7
State: S20	a>b,c>d,-(a>d),-(-d>	>-a)(d+-a)		
	Action: 27	To State: 581	Prob: 12.5	Times: 1
	Action: 27	To State: 458	Prob: 25	Times: 2
	Action: 27	To State: 21	Prob: 62.5	Times: 5

State: S21	a>b,c>d,-(a>d),-(-d> Action: 29	-a),-(d+-a),a*-d To State: 22	Prob: 100	Times: 5
State: S22	a>b,c>d,-(a>d),-(-d> Action: 3 Action: 3	a),-(d+-a),a*-d,-d> To State: 90 To State: 23	-c Prob: 28.5714285714286 Prob: 71.4285714285714	Times: 2 Times: 5
State: S23	a>b,c>d,-(a>d),-(-d> Action: 3 Action: 3 Action: 10	a),-(d+-a),a*-d,-d> To State: 25 To State: 24 To State: 24	-c,-c Prob: 62.5 Prob: 25 Prob: 12.5	Times: 5 Times: 2 Times: 1
State: S24	a>b,c>d,-(a>d),-(-d>	a),-(d+-a),a*-d,-d>	-c,-c,b 0	
State: S25	a>b,c>d,-(a>d),-(-d> Action: 10	a),-(d+-a),a*-d,-d> To State: 6	c,-c,b Prob: 100	Times: 5
State: S26	a>b,c>d,-(a>d),-(-a+	-d),a*-d,a 0		
State: S27	a>b,c>d,-(a>d),-(-a+	-d),a*-d,b 0		
State: S28	a>b,c>d,-(a>d),-(-a+	-d),a*-d,b,-d 0		
State: S29	a>b,c>d,-(a>d),-a+b	,-c+d,a*-b 0		
State: S30	a>b,c>d,-(a>d),-a+b	o,-c+d,-(-a+d) 0		
State: S31	a>b,c>d,-(a>d),-a+b	,-c+d,a+d 0		
State: S32	a>b,c>d,-(a>d),-a+b	,-c+d,-(-a+d),a*-d,b	o,-c,b*-c 0	
State: S33	a>b,c>d,-(a>d),-(-a+	-d) 0		
State: S34	a>b,c>d,-(a>d),- c+d Action: 9 Action: 28 Action: 30 Action: 30	To State: 748 To State: 669 To State: 184 To State: 35	Prob: 9.09090909090909 Prob: 9.09090909090909 Prob: 18.1818181818182 Prob: 63.636363636363636	Times: 1 Times: 1 Times: 2 Times: 7
State: S35	a>b,c>d,-(a>d),-c+d Action: 27 Action: 28	,-(-a+d) To State: 36 To State: 36	Prob: 85.7142857142857 Prob: 14.2857142857143	Times: 6 Times: 1
State: S36	a>b,c>d,-(a>d),-c+d Action: 1 Action: 2 Action: 3 Action: 3 Action: 4	,-(-a+d),a*-d To State: 750 To State: 193 To State: 363 To State: 216 To State: 749	Prob: 8.33333333333333 Prob: 8.33333333333333 Prob: 16.66666666666667 Prob: 33.33333333333333 Prob: 8.3333333333333333	Times: 1 Times: 1 Times: 2 Times: 4 Times: 1

	Action: 7 Action: 28 Action: 28	To State: 192 To State: 38 To State: 37	Prob: 8.333333333333333 Prob: 8.333333333333333 Prob: 8.3333333333333333	Times: 1 Times: 1 Times: 1	
State: S37	a>b,c>d,-(a>d),-c+d	a>b,c>d,-(a>d),-c+d,-(-a+d),a*-d,-(d+-a) 0			
State: S38	a>b,c>d,-(a>d),-c+d Action: 30	,-(-a+d),a*-d,-(d+-a) To State: 39	) Prob: 100	Times: 1	
State: S39	a>b,c>d,-(a>d),-c+d	,-(-a+d),a*-d,-(d+-a)	),-(-d>-a)		
State: S40	a>b,c>d,-(a>d),a*-b	0			
State: S41	a>b,c>d,-(a>d),-a+b	o,-(a+-d) 0			
State: S42	a>b,c>d,-(a>d),-a+b	o,-a+d 0			
State: S43	a>b,c>d,-(a>d),-a+b Action: 27 Action: 28	o,-(-a+d) To State: 44 To State: 357	Prob: 85.7142857142857 Prob: 14.2857142857143	Times: 6 Times: 1	
State: S44	a>b,c>d,-(a>d),-a+b Action: 1 Action: 1 Action: 1 Action: 1 Action: 2 Action: 3 Action: 3 Action: 5 Action: 5 Action: 28 Action: 30 Action: 30	e,-(-a+d),a*-d To State: 6 To State: 747 To State: 746 To State: 409 To State: 358 To State: 358 To State: 358 To State: 45 To State: 45 To State: 45 To State: 45 To State: 602 To State: 560 To State: 87	Prob: 6.25 Prob: 6.25 Prob: 6.25 Prob: 6.25 Prob: 12.5 Prob: 18.75 Prob: 6.25 Prob: 6.25 Prob: 6.25 Prob: 6.25 Prob: 6.25 Prob: 6.25 Prob: 12.5	Times: 1 Times: 1 Times: 1 Times: 1 Times: 2 Times: 2 Times: 3 Times: 1 Times: 1 Times: 1 Times: 1 Times: 1 Times: 2	
State: S45	a>b,c>d,-(a>d),-a+b Action: 3 Action: 3	o,-(-a+d),a*-d,-c To State: 47 To State: 46	Prob: 50 Prob: 50	Times: 2 Times: 2	
State: S46	a>b,c>d,-(a>d),-a+b 0	o,-(-a+d),a*-d,-c,b			
State: S47	a>b,c>d,-(a>d),-a+b Action: 9 Action: 10	o,-(-a+d),a*-d,-c,b To State: 48 To State: 6	Prob: 60 Prob: 40	Times: 3 Times: 2	
State: S48	a>b,c>d,-(a>d),-a+b	),-(-a+d),a*-d,-c,b,b*	-c 0		
State: S49	a>b,c>d,-(a>d),-(-a+	-d),a*-d,d>a 0			
State: S50	a>b,c>d,-(a>d),(a*-c	d),b,-c 0			

State: S51 a>b,c>d,-(a>d),-(-a+d),--a\*d 0

State: S52 a>b,c>d,-(a>d),-(-a+d),a\*-d,b,-c 0

State: S53	a>b,c>d,-(a>d),-d>-0	C		
	Action: 8	To State: 754	Prob: 11.7647058823529	Times: 2
	Action: 8	To State: 254	Prob: 47.0588235294118	Times: 8
	Action: 29	To State: 739	Prob: 5.88235294117647	Times: 1
	Action: 29	To State: 645	Prob: 5.88235294117647	Times: 1
	Action: 30	To State: 762	Prob: 5.88235294117647	Times: 1
	Action: 30	To State: 54	Prob: 5.88235294117647	Times: 1
	Action: 31	To State: 673	Prob: 11.7647058823529	Times: 2
	Action: 31	To State: 518	Prob: 5.88235294117647	Times: 1
State: S54	a>b,c>d,-(a>d),-d>-(	c,a*-d		
	Action: 3	To State: 55	Prob: 33.33333333333333	Times: 1
	Action: 8	To State: 647	Prob: 33.33333333333333	Times: 1
	Action: 8	To State: 646	Prob: 33.333333333333333	Times: 1
State: S55	a>b,c>d,-(a>d),-d>-0	c,a*-d,b		
	Action: 30	To State: 56	Prob: 100	Times: 1
State: S56	a>b,c>d,-(a>d),-d>-(	c,a*-d,b,-c+d		
	Action: 2	To State: 58	Prob: 50	Times: 1
	Action: 3	To State: 57	Prob: 50	Times: 1
State: S57	a>b,c>d,-(a>d),-d>-0	c,a*-d,b,-c+d,-d 0		
State: S58	a>b,c>d,-(a>d),-d>-(	c,a*-d,b,-c+d,-c		
	Action: 10	To State: 6	Prob: 100	Times: 1
State: S59	a>b,c>d,-(a>d),-a+b	,-c+d,-(-a+d),a*-d,b	,(a+c)>(b+d)	
	Action: 3	To State: 60	Prob: 50	Times: 1
	Action: 9	To State: 61	Prob: 50	Times: 1
State: S60	a>b,c>d,-(a>d),-a+b	,-c+d,-(-a+d),a*-d,b	,(a+c)>(b+d),b+d 0	
State: S61	a>b,c>d,-(a>d),-a+b	,-c+d,-(-a+d),a*-d,b	,(a+c)>(b+d),a+c	
	Action: 3			Times: 1
State: S62	a>b,c>d,-(a>d),-a+b	o,-c+d,-(-a+d),a*-d,b	,(a+c)>(b+d),a+c,b+d	
	Action: 4	To State: 63	Prob: 100	Times: 1
State: S63	a>b.c>d(a>d)a+b	c+d(-a+d).a*-d.b	,(a+c)>(b+d),a+c,b+d,-c	
	Action: 10	To State: 6	Prob: 100	Times: 1
State: S64	a>b,c>d,-(a>d),-(-a+	-d)a+b		
5.0.001	Action: 2	To State: 598	Prob: 33.333333333333333	Times: 1
	Action: 27	To State: 65	Prob: 33.3333333333333333	Times: 1

	Action: 30	To State: 102	Prob: 33.33333333333333	Times: 1
State: S65	a>b,c>d,-(a>d),-(-a+ Action: 30	-d),-a+b,a*-d To State: 66	Prob: 100	Times: 1
State: S66	a>b,c>d,-(a>d),-(-a+ Action: 2 Action: 2	-d),-a+b,a*-d,-c+d To State: 68 To State: 67	Prob: 33.33333333333333 Prob: 66.66666666666667	Times: 1 Times: 2
State: S67	a>b,c>d,-(a>d),-(-a+d),-a+b,a*-d,-c+d,-c 0			
State: S68	a>b,c>d,-(a>d),-(-a+ Action: 2 Action: 2	-d),-a+b,a*-d,-c+d,- To State: 70 To State: 69	c Prob: 50 Prob: 50	Times: 1 Times: 1
State: S69	a>b,c>d,-(a>d),-(-a+	-d),-a+b,a*-d,-c+d,-	c,b 0	
State: S70	a>b,c>d,-(a>d),-(-a+ Action: 10	-d),-a+b,a*-d,-c+d,- To State: 6	c,b Prob: 100	Times: 1
State: S71	a>b,c>d,-(a>d),-(-a+	-d),a*d 0		
State: S72	a>b,c>d,-(a>d),(a*c) Action: 1 Action: 30 Action: 30 Action: 30 Action: 31 Action: 31 Action: 31	)>(b*d) To State: 656 To State: 757 To State: 447 To State: 73 To State: 772 To State: 771 To State: 73	Prob: 18.1818181818182 Prob: 9.09090909090909 Prob: 9.09090909090909 Prob: 36.363636363636364 Prob: 9.09090909090909 Prob: 9.09090909090909 Prob: 9.0909090909090909	Times: 2 Times: 1 Times: 1 Times: 4 Times: 1 Times: 1 Times: 1
State: S73	a>b,c>d,-(a>d),(a*c) Action: 27 Action: 28	)>(b*d),-(-a+d) To State: 74 To State: 74	Prob: 60 Prob: 40	Times: 3 Times: 2
State: S74	a>b,c>d,-(a>d),(a*c) d Action: 3 Action: 3 Action: 3 Action: 5 Action: 30 Action: 30	)>(b*d),-(-a+d),a*- To State: 632 To State: 486 To State: 485 To State: 485 To State: 676 To State: 75	Prob: 12.5 Prob: 37.5 Prob: 12.5 Prob: 12.5 Prob: 12.5 Prob: 12.5	Times: 1 Times: 3 Times: 1 Times: 1 Times: 1 Times: 1
State: S75	a>b,c>d,-(a>d),(a*c) Action: 3 Action: 27 Action: 28	)>(b*d),-(-a+d),a*-d, To State: 77 To State: 76 To State: 76	-c+d Prob: 25 Prob: 50 Prob: 25	Times: 1 Times: 2 Times: 1

State: S76 a>b,c>d,-(a>d),(a\*c)>(b\*d),-(-a+d),a\*-d,-c+d,c\*-d 0

State: S77	a>b,c>d,-(a>d),(a*c) Action: 29	>(b*d),-(-a+d),a*-d, To State: 78	-c+d,b Prob: 100	Times: 1
State: S78	a>b,c>d,-(a>d),(a*c) Action: 30	>(b*d),-(-a+d),a*-d, To State: 79	-c+d,b,-d>-c Prob: 100	Times: 1
State: S79	a>b,c>d,-(a>d),(a*c) Action: 3	>(b*d),-(-a+d),a*-d, To State: 80	-c+d,b,-d>-c,-c+d Prob: 100	Times: 1
State: S80	a>b,c>d,-(a>d),(a*c) Action: 10		-c+d,b,-d>-c,-c+d,-c Prob: 100	Times: 1
State: S81	a>b,c>d,-(a>d),-a*d	0		
State: S82	a>b,c>d,-(a>d),(a*-d Action: 3 Action: 3 Action: 29 Action: 31	l),-c To State: 84 To State: 83 To State: 584 To State: 342	Prob: 66.6666666666667 Prob: 11.111111111111 Prob: 11.1111111111111 Prob: 11.1111111111111	Times: 6 Times: 1 Times: 1 Times: 1
State: S83	a>b,c>d,-(a>d),(a*-d	l),-c,b 0		
State: S84	a>b,c>d,-(a>d),(a*-d Action: 10	l),-c,b To State: 6	Prob: 100	Times: 6
State: S85	a>b,c>d,-(a>d),a+-b	0		
State: S86	a>b,c>d,-(a>d),-a+b 0	,-(-a+d),a*-d,c*-d		
State: S87	a>b,c>d,-(a>d),-a+b Action: 3 Action: 9 Action: 10	,-(-a+d),a*-d,-c+d To State: 88 To State: 410 To State: 6	Prob: 33.333333333333333 Prob: 33.33333333333333 Prob: 33.3333333333333333	Times: 1 Times: 1 Times: 1
State: S88	a>b,c>d,-(a>d),-a+b Action: 2	,-(-a+d),a*-d,-c+d,b To State: 89	Prob: 100	Times: 1
State: S89	a>b,c>d,-(a>d),-a+b Action: 10	,-(-a+d),a*-d,-c+d,b To State: 6	,-с Prob: 100	Times: 1
State: S90	a>b,c>d,-(a>d),-(-d>	-a),-(d+-a),a*-d,-d>	c,-c 0	
State: S91	a>b,c>d,-(a>d),-(-a+ Action: 1 Action: 1 Action: 3 Action: 3 Action: 3 Action: 8 Action: 8	d),a*-d,-d>-c To State: 679 To State: 609 To State: 530 To State: 253 To State: 202 To State: 800 To State: 92	Prob: 6.25 Prob: 6.25 Prob: 18.75 Prob: 18.75 Prob: 25 Prob: 12.5 Prob: 6.25	Times: 1 Times: 1 Times: 3 Times: 3 Times: 4 Times: 2 Times: 1

	Action: 29	To State: 476	Prob: 6.25	Times: 1		
State: S92	a>b,c>d,-(a>d),-(-a+ Action: 3	-d),a*-d,-d>-c,(a*-d) To State: 6	>(b*-c) Prob: 100	Times: 1		
State: S93	a>b,c>d,-(a>d),(a*-c	a>b,c>d,-(a>d),(a*-d),(a*c)>(b*d) 0				
State: S94	a>b,c>d,-(a>d),(a*-c Action: 28 Action: 28	d),-(a*-b) To State: 96 To State: 95	Prob: 66.66666666666667 Prob: 33.333333333333333	Times: 4 Times: 2		
State: S95	a>b,c>d,-(a>d),(a*-c	d),-(a*-b),-a+b 0				
State: S96	a>b,c>d,-(a>d),(a*-c Action: 9 Action: 28 Action: 30 Action: 31	d),-(a*-b),-a+b To State: 112 To State: 97 To State: 383 To State: 97	Prob: 25 Prob: 25 Prob: 25 Prob: 25	Times: 1 Times: 1 Times: 1 Times: 1		
State: S97	a>b,c>d,-(a>d),(a*-c Action: 28	d),-(a*-b),-a+b,-(c*-c To State: 98	9) Prob: 100	Times: 2		
State: S98	a>b,c>d,-(a>d),(a*-c Action: 2 Action: 2	d),-(a*-b),-a+b,-(c*-c To State: 100 To State: 99	i),-c+d Prob: 25 Prob: 75	Times: 1 Times: 3		
State: S99	a>b,c>d,-(a>d),(a*-c	d),-(a*-b),-a+b,-(c*-c	d),-c+d,-c 0			
State: S100	a>b,c>d,-(a>d),(a*-c Action: 2	d),-(a*-b),-a+b,-(c*-c To State: 101		Times: 1		
State:						
S101	a>b,c>d,-(a>d),(a*-c Action: 10	d),-(a*-b),-a+b,-(c*-c To State: 6	d),-c+d,-c,b Prob: 100	Times: 1		
S101 State: S102	· , ·	To State: 6	·	Times: 1 Times: 1		
State:	Action: 10 a>b,c>d,-(a>d),-(-a+	To State: 6 -d),-a+b,-c+d To State: 103	Prob: 100			
State: S102 State:	Action: 10 a>b,c>d,-(a>d),-(-a+ Action: 27 a>b,c>d,-(a>d),-(-a+ Action: 2 Action: 2 Action: 5	To State: 6 -d),-a+b,-c+d To State: 103 -d),-a+b,-c+d,a*-d To State: 106 To State: 104 To State: 105 To State: 104	Prob: 100 Prob: 100 Prob: 20 Prob: 20 Prob: 20 Prob: 20	Times: 1 Times: 1 Times: 2 Times: 1		

State: S106	a>b,c>d,-(a>d),-(-a- Action: 2	+d),-a+b,-c+d,a*-d,b To State: 107	Prob: 100	Times: 1
State: S107	a>b,c>d,-(a>d),-(-a-	+d),-a+b,-c+d,a*-d,b	,-C	
State: S108	a>b,c>d,-(a>d),-a=-	d 0		
State: S109	a>b,c>d,-(a>d),(a*-	d),b*-d 0		
State: S110	a>b,c>d,-(a>d),(a*-	d),b 0		
State: S111	a>b,c>d,-(a>d),(a*-	d),-b*a 0		
State: S112	a>b,c>d,-(a>d),(a*-	d),-(a*-b),-a+b,(-a+b	)+a	
State: S113	a>b,c>d,-(a>d),a>d	0		
State: S114	a>b,c>d,-(a>d),-d 0			
State: S115	a>b,c>d,-(a>d),a*- d Action: 1 Action: 1 Action: 3 Action: 3 Action: 3 Action: 4 Action: 4 Action: 4 Action: 5 Action: 8 Action: 8 Action: 29 Action: 29 Action: 29 Action: 29 Action: 29 Action: 29 Action: 30 Action: 31 Action: 31 Action: 32	To State: 572 To State: 145 To State: 144 To State: 272 To State: 272 To State: 412 To State: 412 To State: 272 To State: 272 To State: 272 To State: 326 To State: 326 To State: 346 To State: 181 To State: 157 To State: 157 To State: 132 To State: 432 To State: 431 To State: 430	Prob: 1.61290322580645 Prob: 1.61290322580645 Prob: 1.61290322580645 Prob: 1.61290322580645 Prob: 17.741935483871 Prob: 33.8709677419355 Prob: 3.06451612903226 Prob: 1.61290322580645 Prob: 1.61290322580645	Times: 1 Times: 1 Times: 1 Times: 1 Times: 1 Times: 2 Times: 5 Times: 1 Times: 1

State: S116	a>b,c>d,-(a>d),a*-d		Droby 14 0057140057140	Timoo: 4
	Action: 3 Action: 4	To State: 273 To State: 273	Prob: 14.2857142857143 Prob: 10.7142857142857	Times: 4 Times: 3 Times:
	Action: 4 Action: 29 Action: 30	To State: 117 To State: 659 To State: 314	Prob: 60.7142857142857 Prob: 3.57142857142857 Prob: 10.7142857142857	17 Times: 1 Times: 3
State: S117	a>b,c>d,-(a>d),a*-d	,b,-c		
	Action: 10	To State: 759	Prob: 10	Times: 2 Times:
State:	Action: 10	To State: 6	Prob: 90	18
S118	a>b,c>d,-(a>d),-(-a-	+d),a*-d,b,-c>-d 0		
State: S119	a>b,c>d,-(a>d),-(-a-	+d),a*-d,b,-d>-c		
	Action: 1	To State: 120	Prob: 4.76190476190476	Times: 1 Times:
	Action: 3 Action: 9 Action: 30	To State: 120 To State: 339 To State: 828	Prob: 85.7142857142857 Prob: 4.76190476190476 Prob: 4.76190476190476	18 Times: 1 Times: 1
State: S120	a>b,c>d,-(a>d),-(-a- Action: 1 Action: 3 Action: 9	⊦d),a*-d,b,-d>-c,-c To State: 6 To State: 121 To State: 121	Prob: 4.76190476190476 Prob: 4.76190476190476 Prob: 9.52380952380952	Times: 1 Times: 1 Times: 2 Times:
	Action: 10	To State: 6	Prob: 80.9523809523809	17
State: S121	a>b,c>d,-(a>d),-(-a-	⊦d),a*-d,b,-d>-c,-c,b	*-c 0	
State: S122	a>b,c>d,-(a>d),-a+b	0 0		
State: S123	a>b,c>d,-(a>d),-a+b	o,-c+b 0		
State: S124	a>b,c>d,-(a>d),-a+b	o,-c+d,-(-a+d),a*-d,-	c 0	
State: S125	a>b,c>d,-(a>d),-a+b	o,-c+d,-(-a+d),a*-d,d	0	
State: S126	a>b,c>d,-(a>d),-(-a-	⊦d),a 0		
State:	a>b,c>d,-(a>d),-(-a-	+d),a+-d 0		

S127						
State: S128	a>b,c>d,-(a>d),-(-a+	-b) 0				
State: S129	a>b,c>d,-(a>d),-a+b 0	a>b,c>d,-(a>d),-a+b,-c+d,-(-a+d),a*d 0				
State: S130	a>b,c>d,-(a>d),-a+b	a>b,c>d,-(a>d),-a+b,-c+d,-(-a+d),a*-d,b*-d 0				
State: S131	a>b,c>d,-(a>d),-a+b Action: 7	,-c+d,-(-a+d),a*-d,b To State: 6	<sup>b*-d</sup> Prob: 100	Times: 1		
State: S132	a>b,c>d,-(a>d),a*-d Action: 2 Action: 2 Action: 30	,-c+d To State: 134 To State: 133 To State: 355	Prob: 25 Prob: 50 Prob: 25	Times: 1 Times: 2 Times: 1		
State: S133	a>b,c>d,-(a>d),a*-d	,-c+d,-c 0				
State: S134	a>b,c>d,-(a>d),a*-d Action: 30	,-c+d,-c To State: 135	Prob: 100	Times: 1		
State: S135	a>b,c>d,-(a>d),a*-d Action: 2	,-c+d,-c,-a+b To State: 136	Prob: 100	Times: 1		
State: S136	a>b,c>d,-(a>d),a*-d Action: 10	,-c+d,-c,-a+b,b To State: 6	Prob: 100	Times: 1		
State: S137	a>b,c>d,-(a>d),-a+b	,-c+d 0				
State: S138	a>b,c>d,-(a>d),-a+b Action: 2 Action: 2 Action: 3	9,-c+d,-(-a+d),a*-d,- To State: 197 To State: 139 To State: 139	c Prob: 16.66666666666667 Prob: 41.66666666666667 Prob: 41.66666666666666	Times: 2 Times: 5 Times: 5		
State: S139	a>b,c>d,-(a>d),-a+b	o,-c+d,-(-a+d),a*-d,-	c,b	Times:		
	Action: 10	To State: 6	Prob: 100	10		
State: S140	a>b,c>d,-(a>d),-(-a+ Action: 2	-d),a*-d,-c+d To State: 649	Prob: 5	Times: 1		

	Action: 2 Action: 2 Action: 3 Action: 9 Action: 29 Action: 30 Action: 30 Action: 30	To State: 214 To State: 141 To State: 650 To State: 566 To State: 695 To State: 822 To State: 538 To State: 414	Prob: 30 Prob: 30 Prob: 5 Prob: 5 Prob: 5 Prob: 5 Prob: 5 Prob: 10	Times: 6 Times: 6 Times: 1 Times: 1 Times: 1 Times: 1 Times: 2
State: S141	a>b,c>d,-(a>d),-(-a- Action: 3 Action: 30	-d),a*-d,-c+d,-c To State: 142 To State: 224	Prob: 33.3333333333333 Prob: 66.66666666666667	Times: 2 Times: 4
State: S142	a>b,c>d,-(a>d),-(-a- Action: 10 Action: 10	-d),a*-d,-c+d,-c,b To State: 215 To State: 6	Prob: 33.3333333333333 Prob: 66.66666666666667	Times: 1 Times: 2
State: S143	a>b,c>d,-(a>d),-(a*-	d) 0		
State: S144	a>b,c>d,-(a>d),a*-d,-(c>b) 0			
State: S145	a>b,c>d,-(a>d),a*-d Action: 29 Action: 29	,-(c>b) To State: 147 To State: 146	Prob: 33.3333333333333 Prob: 66.6666666666666	Times: 1 Times: 2
State: S146	a>b,c>d,-(a>d),a*-d	,-(c>b),-b>-c 0		
State: S147	a>b,c>d,-(a>d),a*-d	,-(c>b),-(-b>-c)		
State: S148	a>b,c>d,-(a>d),a+b	0		
State: S149	a>b,c>d,-(a>d),-(-a>	⊳d) 0		
State: S150	a>b,c>d,-(a>d),(a+c Action: 2 Action: 28 Action: 30 Action: 30 Action: 30 Action: 31 Action: 31	e)>(b+d) To State: 589 To State: 590 To State: 661 To State: 592 To State: 316 To State: 591 To State: 151	Prob: 25 Prob: 12.5 Prob: 12.5 Prob: 12.5 Prob: 12.5 Prob: 12.5 Prob: 12.5	Times: 2 Times: 1 Times: 1 Times: 1 Times: 1 Times: 1 Times: 1

State: S151	a>b,c>d,-(a>d),(a+c Action: 3	:)>(b+d),a*-d To State: 152	Prob: 100	Times: 1
State: S152	a>b,c>d,-(a>d),(a+c Action: 4	:)>(b+d),a*-d,b To State: 153	Prob: 100	Times: 1
State: S153	a>b,c>d,-(a>d),(a+c Action: 10	:)>(b+d),a*-d,b,-c To State: 6	Prob: 100	Times: 1
State: S154	a>b,c>d,-(a>d),-a+b	o,-c+d,-(-a+d),a*-d,c	c+-d 0	
State: S155	a>b,c>d,-(a>d),-a+b	o,-c+d,-(-a+d),a*-d,c	c*d 0	
State: S156	a>b,c>d,-(a>d),-a+b	),-c+d,-(-a+d),a*-d,a	a>d 0	
State: S157	a>b,c>d,-(a>d),a*-d,-d> 0			
State: S158	a>b,c>d,-(a>d),a*-d Action: 1 Action: 2 Action: 3 Action: 3	,-d>-c To State: 680 To State: 159 To State: 681 To State: 160	Prob: 4.76190476190476 Prob: 4.76190476190476 Prob: 4.76190476190476 Prob: 23.8095238095238	Times: 1 Times: 1 Times: 1 Times: 5 Times:
	Action: 3	To State: 159	Prob: 61.9047619047619	13
State: S159	a>b,c>d,-(a>d),a*-d	,-d>-c,-c 0		
State: S160	a>b,c>d,-(a>d),a*-d Action: 3 Action: 3	,-d>-c,-c To State: 162 To State: 161	Prob: 80 Prob: 20	Times: 4 Times: 1
State: S161	a>b,c>d,-(a>d),a*-d	,-d>-c,-c,b 0		
State: S162	a>b,c>d,-(a>d),a*-d Action: 10	,-d>-c,-c,b To State: 6	Prob: 100	Times: 4
State: S163	a>b,c>d,-(a>d),-(-a-	⊦d),a*-d,a>-(b*d) 0		
State: S164	a>b,c>d,-(a>d),-(-a- d,(a*c)>(b*d)	⊦d),a*-		

	Action: 4 Action: 30	To State: 165 To State: 505	Prob: 25 Prob: 75	Times: 1 Times: 3		
State: S165	a>b,c>d,-(a>d),-(-a- Action: 3	⊦d),a*-d,(a*c)>(b*d) To State: 166	,-c Prob: 100	Times: 1		
State: S166	a>b,c>d,-(a>d),-(-a- Action: 10	⊦d),a*-d,(a*c)>(b*d) To State: 6	,-c,b Prob: 100	Times: 1		
State: S167	a>b,c>d,-(a>d),-a+b	o,-c+d,-(-a+d),a*-d,a	a			
State: S168	a>b,c>d,-(a>d),-a+b	a>b,c>d,-(a>d),-a+b,-c+d,-d>-a 0				
State: S169	a>b,c>d,-(a>d),-a+b	a>b,c>d,-(a>d),-a+b,-c+d,-(-a+d),a*-d,a*-b 0				
State: S170	a>b,c>d,-(a>d),-(-a+d),a*-d,-c 0					
State: S171	a>b,c>d,-(a>d),-(-a+d),a*-d,-c					
	Action: 3 Action: 5 Action: 10 Action: 10 Action: 10 Action: 30	To State: 172 To State: 341 To State: 6 To State: 604 To State: 188 To State: 185	Prob: 75 Prob: 3.125 Prob: 6.25 Prob: 3.125 Prob: 6.25 Prob: 6.25	Times: 24 Times: 1 Times: 2 Times: 1 Times: 2 Times: 2		
State: S172	a>b,c>d,-(a>d),-(-a- Action: 9 Action: 10 Action: 10 Action: 10	⊦d),a*-d,-c,b To State: 304 To State: 304 To State: 219 To State: 6	Prob: 6.25 Prob: 15.625 Prob: 6.25 Prob: 71.875	Times: 2 Times: 5 Times: 2 Times: 23		
State: S173	a>b,c>d,-(a>d),-(-a- Action: 2 Action: 29 Action: 30 Action: 30	+d),a*-d,-a+b To State: 482 To State: 237 To State: 175 To State: 174	Prob: 16.66666666666667 Prob: 5.555555555555555 Prob: 61.111111111111 Prob: 16.666666666666667	Times: 3 Times: 1 Times: 11 Times: 3		
State: S174	a>b,c>d,-(a>d),-(-a-	⊦d),a*-d,-a+b,-c+d (	)			
State:	a>b,c>d,-(a>d),-(-a-	⊦d),a*-d,-a+b,-c+d				

3173	Action: 2 Action: 2 Action: 3 Action: 7 Action: 7 Action: 7 Action: 7 Action: 10 Action: 10	To State: 265 To State: 176 To State: 177 To State: 686 To State: 264 To State: 204 To State: 687 To State: 633 To State: 229	Prob: 47.3684210526316 Prob: 5.26315789473684 Prob: 10.5263157894737 Prob: 5.26315789473684 Prob: 5.26315789473684 Prob: 5.26315789473684 Prob: 5.26315789473684 Prob: 5.26315789473684	Times: 9 Times: 1 Times: 2 Times: 1 Times: 1 Times: 1 Times: 1 Times: 1	
State: S176	Action: 29 a>b,c>d,-(a>d),-(-a+	To State: 230 d),a*-d,-a+b,-c+d,b	Prob: 5.26315789473684	Times: 1	
State: S177	a>b,c>d,-(a>d),-(-a+ Action: 2 Action: 2 Action: 4	d),a*-d,-a+b,-c+d,b To State: 179 To State: 178 To State: 179	Prob: 37.5 Prob: 50 Prob: 12.5	Times: 3 Times: 4 Times: 1	
State: S178	a>b,c>d,-(a>d),-(-a+	d),a*-d,-a+b,-c+d,b,	-c 0		
State: S179	a>b,c>d,-(a>d),-(-a+ Action: 10	d),a*-d,-a+b,-c+d,b, To State: 6	-c Prob: 100	Times: 4	
State: S180	a>b,c>d,-(a>d),-a>-c	10			
State: S181	a>b,c>d,-(a>d),a*-d,	-d=-c 0			
State: S182	a>b,c>d,-(a>d),-(-a+	d),a*-d,-d 0			
State: S183	a>b,c>d,-(a>d),-(-a+d),a*-d,b*-c 0				
State: S184	a>b,c>d,-(a>d),-c+d, Action: 10 Action: 31	-a+b To State: 6 To State: 282	Prob: 50 Prob: 50	Times: 1 Times: 1	
State: S185	a>b,c>d,-(a>d),-(-a+ Action: 2 Action: 2	d),a*-d,-c,-a+b To State: 187 To State: 186	Prob: 66.6666666666667 Prob: 33.333333333333333	Times: 2 Times: 1	
State: S186	a>b,c>d,-(a>d),-(-a+ 0	d),a*-d,-c,-a+b,b			

S175

State: S187	a>b,c>d,-(a>d),-(-a- Action: 10	⊦d),a*-d,-c,-a+b,b To State: 6	Prob: 100	Times: 2
State: S188	a>b,c>d,-(a>d),-(-a- Action: 30	⊦d),a*-d,-c,a*-c To State: 189	Prob: 100	Times: 1
State: S189	a>b,c>d,-(a>d),-(-a- Action: 2	⊦d),a*-d,-c,a*-c,-a+b To State: 190	Prob: 100	Times: 1
State: S190	a>b,c>d,-(a>d),-(-a- Action: 10	⊦d),a*-d,-c,a*-c,-a+b To State: 6	,b Prob: 100	Times: 1
State: S191	a>b,c>d,-(a>d),-c+c	10		
State: S192	a>b,c>d,-(a>d),-c+c	l,-(-a+d),a*-d,-d 0		
State: S193	a>b,c>d,-(a>d),-c+c Action: 30	l,-(-a+d),a*-d,-c To State: 194	Prob: 100	Times: 1
State: S194	a>b,c>d,-(a>d),-c+c Action: 2 Action: 2	l,-(-a+d),a*-d,-c,-a+k To State: 196 To State: 195	Prob: 33.3333333333333 Prob: 66.6666666666667	Times: 1 Times: 2
State: S195	a>b,c>d,-(a>d),-c+c	l,-(-a+d),a*-d,-c,-a+k	p,b 0	
State: S196	a>b,c>d,-(a>d),-c+c Action: 10	l,-(-a+d),a*-d,-c,-a+k To State: 6		Times: 1
State: S197	a>b,c>d,-(a>d),-a+b	o,-c+d,-(-a+d),a*-d,-	c,b 0	
State: S198	a>b,c>d,-(a>d),-(-a- Action: 2 Action: 4 Action: 4 Action: 29 Action: 29 Action: 30	+d),a*-d,b,-c+d To State: 200 To State: 200 To State: 199 To State: 575 To State: 574 To State: 820	Prob: 50 Prob: 16.6666666666667 Prob: 8.3333333333333 Prob: 8.333333333333333 Prob: 8.333333333333333333333333333333333333	Times: 6 Times: 2 Times: 1 Times: 1 Times: 1 Times: 1
State: S199	a>b,c>d,-(a>d),-(-a-	⊦d),a*-d,b,-c+d,-c 0		

State: S200	a>b,c>d,-(a>d),-(-a- Action: 9 Action: 10 Action: 10	⊦d),a*-d,b,-c+d,-c To State: 201 To State: 830 To State: 6	Prob: 12.5 Prob: 12.5 Prob: 75	Times: 1 Times: 1 Times: 6	
State: S201	a>b,c>d,-(a>d),-(-a-	⊦d),a*-d,b,-c+d,-c,b-	c 0		
State: S202	a>b,c>d,-(a>d),-(-a- Action: 3 Action: 30	⊦d),a*-d,-d>-c,-c To State: 203 To State: 444	Prob: 75 Prob: 25	Times: 3 Times: 1	
State: S203	a>b,c>d,-(a>d),-(-a- Action: 10	⊦d),a*-d,-d>-c,-c,b To State: 6	Prob: 100	Times: 3	
State: S204	a>b,c>d,-(a>d),-(-a- Action: 30	⊦d),a*-d,-a+b,-c+d,(a To State: 205	a+c)>(b+d) Prob: 100	Times: 1	
State: S205	a>b,c>d,-(a>d),-(-a- Action: 8 Action: 8 Action: 27	⊦d),a*-d,-a+b,-c+d,( To State: 208 To State: 207 To State: 206	a+c)>(b+d),-(a+c)+(b+d) Prob: 25 Prob: 25 Prob: 50	Times: 1 Times: 1 Times: 2	
State: S206	a>b,c>d,-(a>d),-(-a-	⊦d),a*-d,-a+b,-c+d,(a	a+c)>(b+d),-(a+c)+(b+d),(-a*-c)+(b+d)	+d) 0	
State: S207	a>b,c>d,-(a>d),-(-a-	⊦d),a*-d,-a+b,-c+d,(a	a+c)>(b+d),-(a+c)+(b+d),(a*c)>(b*d	I) O	
State: S208			a+c)>(b+d),-(a+c)+(b+d),(a*c)>(b*d Prob: 100	l) Times: 1	
State: S209	$a>b,c>d,-(a>d),-(-a+d),a^*-d,-a+b,-c+d,(a+c)>(b+d),-(a+c)+(b+d),(a^*c)>(b^*d),-(a^*c)+(b^*d)$				
State: S210	a>b,c>d,-(a>d),-(a* Action: 28 Action: 30 Action: 31	b) To State: 211 To State: 211 To State: 220	Prob: 36.3636363636364 Prob: 9.0909090909090909 Prob: 54.545454545454545	Times: 4 Times: 1 Times: 6	
State: S211	a>b,c>d,-(a>d),-(a* Action: 29 Action: 30 Action: 31	b),-a+b To State: 212 To State: 763 To State: 241	Prob: 20 Prob: 20 Prob: 60	Times: 1 Times: 1 Times: 3	

State: S212	a>b,c>d,-(a>d),-(a*-	b),-a+b,-b>-a			
State: S213	a>b,c>d,-(a>d),-a+b Action: 2 Action: 3 Action: 4 Action: 4 Action: 10 Action: 10	o,-c+d,a*-d To State: 327 To State: 328 To State: 606 To State: 327 To State: 608 To State: 607	Prob: 57.1428571428571 Prob: 7.14285714285714 Prob: 14.2857142857143 Prob: 7.14285714285714 Prob: 7.14285714285714 Prob: 7.14285714285714	Times: 8 Times: 1 Times: 2 Times: 1 Times: 1 Times: 1	
State: S214	a>b,c>d,-(a>d),-(-a-	⊦d),a*-d,-c+d,-c 0			
State: S215	a>b,c>d,-(a>d),-(-a-	⊦d),a*-d,-c+d,-c,b,b*	-с 0		
State: S216	a>b,c>d,-(a>d),-c+c Action: 2 Action: 2	l,-(-a+d),a*-d,b To State: 218 To State: 217	Prob: 40 Prob: 60	Times: 4 Times: 6	
State: S217	a>b,c>d,-(a>d),-c+c	a>b,c>d,-(a>d),-c+d,-(-a+d),a*-d,b,-c 0			
State: S218	a>b,c>d,-(a>d),-c+c Action: 3 Action: 10	l,-(-a+d),a*-d,b,-c To State: 565 To State: 6	Prob: 20 Prob: 80	Times: 1 Times: 4	
State: S219	a>b,c>d,-(a>d),-(-a-	⊦d),a*-d,-c,b,b+-c 0			
State: S220	a>b,c>d,-(a>d),-(a*- Action: 28 Action: 28 Action: 29 Action: 31	b),-(c*-d) To State: 348 To State: 347 To State: 367 To State: 221	Prob: 50 Prob: 12.5 Prob: 12.5 Prob: 25	Times: 4 Times: 1 Times: 1 Times: 2	
State: S221	a>b,c>d,-(a>d),-(a*- Action: 3	b),-(c*-d),a*-d To State: 222	Prob: 100	Times: 2	
State: S222	a>b,c>d,-(a>d),-(a*- Action: 4	b),-(c*-d),a*-d,b To State: 223	Prob: 100	Times: 2	
State: S223	a>b,c>d,-(a>d),-(a*- Action: 10	b),-(c*-d),a*-d,b,-c To State: 6	Prob: 100	Times: 2	

State: S224	a>b,c>d,-(a>d),-(-a- Action: 2 Action: 2 Action: 3 Action: 5	Hd),a*-d,-c+d,-c,-a+ To State: 340 To State: 225 To State: 225 To State: 567	b Prob: 37.5 Prob: 37.5 Prob: 12.5 Prob: 12.5	Times: 3 Times: 3 Times: 1 Times: 1	
State: S225	a>b,c>d,-(a>d),-(-a- Action: 3 Action: 10	⊦d),a*-d,-c+d,-c,-a+ To State: 568 To State: 6	b,b Prob: 20 Prob: 80	Times: 1 Times: 4	
State: S226	a>b,c>d,-(a>d),-a+b	o,-c+d,-(-a+d),a*-d,-	(b>d) 0		
State: S227	a>b,c>d,-(a>d),-a+b	o,-c+d,-(-a+d),a*-d,-	(a>c) 0		
State: S228	a>b,c>d,-(a>d),-a+b	o,-c+d,-(-a+d),a*-d,-	(c>a) 0		
State: S229	a>b,c>d,-(a>d),-(-a+d),a*-d,-a+b,-c+d,(a*-d)+(-a*b) 0				
State: S230	a>b,c>d,-(a>d),-(-a- Action: 3 Action: 30	⊦d),a*-d,-a+b,-c+d,- To State: 232 To State: 231	d>-c Prob: 33.3333333333333 Prob: 66.6666666666666	Times: 1 Times: 2	
State: S231	a>b,c>d,-(a>d),-(-a-	⊦d),a*-d,-a+b,-c+d,-	d>-c,-a>-d 0		
State: S232	a>b,c>d,-(a>d),-(-a- Action: 3 Action: 3	⊦d),a*-d,-a+b,-c+d,- To State: 234 To State: 233	d>-c,b Prob: 50 Prob: 50	Times: 1 Times: 1	
State: S233	a>b,c>d,-(a>d),-(-a+d),a*-d,-a+b,-c+d,-d>-c,b,-d 0				
State: S234	a>b,c>d,-(a>d),-(-a- Action: 10	⊦d),a*-d,-a+b,-c+d,- To State: 235	d>-c,b,-c Prob: 100	Times: 1	
State: S235	a>b,c>d,-(a>d),-(-a+d),a*-d,-a+b,-c+d,-d>-c,b,-c,b*-c 0				
State: S236	a>b,c>d,-(a>d),-a+c	10			
State: S237	a>b,c>d,-(a>d),-(-a-	⊦d),a*-d,-a+b,-d>-c			

	Action: 30	To State: 238	Prob: 100	Times: 1		
State: S238	a>b,c>d,-(a>d),-(-a- Action: 10	+d),a*-d,-a+b,-d>-c, To State: 6	-c+d Prob: 100	Times: 1		
State: S239	a>b,c>d,-(a>d),-(a+	d) 0				
State: S240	a>b,c>d,-(a>d),-a+b	a>b,c>d,-(a>d),-a+b,-c+d,-(-a+d),a*-d,b,-c 0				
State: S241	a>b,c>d,-(a>d),-(a* Action: 28 Action: 30 Action: 31	-b),-a+b,-(c*-d) To State: 242 To State: 242 To State: 495	Prob: 50 Prob: 25 Prob: 25	Times: 2 Times: 1 Times: 1		
State: S242	a>b,c>d,-(a>d),-(a*- c+d Action: 7 Action: 27 Action: 30 Action: 31	-b),-a+b,-(c*-d),- To State: 243 To State: 496 To State: 497 To State: 455	Prob: 25 Prob: 25 Prob: 25 Prob: 25	Times: 1 Times: 1 Times: 1 Times: 1		
State: S243	a>b,c>d,-(a>d),-(a*- Action: 31	-b),-a+b,-(c*-d),-c+c To State: 244	d,(a+c)>(b+d) Prob: 100	Times: 1		
State: S244	a>b,c>d,-(a>d),-(a*- Action: 2	-b),-a+b,-(c*-d),-c+c To State: 245	d,(a+c)>(b+d),-(a+c)+(b+d) Prob: 100	Times: 1		
State: S245	a>b,c>d,-(a>d),-(a*-	-b),-a+b,-(c*-d),-c+c	d,(a+c)>(b+d),-(a+c)+(b+d),b+d 0			
State: S246	a>b,c>d,-(a>d),-b>- Action: 5 Action: 29 Action: 29 Action: 30 Action: 30 Action: 30	a To State: 671 To State: 671 To State: 305 To State: 786 To State: 551 To State: 247	Prob: 10 Prob: 10 Prob: 30 Prob: 10 Prob: 30 Prob: 10	Times: 1 Times: 1 Times: 3 Times: 1 Times: 3 Times: 1		
State: S247	a>b,c>d,-(a>d),-b>- Action: 3 Action: 3	a,a*-d To State: 249 To State: 248	Prob: 33.333333333333333 Prob: 66.66666666666666	Times: 1 Times: 2		
State:						

State: S248

a>b,c>d,-(a>d),-b>-a,a\*-d,b 0

165

State: S249	a>b,c>d,-(a>d),-b>- Action: 4 Action: 4	a,a*-d,b To State: 251 To State: 250	Prob: 33.3333333333333 Prob: 66.6666666666666	Times: 1 Times: 2		
State: S250	a>b,c>d,-(a>d),-b>-	a,a*-d,b,-c 0				
State: S251	a>b,c>d,-(a>d),-b>- Action: 10	a,a*-d,b,-c To State: 6	Prob: 100	Times: 1		
State: S252	a>b,c>d,-(a>d),d>a	0				
State: S253	a>b,c>d,-(a>d),-(-a-	⊦d),a*-d,-d>-c,b 0				
State: S254	a>b,c>d,-(a>d),-d>- Action: 30 Action: 30 Action: 31	c,(a*-d)>(b*-c) To State: 755 To State: 255 To State: 255	Prob: 12.5 Prob: 37.5 Prob: 50	Times: 1 Times: 3 Times: 4		
State: S255	a>b,c>d,-(a>d),-d>- d Action: 3 Action: 3	c,(a*-d)>(b*-c),a*- To State: 6 To State: 256	Prob: 87.5 Prob: 12.5	Times: 7 Times: 1		
State: S256	a>b,c>d,-(a>d),-d>-	c,(a*-d)>(b*-c),a*-d	b*-c 0			
State: S257	a>b,c>d,-(a>d),-a+b	o,-c+d,-(-a+d),a*-d,(	a*c)>(b>d) 0			
State: S258	a>b,c>d,-(a>d),-a+b Action: 30	o,-c+d,-(-a+d),a*-d,( To State: 259	a*c)>(b*d) Prob: 100	Times: 1		
State: S259	a>b,c>d,-(a>d),-a+b Action: 28	o,-c+d,-(-a+d),a*-d,( To State: 260	a*c)>(b*d),-(a*c)+(b*d) Prob: 100	Times: 1		
State: S260	a>b,c>d,-(a>d),-a+b Action: 2 Action: 28	o,-c+d,-(-a+d),a*-d,( To State: 262 To State: 261	a*c)>(b*d),-(a*c)+(b*d),-a+-c+(b*d) Prob: 50 Prob: 50	Times: 1 Times: 1		
State: S261	a>b,c>d,-(a>d),-a+b	o,-c+d,-(-a+d),a*-d,(	a*c)>(b*d),-(a*c)+(b*d),-a+-c+(b*d),	,c*-d 0		
State:	a>b,c>d,-(a>d),-a+b	a>b,c>d,-(a>d),-a+b,-c+d,-(-a+d),a*-d,(a*c)>(b*d),-(a*c)+(b*d),-a+-c+(b*d),b				

S262	Action: 2	To State: 263	Prob: 100	Times: 1		
State: S263	a>b,c>d,-(a>d),-a+b Action: 10	o,-c+d,-(-a+d),a*-d,( To State: 6	a*c)>(b*d),-(a*c)+(b*d),-a+-c+(b*d) Prob: 100	,b,-c Times: 1		
State: S264	a>b,c>d,-(a>d),-(-a-	-d),a*-d,-a+b,-c+d,-	d 0			
State: S265	a>b,c>d,-(a>d),-(-a-	a>b,c>d,-(a>d),-(-a+d),a*-d,-a+b,-c+d,-c 0				
State: S266	a>b,c>d,-(a>d),-(-a- Action: 4	-d),b To State: 267	Prob: 100	Times: 2		
State: S267	a>b,c>d,-(a>d),-(-a- Action: 10	-d),b,-c To State: 6	Prob: 100	Times: 2		
State: S268	a>b,c>d,-(a>d),-(-a-	-d),a*-d,a>d 0				
State: S269	a>b,c>d,-(a>d),-(-a+d),a*-d,-(a>d)					
	Action: 1 Action: 3	To State: 270 To State: 271	Prob: 91.66666666666667 Prob: 8.333333333333333	Times: 11 Times: 1		
State: S270	a>b,c>d,-(a>d),-(-a-	-d),a*-d,-(a>d),-(a>d	c) 0			
State: S271	a>b,c>d,-(a>d),-(-a-	-d),a*-d,-(a>d),- 0				
State: S272	a>b,c>d,-(a>d),a*-d	,b 0				
State: S273	a>b,c>d,-(a>d),a*-d	,b,-c 0				
State: S274	a>b,c>d,-(a>d),-(-a-	-d),a*-d,b,-c,b*-c 0				
State: S275	a>b,c>d,-(a>d),-a+b Action: 4 Action: 30	o,a*-d To State: 670 To State: 276	Prob: 50 Prob: 50	Times: 1 Times: 1		
State: S276	a>b,c>d,-(a>d),-a+b Action: 2	o,a*-d,-c+d To State: 278	Prob: 50	Times: 1		

	Action: 2	To State: 277	Prob: 50	Times: 1		
State: S277	a>b,c>d,-(a>d),-a+b	a>b,c>d,-(a>d),-a+b,a*-d,-c+d,-c 0				
State: S278	a>b,c>d,-(a>d),-a+b Action: 2	a*-d,-c+d,-c To State: 279	Prob: 100	Times: 1		
State: S279	a>b,c>d,-(a>d),-a+b Action: 10	,a*-d,-c+d,-c,b To State: 6	Prob: 100	Times: 1		
State: S280	a>b,c>d,-(a>d),(a+	d) 0				
State: S281	a>b,c>d,-(a>d),-d>-a	a 0				
State: S282	a>b,c>d,-(a>d),-c+d Action: 2	,-a+b,a*-d To State: 283	Prob: 100	Times: 1		
State: S283	a>b,c>d,-(a>d),-c+d Action: 2	,-a+b,a*-d,-c To State: 284	Prob: 100	Times: 1		
State: S284	a>b,c>d,-(a>d),-c+d Action: 10	,-a+b,a*-d,-c,b To State: 6	Prob: 100	Times: 1		
State: S285	a>b,c>d,-(a>d),(a*-c	d),(a*b)>(c*d) 0				
State: S286	a>b,c>d,-(a>d),(a*-c Action: 3 Action: 29 Action: 29 Action: 29		Prob: 25 Prob: 25 Prob: 25 Prob: 25	Times: 1 Times: 1 Times: 1 Times: 1		
State: S287	a>b,c>d,-(a>d),(a*-c Action: 31	d),(a*c)>(b*d),-(b*d); To State: 288	>-(a*c) Prob: 100	Times: 1		
State: S288	a>b,c>d,-(a>d),(a*-c Action: 28	d),(a*c)>(b*d),-(b*d); To State: 289	>-(a*c),-(-(b*d)*(a*c)) Prob: 100	Times: 1		
State: S289	a>b,c>d,-(a>d),(a*-c	d),(a*c)>(b*d),-(b*d);	>-(a*c),-(-(b*d)*(a*c)),-((-b+-d)*a*c)	0		
State:	a>b,c>d,-(a>d),-a+-0	d 0				

S290				
State: S291	a>b,c>d,-(a>d),-a+b Action: 2 Action: 4 Action: 28	o,(a*-d) To State: 737 To State: 736 To State: 292	Prob: 33.3333333333333 Prob: 33.33333333333333 Prob: 33.3333333333333333	Times: 1 Times: 1 Times: 1
State: S292	a>b,c>d,-(a>d),-a+b Action: 3	o,(a*-d),a*-d To State: 293	Prob: 100	Times: 1
State: S293	a>b,c>d,-(a>d),-a+b Action: 4 Action: 4	o,(a*-d),a*-d,b To State: 295 To State: 294	Prob: 50 Prob: 50	Times: 1 Times: 1
State: S294	a>b,c>d,-(a>d),-a+b	),(a*-d),a*-d,b,-c 0		
State: S295	a>b,c>d,-(a>d),-a+b Action: 10 Action: 10	o,(a*-d),a*-d,b,-c To State: 6 To State: 296	Prob: 50 Prob: 50	Times: 1 Times: 1
State: S296	a>b,c>d,-(a>d),-a+b,(a*-d),a*-d,b,-c,b*-c 0			
State: S297	a>b,c>d,-(a>d),-(-d>	a),-d*a 0		
State: S298	a>b,c>d,-(a>d),-(-d> Action: 2 Action: 29	a),a*-d To State: 299 To State: 300	Prob: 33.33333333333333 Prob: 66.6666666666666	Times: 1 Times: 2
State: S299	a>b,c>d,-(a>d),-(-d>	a),a*-d,-d>-c 0		
State: S300	a>b,c>d,-(a>d),-(-d> Action: 30	a),a*-d,-d>-c To State: 301	Prob: 100	Times: 2
State: S301	a>b,c>d,-(a>d),-(-d> c+d Action: 10 Action: 10	⊳-a),a*-d,-d>-c,- To State: 411 To State: 6	Prob: 50 Prob: 50	Times: 1 Times: 1
State: S302	a>b,c>d,-(a>d),-(b>	c) 0		
State: S303	a>b,c>d,-(a>d),-(a>	d) 0		

State: S304	a>b,c>d,-(a>d),-(-a+d),a*-d,-c,b,b*-c 0				
State: S305	a>b,c>d,-(a>d),-b>- Action: 27 Action: 30 Action: 31	a,-d>-c To State: 306 To State: 306 To State: 488	Prob: 33.33333333333333 Prob: 33.333333333333333 Prob: 33.3333333333333333	Times: 1 Times: 1 Times: 1	
State: S306	a>b,c>d,-(a>d),-b>- Action: 27 Action: 29	a,-d>-c,-(-a+d) To State: 308 To State: 307	Prob: 66.6666666666667 Prob: 33.33333333333333	Times: 2 Times: 1	
State: S307	a>b,c>d,-(a>d),-b>-a,-d>-c,-(-a+d),-a>-d 0				
State:	a>b,c>d,-(a>d),-b>-a,-d>-c,-(-a+d),a*-				
S308	d Action: 3 Action: 30	To State: 309 To State: 404	Prob: 66.6666666666667 Prob: 33.333333333333333	Times: 2 Times: 1	
State: S309	a>b,c>d,-(a>d),-b>- Action: 4	a,-d>-c,-(-a+d),a*-d To State: 310	,b Prob: 100	Times: 2	
State: S310	a>b,c>d,-(a>d),-b>-a,-d>-c,-(-a+d),a*-d,b,-c Action: 10 To State: 6 Prob: 100 Time				
	Action: 10	To State: 6	Prob: 100	Times: 2	
State: S311	a>b,c>d,-(a>d),a*-d		Prob: 100	Times: 2	
		0	Prob: 100 Prob: 50 Prob: 50	Times: 2 Times: 1 Times: 1	
S311 State:	a>b,c>d,-(a>d),a*-d a>b,c>d,-(a>d),(a*-d Action: 27	0 d),-(-a+d) To State: 313 To State: 509	Prob: 50	Times: 1	
S311 State: S312 State:	a>b,c>d,-(a>d),a*-d a>b,c>d,-(a>d),(a*-d Action: 27 Action: 30	0 d),-(-a+d) To State: 313 To State: 509 d),-(-a+d),a*-d	Prob: 50	Times: 1	
S311 State: S312 State: S313 State:	a>b,c>d,-(a>d),a*-d a>b,c>d,-(a>d),(a*-d Action: 27 Action: 30 a>b,c>d,-(a>d),(a*-d a>b,c>d,-(a>d),(a*-d Action: 2	0 d),-(-a+d) To State: 313 To State: 509 d),-(-a+d),a*-d ,b,-c+d To State: 752 To State: 315	Prob: 50 Prob: 50 Prob: 33.33333333333333	Times: 1 Times: 1 Times: 1	

	Action: 27	To State: 317	Prob: 100	Times: 1	
State: S317	a>b,c>d,-(a>d),(a+c Action: 3	e)>(b+d),-(-a+d),a*-d To State: 318	d Prob: 100	Times: 1	
State: S318	a>b,c>d,-(a>d),(a+c)>(b+d),-(-a+d),a*-d,b Action: 4 To State: 319 Prob: 100 Time				
State: S319	a>b,c>d,-(a>d),(a+c Action: 9 Action: 9 Action: 30	e)>(b+d),-(-a+d),a*-d To State: 321 To State: 320 To State: 322	d,b,-c Prob: 50 Prob: 25 Prob: 25	Times: 2 Times: 1 Times: 1	
State: S320	a>b,c>d,-(a>d),(a+c)>(b+d),-(-a+d),a*-d,b,-c,b*-c 0				
State: S321	a>b,c>d,-(a>d),(a+c)>(b+d),-(-a+d),a*-d,b,-c,b+-c 0				
State: S322	a>b,c>d,-(a>d),(a+c Action: 27	:)>(b+d),-(-a+d),a*-o To State: 323	d,b,-c,-a+b Prob: 100	Times: 1	
State: S323	a>b,c>d,-(a>d),(a+c Action: 10 Action: 31	e)>(b+d),-(-a+d),a*-d To State: 6 To State: 324	d,b,-c,-a+b,-(c+a)+(-c*b) Prob: 50 Prob: 50	Times: 1 Times: 1	
State: S324	a>b,c>d,-(a>d),(a+c)>(b+d),-(-a+d),a*-d,b,-c,-a+b,-(c+a)+(-c*b),(c>-a)+(-c*b) 0				
State: S325	a>b,c>d,-(a>d),-(b>d) 0				
State: S326	a>b,c>d,-(a>d),a*-d,a 0				
State: S327	a>b,c>d,-(a>d),-a+b,-c+d,a*-d,b 0				
State: S328	a>b,c>d,-(a>d),-a+b Action: 2 Action: 2 Action: 2 Action: 3	o,-c+d,a*-d,b To State: 778 To State: 777 To State: 329 To State: 329	Prob: 20 Prob: 20 Prob: 40 Prob: 20	Times: 1 Times: 1 Times: 2 Times: 1	
State: S329	a>b,c>d,-(a>d),-a+b Action: 10	o,-c+d,a*-d,b,-c To State: 6	Prob: 100	Times: 3	

State: S330	a>b,c>d,-(a>d),(a*c)>(b*d) 0				
State: S331	a>b,c>d,-(a>d),(a*b)>(c*d) 0				
State: S332	a>b,c>d,-(a>d),-(-a- Action: 8	-d),a*-d,-(a*-b) To State: 333	Prob: 100	Times: 1	
State: S333	a>b,c>d,-(a>d),-(-a- Action: 31	-d),a*-d,-(a*-b),(a*c) To State: 334		Times: 1	
State: S334	a>b,c>d,-(a>d),-(-a- Action: 28	-d),a*-d,-(a*-b),(a*c) To State: 335	>(b*d),-(a*c)+(b*d) Prob: 100	Times: 1	
State: S335	a>b,c>d,-(a>d),-(-a- Action: 28	-d),a*-d,-(a*-b),(a*c) To State: 336	>(b*d),-(a*c)+(b*d),(-a+-c)+(b*d) Prob: 100	Times: 1	
State: S336	a>b,c>d,-(a>d),-(-a- Action: 2	-d),a*-d,-(a*-b),(a*c) To State: 337	>(b*d),-(a*c)+(b*d),(-a+-c)+(b*d),-a Prob: 100	a+b Times: 1	
State: S337	a>b,c>d,-(a>d),-(-a- Action: 4	-d),a*-d,-(a*-b),(a*c) To State: 338	>(b*d),-(a*c)+(b*d),(-a+-c)+(b*d),-a Prob: 100	a+b,b Times: 1	
State: S338	a>b,c>d,-(a>d),-(-a- Action: 10	-d),a*-d,-(a*-b),(a*c) To State: 6	>(b*d),-(a*c)+(b*d),(-a+-c)+(b*d),-a Prob: 100	a+b,b,-c Times: 1	
State: S339	a>b,c>d,-(a>d),-(-a-	-d),a*-d,b,-d>-c,-c 0			
State: S340	a>b,c>d,-(a>d),-(-a+d),a*-d,-c+d,-c,-a+b,b 0				
State: S341	a>b,c>d,-(a>d),-(-a-	-d),a*-d,-c,b 0			
State: S342	a>b,c>d,-(a>d),(a*-c Action: 28	d),-c,-(a*-b) To State: 343	Prob: 100	Times: 1	
State: S343	a>b,c>d,-(a>d),(a*-c Action: 10 Action: 10	d),-c,-(a*-b),-a+b To State: 6 To State: 344	Prob: 50 Prob: 50	Times: 1 Times: 1	

State: S344	a>b,c>d,-(a>d),(a*-d),-c,-(a*-b),-a+b,b*-c 0			
State: S345	a>b,c>d,-(a>d),-a*-c	0 t		
State: S346	a>b,c>d,-(a>d),a*-d	,-c=-d 0		
State: S347	a>b,c>d,-(a>d),-(a*-	b),-(c*-d),-a*b 0		
State: S348	a>b,c>d,-(a>d),-(a*- Action: 28	b),-(c*-d),-a+b To State: 349	Prob: 100	Times: 4
State:	a>b,c>d,-(a>d),-(a*-		F100. 100	Times. 4
S349	c+d Action: 3 Action: 30	To State: 388 To State: 350	Prob: 25 Prob: 75	Times: 1 Times: 3
State: S350	a>b,c>d,-(a>d),-(a*- Action: 2 Action: 5 Action: 28 Action: 29 Action: 29	b),-(c*-d),-a+b,-c+d To State: 351 To State: 351 To State: 352 To State: 352 To State: 351	,-(-a+d) Prob: 11.1111111111111 Prob: 11.1111111111111 Prob: 11.11111111111111 Prob: 22.22222222222 Prob: 44.44444444444444	Times: 1 Times: 1 Times: 1 Times: 2 Times: 4
State: S351	a>b,c>d,-(a>d),-(a*-b),-(c*-d),-a+b,-c+d,-(-a+d),a+-d 0			
State: S352	a>b,c>d,-(a>d),-(a*- Action: 2 Action: 3	b),-(c*-d),-a+b,-c+d To State: 751 To State: 389	,-(-a+d),a*-d Prob: 80 Prob: 20	Times: 4 Times: 1
State: S353	a>b,c>d,-(a>d),-a+b,-c+d,-a>-d 0			
State: S354	a>b,c>d,-(a>d),-a+b,-c+d,-(-a+d),a*d 0			
State: S355	a>b,c>d,-(a>d),a*-d Action: 10	,-c+d,-a+b To State: 6	Prob: 100	Times: 1
State: S356	b*-c,b*-c 0			
State: S357	a>b,c>d,-(a>d),-a+b	o,-(-a+d),a*d 0		

State: S358	a>b,c>d,-(a>d),-a+b Action: 4 Action: 4 Action: 30	0,-(-a+d),a*-d,b To State: 360 To State: 359 To State: 634	Prob: 50 Prob: 16.66666666666667 Prob: 33.33333333333333	Times: 3 Times: 1 Times: 2
State: S359	a>b,c>d,-(a>d),-a+b	o,-(-a+d),a*-d,b,c 0		
State: S360	a>b,c>d,-(a>d),-a+k Action: 10 Action: 10	o,-(-a+d),a*-d,b,-c To State: 776 To State: 6	Prob: 40 Prob: 60	Times: 2 Times: 3
State: S361	b*-c,(b*-c)>(b*-c) 0			
State: S362	a>b,c>d,-(a>d),-d>-	c 0		
State: S363	a>b,c>d,-(a>d),-c+d,-(-a+d),a*-d,b 0			
State: S364	a>b,c>d,-(a>d),(a*-d),a 0			
State: S365	a>b,c>d,-(a>d),(a*-d),b,-d 0			
State: S366	a>b,c>d,-(a>d),(a*-d),b,-c,b*-c 0			
State: S367	a>b,c>d,-(a>d),-(a*-b),-(c*-d),-d>-a 0			
State: S368	a>b,c>d,-(a>d),(a*- Action: 1 Action: 1 Action: 3 Action: 9 Action: 10 Action: 30	d),-d>-c To State: 677 To State: 422 To State: 424 To State: 423 To State: 369 To State: 370	Prob: 12.5 Prob: 12.5 Prob: 37.5 Prob: 12.5 Prob: 12.5 Prob: 12.5	Times: 1 Times: 1 Times: 3 Times: 1 Times: 1 Times: 1
State: S369	a>b,c>d,-(a>d),(a*-	d),-d>-c,a*-c 0		
State: S370	a>b,c>d,-(a>d),(a*- Action: 27	d),-d>-c,-(-a+d) To State: 371	Prob: 100	Times: 1
State: S371	a>b,c>d,-(a>d),(a*-d)	d),-d>-c,-(-a+d),a*-		

	Action: 4	To State: 372	Prob: 100	Times: 1
State:	a>b,c>d,-(a>d),(a*-c	l),-d>-c,-(-a+d),a*-d	,-c	Times: 1
S372	Action: 30	To State: 373	Prob: 100	
State:	a>b,c>d,-(a>d),(a*-c	l),-d>-c,-(-a+d),a*-d	,-c,-a+b	Times: 1
S373	Action: 28	To State: 374	Prob: 100	
State:	a>b,c>d,-(a>d),(a*-c	l),-d>-c,-(-a+d),a*-d	,-c,-a+b,-(a*-b)	Times: 1
S374	Action: 3	To State: 375	Prob: 100	
State:	a>b,c>d,-(a>d),(a*-c	l),-d>-c,-(-a+d),a*-d	,-c,-a+b,-(a*-b),b	Times: 1
S375	Action: 10	To State: 6	Prob: 100	
State: S376	a>b,c>d,-(a>d),-a+b	,-(a*-b) 0		
State: S377	a>b,c>d,-(a>d),-a+b Action: 30	,-(a*-b) To State: 378	Prob: 100	Times: 2
State: S378	a>b,c>d,-(a>d),-a+b Action: 30 Action: 31	,-(a*-b),-c+d To State: 379 To State: 522	Prob: 50 Prob: 50	Times: 1 Times: 1
State:	a>b,c>d,-(a>d),-a+b	,-(a*-b),-c+d,-(-a+d)	)	Times: 1
S379	Action: 27	To State: 380	Prob: 100	
State:	a>b,c>d,-(a>d),-a+b	,-(a*-b),-c+d,-(-a+d)	),a*-d	Times: 1
S380	Action: 3	To State: 381	Prob: 100	
State:	a>b,c>d,-(a>d),-a+b	,-(a*-b),-c+d,-(-a+d)	),a*-d,b	Times: 1
S381	Action: 4	To State: 382	Prob: 100	
State:	a>b,c>d,-(a>d),-a+b	,-(a*-b),-c+d,-(-a+d)	),a*-d,b,-c	Times: 1
S382	Action: 10	To State: 6	Prob: 100	
State: S383	a>b,c>d,-(a>d),(a*-c Action: 7	l),-(a*-b),-a+b,-c+d To State: 384	Prob: 100	Times: 1
State:	a>b,c>d,-(a>d),(a*-c	l),-(a*-b),-a+b,-c+d,	(a+c)>(b+d)	Times: 1
S384	Action: 2	To State: 386	Prob: 50	

1/0	Τ	7	
-----	---	---	--

	Action: 2	To State: 385	Prob: 50	Times: 1
State: S385	a>b,c>d,-(a>d),(a*-c	l),-(a*-b),-a+b,-c+d,	(a+c)>(b+d),b 0	
State: S386	a>b,c>d,-(a>d),(a*-d Action: 2	l),-(a*-b),-a+b,-c+d, To State: 387	(a+c)>(b+d),b Prob: 100	Times: 1
State: S387	a>b,c>d,-(a>d),(a*-d Action: 10	l),-(a*-b),-a+b,-c+d, To State: 6	(a+c)>(b+d),b,-c Prob: 100	Times: 1
State: S388	a>b,c>d,-(a>d),-(a*-	b),-(c*-d),-a+b,-c+d	,a 0	
State: S389	a>b,c>d,-(a>d),-(a*- Action: 2	b),-(c*-d),-a+b,-c+d To State: 390	,-(-a+d),a*-d,b Prob: 100	Times: 1
State: S390	a>b,c>d,-(a>d),-(a*- Action: 9 Action: 10	b),-(c*-d),-a+b,-c+d To State: 391 To State: 6	,-(-a+d),a*-d,b,-c Prob: 50 Prob: 50	Times: 1 Times: 1
State: S391	a>b,c>d,-(a>d),-(a*-	b),-(c*-d),-a+b,-c+d	,-(-a+d),a*-d,b,-c,b*-c 0	
State: S392	a>b,c>d,-(a>d),(a*-d Action: 28 Action: 28	l),-((a*c)*-(b*d)) To State: 394 To State: 393	Prob: 50 Prob: 50	Times: 1 Times: 1
State: S393	a>b,c>d,-(a>d),(a*-d	l),-((a*c)*-(b*d)),-(a*	<sup>r</sup> c)+-(b*d) 0	
State: S394	a>b,c>d,-(a>d),(a*-d Action: 28	l),-((a*c)*-(b*d)),-(a* To State: 395	<sup>r</sup> c)+(b*d) Prob: 100	Times: 1
State: S395	a>b,c>d,-(a>d),(a*-d	l),-((a*c)*-(b*d)),-(a*	<sup>c</sup> c)+(b*d),(-a+-c)+(-b+-d) 0	
State: S396	a>b,c>d,-(a>d),(a*-d	l),b,-d>-c 0		
State: S397	a>b,c>d,-(a>d),(a*-d Action: 3	l),b,-d>-c To State: 398	Prob: 100	Times: 1
State: S398	a>b,c>d,-(a>d),(a*-d Action: 10	l),b,-d>-c,-c To State: 6	Prob: 100	Times: 1

State: S399	a>b,c>d,-(a>d),-(-a+d),a*-d,b*-d 0			
State: S400	a>b,c>d,-(a>d),-(-a+ Action: 29	-d),a*-d,b,b*-d To State: 401	Prob: 100	Times: 3
State: S401	a>b,c>d,-(a>d),-(-a+ Action: 1 Action: 3 Action: 10	-d),a*-d,b,b*-d,-d>-c To State: 707 To State: 407 To State: 406	Prob: 25 Prob: 50 Prob: 25	Times: 1 Times: 2 Times: 1
State: S402	a>b,c>d,-(a>d),(a+c	)>(b+d) 0		
State: S403	a>b,c>d,-(a>d),-(-a+	-d),a*-d,b,-c,b*-b 0		
State: S404	a>b,c>d,-(a>d),-b>-a,-d>-c,-(-a+d),a*-d,-a>-d 0			
State: S405	a>b,c>d,-(a>d),-(-a+d),a*-d,b,-d>-c 0			
State: S406	a>b,c>d,-(a>d),-(-a+	-d),a*-d,b,b*-d,-d>-c	-,-с 0	
State: S407	a>b,c>d,-(a>d),-(-a+ Action: 10	-d),a*-d,b,b*-d,-d>-c To State: 6	e,-c Prob: 100	Times: 2
State: S408	a>b,c>d,-(a>d),-(-a+	-d),a*-d,b,-c,c 0		
State: S409	a>b,c>d,-(a>d),-a+b,-(-a+d),a*-d,b 0			
State: S410	a>b,c>d,-(a>d),-a+b,-(-a+d),a*-d,-c+d,b*-c 0			
State: S411	a>b,c>d,-(a>d),-(-d>-a),a*-d,-d>-c,-c+d,b*-c 0			
State: S412	a>b,c>d,-(a>d),a*-d, Action: 3 Action: 3 Action: 8 Action: 33	-c To State: 614 To State: 413 To State: 612 To State: 613	Prob: 12.5 Prob: 62.5 Prob: 12.5 Prob: 12.5	Times: 1 Times: 5 Times: 1 Times: 1
State:	a>b,c>d,-(a>d),a*-d,	,-c,b		

S413				
	Action: 7 Action: 10	To State: 819 To State: 6	Prob: 20 Prob: 80	Times: 1 Times: 4
State: S414	a>b,c>d,-(a>d),-(-a- Action: 2 Action: 2 Action: 3 Action: 10 Action: 30	Hd),a*-d,-c+d,-a+b To State: 417 To State: 416 To State: 416 To State: 415 To State: 539	Prob: 20 Prob: 20 Prob: 20 Prob: 20 Prob: 20	Times: 1 Times: 1 Times: 1 Times: 1 Times: 1
State: S415	a>b,c>d,-(a>d),-(-a-	⊦d),a*-d,-c+d,-a+b,a	0	
State: S416	a>b,c>d,-(a>d),-(-a-	⊦d),a*-d,-c+d,-a+b,b	0	
State: S417	a>b,c>d,-(a>d),-(-a- Action: 2 Action: 2	-d),a*-d,-c+d,-a+b,b To State: 419 To State: 418	Prob: 28.5714285714286 Prob: 71.4285714285714	Times: 2 Times: 5
State: S418	a>b,c>d,-(a>d),-(-a+d),a*-d,-c+d,-a+b,b,-c 0			
State: S419	a>b,c>d,-(a>d),-(-a- Action: 10	⊦d),a*-d,-c+d,-a+b,b To State: 6	,-c Prob: 100	Times: 2
State: S420	a>b,c>d,-(a>d),(a*-c Action: 3	d),a*-d To State: 421	Prob: 100	Times: 1
State: S421	a>b,c>d,-(a>d),(a*-c Action: 10	d),a*-d,b To State: 6	Prob: 100	Times: 1
State: S422	a>b,c>d,-(a>d),(a*-c	d),-d>-c,a>-c 0		
State: S423	a>b,c>d,-(a>d),(a*-c	d),-d>-c,b*-c 0		
State: S424	a>b,c>d,-(a>d),(a*-c Action: 3 Action: 3 Action: 3 Action: 8 Action: 8 Action: 9	d),-d>-c,b To State: 678 To State: 429 To State: 425 To State: 427 To State: 426 To State: 428	Prob: 16.6666666666667 Prob: 25 Prob: 16.66666666666667 Prob: 8.33333333333333 Prob: 25 Prob: 8.33333333333333333	Times: 2 Times: 3 Times: 2 Times: 1 Times: 3 Times: 1

State: S425	a>b,c>d,-(a>d),(a*-c	d),-d>-c,b,b*-d 0		
State: S426	a>b,c>d,-(a>d),(a*-c	d),-d>-c,b,b*-c 0		
State: S427	a>b,c>d,-(a>d),(a*-c	d),-d>-c,b,b>d 0		
State: S428	a>b,c>d,-(a>d),(a*-c	d),-d>-c,b,(a>b)+(c>	-d) 0	
State: S429	a>b,c>d,-(a>d),(a*- Action: 10	d),-d>-c,b,-c To State: 6	Prob: 100	Times: 3
State: S430	a>b,c>d,-(a>d),a*-d	,-c 0		
State: S431	a>b,c>d,-(a>d),a*-d	,-(-a+b) 0		
State: S432	a>b,c>d,-(a>d),a*-d Action: 28	,-(a*-b) To State: 433	Prob: 100	Times: 1
State: S433	a>b,c>d,-(a>d),a*-d	,-(a*-b),-a+b		
State: S434	a>b,c>d,-(a>d),-(-d>-a),-d>-c			
State: S435	a>b,c>d,-(a>d),-a+b	o,-c+d,-c 0		
State: S436	a>b,c>d,-(a>d),-a+b Action: 4 Action: 30 Action: 30 Action: 30	0,-c+d,-(-d>-a) To State: 437 To State: 643 To State: 642 To State: 438	Prob: 25 Prob: 25 Prob: 25 Prob: 25	Times: 1 Times: 1 Times: 1 Times: 1
State: S437	a>b,c>d,-(a>d),-a+b	o,-c+d,-(-d>-a),d> 0		
State: S438	a>b,c>d,-(a>d),-a+b Action: 27 Action: 27	0,-c+d,-(-d>-a),-(-a+ To State: 440 To State: 439	d) Prob: 50 Prob: 50	Times: 1 Times: 1
State: S439	a>b,c>d,-(a>d),-a+b	o,-c+d,-(-d>-a),-(-a+	d),a*-d 0	

State: S440	a>b,c>d,-(a>d),-a+b, Action: 9 Action: 29	-c+d,-(-d>-a),-(-a+ To State: 441 To State: 442	,	Times: 1 Times: 1
State: S441	a>b,c>d,-(a>d),-a+b,	-c+d,-(-d>-a),-(-a+	d),a*-d,-d 0	
State: S442	a>b,c>d,-(a>d),-a+b, Action: 3	-c+d,-(-d>-a),-(-a+ To State: 443		Times: 1
State: S443	a>b,c>d,-(a>d),-a+b,	-c+d,-(-d>-a),-(-a+	d),a*-d,-d>-c,-c 0	
State: S444	a>b,c>d,-(a>d),-(-a+o Action: 2 Action: 2	d),a*-d,-d>-c,-c,-a+ To State: 446 To State: 445	b Prob: 50 Prob: 50	Times: 1 Times: 1
State: S445	a>b,c>d,-(a>d),-(-a+d	d),a*-d,-d>-c,-c,-a+	-b,b 0	
State: S446	a>b,c>d,-(a>d),-(-a+o Action: 10	d),a*-d,-d>-c,-c,-a+ To State: 6	b,b Prob: 100	Times: 1
State: S447	a>b,c>d,-(a>d),(a*c): (a*c)+(b*d) Action: 28	>(b*d),- To State: 448	Prob: 100	Times: 1
State: S448	a>b,c>d,-(a>d),(a*c): Action: 30	>(b*d),-(a*c)+(b*d) To State: 449		Times: 1
State: S449	a>b,c>d,-(a>d),(a*c): Action: 27	>(b*d),-(a*c)+(b*d) To State: 450	,(-a+-c)+(b*d),-(-a+d) Prob: 100	Times: 1
State: S450	a>b,c>d,-(a>d),(a*c): Action: 2 Action: 2 Action: 4 Action: 4	>(b*d),-(a*c)+(b*d) To State: 452 To State: 451 To State: 453 To State: 451	,(-a+-c)+(b*d),-(-a+d),a*-d Prob: 20 Prob: 20 Prob: 20 Prob: 40	Times: 1 Times: 1 Times: 1 Times: 2
State: S451	a>b,c>d,-(a>d),(a*c):	>(b*d),-(a*c)+(b*d)	,(-a+-c)+(b*d),-(-a+d),a*-d,-c 0	
State: S452	a>b,c>d,-(a>d),(a*c):	>(b*d),-(a*c)+(b*d)	,(-a+-c)+(b*d),-(-a+d),a*-d,b*-c 0	

State:				
S453	a>b,c>d,-(a>d),(a*c): Action: 3		-a+-c)+(b*d),-(-a+d),a*-d,-c Prob: 100	Times: 1
State: S454	a>b,c>d,-(a>d),(a*c) Action: 10	>(b*d),-(a*c)+(b*d),( To State: 6	-a+-c)+(b*d),-(-a+d),a*-d,-c,b Prob: 100	Times: 1
State: S455	a>b,c>d,-(a>d),-(a*-b Action: 28 Action: 28	o),-a+b,-(c*-d),-c+d,( To State: 457 To State: 456	(a*-d) Prob: 33.3333333333333 Prob: 66.66666666666667	Times: 1 Times: 2
State: S456	a>b,c>d,-(a>d),-(a*-b	o),-a+b,-(c*-d),-c+d,	(a*-d),-(-a+d) 0	
State: S457	a>b,c>d,-(a>d),-(a*-b	o),-a+b,-(c*-d),-c+d,(	(a*-d),a+-d 0	
State: S458	a>b,c>d,-(a>d),-(-d>- Action: 3 Action: 3	-a),-(d+-a),-d*a To State: 460 To State: 459	Prob: 66.6666666666667 Prob: 33.33333333333333	Times: 2 Times: 1
State: S459	a>b,c>d,-(a>d),-(-d>- 0	-a),-(d+-a),-d*a,b		
State: S460	a>b,c>d,-(a>d),-(-d>- Action: 4 Action: 30	-a),-(d+-a),-d*a,b To State: 461 To State: 582	Prob: 50 Prob: 50	Times: 1 Times: 1
State: S461	a>b,c>d,-(a>d),-(-d>- Action: 10	-a),-(d+-a),-d*a,b,-c To State: 6	Prob: 100	Times: 1
State: S462	a>b,c>d,-(a>d),-(b>d Action: 3 Action: 3	l) To State: 464 To State: 463	Prob: 50 Prob: 50	Times: 1 Times: 1
State: S463	a>b,c>d,-(a>d),-(b>d	l),-(b>c) 0		
State: S464	a>b,c>d,-(a>d),-(b>d Action: 30	l),-(b>c) To State: 465	Prob: 100	Times: 1
State: S465	a>b,c>d,-(a>d),-(b>d Action: 27	l),-(b>c),-(-b+c) To State: 6	Prob: 100	Times: 1
State:	a>b,c>d,-(a>d),b>c 0	)		

S466				
State: S467	a>b,c>d,-(a>d),b 0			
State: S468	a>b,c>d,-(a>d),(a>	d) 0		
State: S469	a>b,c>d,-(a>d),-(-a+	-d),a*-d,-(c*-d)		
State: S470	a>b,c>d,-(a>d),-a+b	o,-c+d,-(-a+d),a*-d,a	a 0	
State: S471	a>b,c>d,-(a>d),-a+b Action: 30	o,-c+d,-(-a+d),a*-d,- To State: 472	d>-c Prob: 100	Times: 1
State: S472	a>b,c>d,-(a>d),-a+b Action: 1 Action: 4	o,-c+d,-(-a+d),a*-d,- To State: 473 To State: 474	d>-c,-c+d Prob: 50 Prob: 50	Times: 1 Times: 1
State: S473	a>b,c>d,-(a>d),-a+b,-c+d,-(-a+d),a*-d,-d>-c,-c+d,a*-c 0			
State: S474	a>b,c>d,-(a>d),-a+b,-c+d,-(-a+d),a*-d,-d>-c,-c+d,b*-c 0			
State: S475	a>b,c>d,-(a>d),-(-a+d),a+-d 0			
State:	a>b,c>d,-(a>d),-(-a+d),a*-d,-d>-c,-b>-			
S476	a Action: 30 Action: 32	To State: 478 To State: 477	Prob: 50 Prob: 50	Times: 1 Times: 1
State: S477	a>b,c>d,-(a>d),-(-a+	-d),a*-d,-d>-c,-b>-a	.,-b*-d 0	
State: S478	a>b,c>d,-(a>d),-(-a+ Action: 3 Action: 27 Action: 28	-d),a*-d,-d>-c,-b>-a To State: 479 To State: 479 To State: 480	,b+-a Prob: 20 Prob: 40 Prob: 40	Times: 1 Times: 2 Times: 2
State: S479	a>b,c>d,-(a>d),-(-a+	-d),a*-d,-d>-c,-b>-a	.,b+-a,b*-a 0	
State: S480	a>b,c>d,-(a>d),-(-a+	-d),a*-d,-d>-c,-b>-a	.,b+-a,-(-b*a) 0	
State:	a>b,c>d,-(a>d),(a*-c	d),a*-b 0		

State: S482	a>b,c>d,-(a>d),-(-a+d),a*-d,-a+b,b Action: 30 To State: 483		Times: 3
State: S483	a>b,c>d,-(a>d),-(-a+d),a*-d,-a+b,b Action: 2 To State: 760 Action: 2 To State: 717 Action: 10 To State: 6	0 Prob: 40	Times: 2 Times: 2 Times: 1
State: S484	a>b,c>d,-(a>d),-(-a+d),a*-b 0		
State: S485	a>b,c>d,-(a>d),(a*c)>(b*d),-(-a+d),	,a*-d,b 0	
State: S486	a>b,c>d,-(a>d),(a*c)>(b*d),-(-a+d), Action: 4 To State: 487		Times: 3
State: S487	a>b,c>d,-(a>d),(a*c)>(b*d),-(-a+d), Action: 9 To State: 657 Action: 10 To State: 6		Times: 1 Times: 3
State: S488	a>b,c>d,-(a>d),-b>-a,-d>-c,(a*-d) Action: 28 To State: 489 Action: 30 To State: 490		Times: 1 Times: 1
State: S489	a>b,c>d,-(a>d),-b>-a,-d>-c,(a*-d),-	a+d 0	
State: S490	a>b,c>d,-(a>d),-b>-a,-d>-c,(a*-d),- Action: 30 To State: 49		Times: 1
State: S491	a>b,c>d,-(a>d),-b>-a,-d>-c,(a*-d),- Action: 3 To State: 492	-	Times: 1
State: S492	a>b,c>d,-(a>d),-b>-a,-d>-c,(a*-d),- Action: 4 To State: 493		Times: 1
State: S493	a>b,c>d,-(a>d),-b>-a,-d>-c,(a*-d),- Action: 10 To State: 6	a+b,-c+d,b,-c Prob: 100	Times: 1
State: S494	a>b,c>d,-(a>d),a+-d 0		

S481

State: S495	a>b,c>d,-(a>d),-(a*-b),-a+b,-(c*-d),-a*b 0				
State: S496	a>b,c>d,-(a>d),-(a*-	b),-a+b,-(c*-d),-c+c	l,-a>-d 0		
State: S497	a>b,c>d,-(a>d),-(a*- Action: 4	b),-a+b,-(c*-d),-c+c To State: 498	l,a*-d Prob: 100	Times: 1	
State: S498	a>b,c>d,-(a>d),-(a*- Action: 29 Action: 29	b),-a+b,-(c*-d),-c+c To State: 500 To State: 499	d,a*-d,-c Prob: 40 Prob: 60	Times: 2 Times: 3	
State: S499	a>b,c>d,-(a>d),-(a*-	b),-a+b,-(c*-d),-c+c	l,a*-d,-c,a>d 0		
State: S500	a>b,c>d,-(a>d),-(a*-	b),-a+b,-(c*-d),-c+c	l,a*-d,-c,d>a 0		
State: S501	a>b,c>d,-(a>d),-(-a-	⊦d),a*-d 0			
State: S502	a>b,c>d,-(a>d),-(-a- Action: 1 Action: 7	-d),a*-d,b*-d To State: 6 To State: 503	Prob: 50 Prob: 50	Times: 1 Times: 1	
State: S503	a>b,c>d,-(a>d),-(-a+d),a*-d,b*-d,b*-c 0				
State: S504	a>b,c>d,-(a>d),-(-a-	⊦d),a*-d,-(b>d) 0			
State: S505	a>b,c>d,-(a>d),-(-a- Action: 3 Action: 3 Action: 27	-d),a*-d,(a*c)>(b*d) To State: 684 To State: 506 To State: 542	,-(a*c)+(b*d) Prob: 40 Prob: 40 Prob: 20	Times: 2 Times: 2 Times: 1	
State: S506	a>b,c>d,-(a>d),-(-a- Action: 4	⊦d),a*-d,(a*c)>(b*d) To State: 507	,-(a*c)+(b*d),b Prob: 100	Times: 2	
State: S507	a>b,c>d,-(a>d),-(-a- Action: 10	-d),a*-d,(a*c)>(b*d) To State: 6	,-(a*c)+(b*d),b,-c Prob: 100	Times: 2	
State: S508	a>b,c>d,-(a>d),-(-a-	⊦d),a*-d,a 0			

State: S509	a>b,c>d,-(a>d),(a*- Action: 27	d),-(-a+d),-(-a+d) To State: 510	Prob: 100	Times: 1
State: S510	a>b,c>d,-(a>d),(a*- Action: 30	d),-(-a+d),-(-a+d),a* To State: 511	-d Prob: 100	Times: 1
State: S511	a>b,c>d,-(a>d),(a*- Action: 4	d),-(-a+d),-(-a+d),a* To State: 512		Times: 1
State: S512	a>b,c>d,-(a>d),(a*- Action: 2	d),-(-a+d),-(-a+d),a* To State: 513		Times: 1
State: S513	a>b,c>d,-(a>d),(a*- Action: 30	d),-(-a+d),-(-a+d),a* To State: 514		Times: 1
State: S514	a>b,c>d,-(a>d),(a*- Action: 2	d),-(-a+d),-(-a+d),a* To State: 515		Times: 1
State: S515	a>b,c>d,-(a>d),(a*- Action: 10	d),-(-a+d),-(-a+d),a* To State: 6	-d,-a+b,b,b,-c+d,-c Prob: 100	Times: 1
State: S516	a>b,c>d,-(a>d),-a+b	o,-c+d,a+-d 0		
State: S517	a>b,c>d,-(a>d),(a*-	d),c 0		
State: S518	a>b,c>d,-(a>d),-d>- Action: 27	c,-(-a+d) To State: 519	Prob: 100	Times: 2
State: S519	a>b,c>d,-(a>d),-d>- Action: 3 Action: 3	c,-(-a+d),a*-d To State: 639 To State: 520	Prob: 50 Prob: 50	Times: 1 Times: 1
State: S520	a>b,c>d,-(a>d),-d>- Action: 3	c,-(-a+d),a*-d,b To State: 521	Prob: 100	Times: 1
State: S521	a>b,c>d,-(a>d),-d>- Action: 10	c,-(-a+d),a*-d,b,-c To State: 6	Prob: 100	Times: 1
State: S522	a>b,c>d,-(a>d),-a+b d)	o,-(a*-b),-c+d,-(c*-		

	186

	Action: 31 Action: 31 Action: 31	To State: 525 To State: 524 To State: 523	Prob: 33.33333333333333 Prob: 33.33333333333333 Prob: 33.3333333333333333	Times: 1 Times: 1 Times: 1
State: S523	a>b,c>d,-(a>d),-a+b	o,-(a*-b),-c+d,-(c*-d)	,(a*-d) 0	
State: S524	a>b,c>d,-(a>d),-a+b	o,-(a*-b),-c+d,-(c*-d)	,(a*d) 0	
State: S525	a>b,c>d,-(a>d),-a+b Action: 30	o,-(a*-b),-c+d,-(c*-d) To State: 526	,(a*-d) Prob: 100	Times: 1
State: S526	a>b,c>d,-(a>d),-a+b	o,-(a*-b),-c+d,-(c*-d)	,(a*-d),b*-c 0	
State: S527	a>b,c>d,-(a>d),(a>b	o)+-(a>d) 0		
State: S528	a>b,c>d,-(a>d),b*-d	0		
State: S529	a>b,c>d,-(a>d),b*-c	0		
State: S530	a>b,c>d,-(a>d),-(-a- Action: 3 Action: 4	⊦d),a*-d,-d>-c,b To State: 531 To State: 531	Prob: 66.6666666666666 Prob: 33.333333333333333	Times: 2 Times: 1
State: S531	a>b,c>d,-(a>d),-(-a- Action: 10 Action: 10	⊦d),a*-d,-d>-c,b,-c To State: 801 To State: 6	Prob: 33.3333333333333 Prob: 66.66666666666667	Times: 1 Times: 2
State: S532	a>b,c>d,-(a>d),a*-d Action: 2	,-a+b To State: 533	Prob: 100	Times: 1
State: S533	a>b,c>d,-(a>d),a*-d Action: 4	,-a+b,b To State: 534	Prob: 100	Times: 1
State: S534	a>b,c>d,-(a>d),a*-d Action: 10	,-a+b,b,-c To State: 6	Prob: 100	Times: 1
State: S535	a>b,c>d,-(a>d),-a>-	d		
State: S536	a>b,c>d,-(a>d),-(-a*	d) 0		

State:						
S537	a>b,c>d,-(a>d),b					
State: S538	a>b,c>d,-(a>d),-(-a- 0	⊦d),a*-d,-c+d,-a*b				
State: S539	a>b,c>d,-(a>d),-(-a-	⊦d),a*-d,-c+d,-a+b,·	-a>-d 0			
State: S540	a>b,c>d,-(a>d),-(-a-	⊦-d) 0				
State: S541	a>b,c>d,-(a>d),-(-a-	⊦d),a+d 0				
State: S542	a>b,c>d,-(a>d),-(-a-	⊦d),a*-d,(a*c)>(b*d)	),-(a*c)+(b*d),(-a+-c)+(b*d)			
State: S543	a>b,c>d,-(a>d),-(a> Action: 30	d) To State: 544	Prob: 100	Times: 2		
State: S544	a>b,c>d,-(a>d),-(a> Action: 27	d),-(-a+d) To State: 545	Prob: 100	Times: 2		
State: S545	a>b,c>d,-(a>d),-(a> Action: 3 Action: 3	d),-(-a+d),a*-d To State: 547 To State: 546	Prob: 50 Prob: 50	Times: 2 Times: 2		
State: S546	a>b,c>d,-(a>d),-(a>	a>b,c>d,-(a>d),-(a>d),-(-a+d),a*-d,b 0				
State: S547	a>b,c>d,-(a>d),-(a> Action: 4 Action: 4	d),-(-a+d),a*-d,b To State: 549 To State: 548	Prob: 40 Prob: 60	Times: 2 Times: 3		
State: S548	a>b,c>d,-(a>d),-(a>	d),-(-a+d),a*-d,b,-c	0			
State: S549	a>b,c>d,-(a>d),-(a> Action: 10	d),-(-a+d),a*-d,b,-c To State: 6	Prob: 100	Times: 2		
State: S550	a>b,c>d,-(a>d),-a+b	o,-c+d,-(-a+d),a*-d,l	D,-C,-C			
State: S551	a>b,c>d,-(a>d),-b>- Action: 27	a,-a+b To State: 781	Prob: 50	Times: 1		

	Action: 30	To State: 552	Prob: 50	Times: 1	
State: S552	a>b,c>d,-(a>d),-b>-a Action: 7	a,-a+b,-c+d To State: 553	Prob: 100	Times: 1	
State: S553	a>b,c>d,-(a>d),-b>-a Action: 5 Action: 5 Action: 30	a,-a+b,-c+d,(-b+c)> To State: 555 To State: 554 To State: 556	(-a+d) Prob: 33.33333333333333 Prob: 33.3333333333333 Prob: 33.3333333333333333	Times: 1 Times: 1 Times: 1	
State: S554	a>b,c>d,-(a>d),-b>-a	a,-a+b,-c+d,(-b+c)>	(-a+d),-b+c 0		
State: S555	a>b,c>d,-(a>d),-b>-a	a,-a+b,-c+d,(-b+c)>	(-a+d),-(-b+c) 0		
State: S556	a>b,c>d,-(a>d),-b>-a Action: 4	a,-a+b,-c+d,(-b+c)> To State: 557	(-a+d),-(-a+d) Prob: 100	Times: 1	
State: S557	a>b,c>d,-(a>d),-b>-a Action: 28	a,-a+b,-c+d,(-b+c)> To State: 6	(-a+d),-(-a+d),-(-b+c) Prob: 100	Times: 1	
State: S558	a>b,c>d,-(a>d),-a+b	,-c+-d 0			
State: S559	a>b,c>d,-(a>d),-a+b	,c-+d 0			
State: S560	a>b,c>d,-(a>d),-a+b Action: 27 Action: 30	,-(-a+d),a*-d,-b>-a To State: 562 To State: 561	Prob: 66.6666666666667 Prob: 33.3333333333333333	Times: 2 Times: 1	
State: S561	a>b,c>d,-(a>d),-a+b	,-(-a+d),a*-d,-b>-a,-	a>-d 0		
State: S562	a>b,c>d,-(a>d),-a+b,-(-a+d),a*-d,-b>-a,-a+d 0				
State: S563	a>b,c>d,-(a>d),-a+b,-c>d 0				
State: S564	a>b,c>d,-(a>d),(-a+d) 0				
State: S565	a>b,c>d,-(a>d),-c+d	,-(-a+d),a*-d,b,-c,b*	-d 0		
State:	a>b,c>d,-(a>d),-(-a+d),a*-d,-c+d,-d 0				

	189

S566					
State: S567	a>b,c>d,-(a>d),-(-a+d),a*-d,-c+d,-c,-a+b,a 0				
State: S568	a>b,c>d,-(a>d),-(-a+d),a*-d,-c+d,-c,-a+b,b,b*-c 0				
State: S569	a>b,c>d,-(a>d),c>-d 0				
State: S570	a>b,c>d,-(a>d),c>-a 0				
State: S571	a>b,c>d,-(a>d),b>-d 0				
State: S572	a>b,c>d,-(a>d),a*-d,b*-d 0				
State: S573	a>b,c>d,-(a>d),(a*d) 0				
State: S574	a>b,c>d,-(a>d),-(-a+d),a*-d,b,-c+d,-c>-d 0				
State: S575	a>b,c>d,-(a>d),-(-a+d),a*-d,b,-c+d,-d>-c Action: 3 To State: 821 Prob: 50 Times: 1 Action: 30 To State: 576 Prob: 50 Times: 1				
State: S576	a>b,c>d,-(a>d),-(-a+d),a*-d,b,-c+d,-d>-c,-c+d Action: 3 To State: 577 Prob: 100 Times: 1				
State: S577	a>b,c>d,-(a>d),-(-a+d),a*-d,b,-c+d,-d>-c,-c+d,-c Action: 10 To State: 6 Prob: 100 Times: 1				
State: S578	a>b,c>d,-(a>d),(a*-d),b,b*-d 0				
State: S579	a>b,c>d,-(a>d),(a*-d),b,-(c*-d) Action: 30 To State: 580 Prob: 100 Times: 1				
State: S580	a>b,c>d,-(a>d),(a*-d),b,-(c*-d),-c+d				
State: S581	a>b,c>d,-(a>d),-(-d>-a),-(d+-a),-d+a 0				
State:	a>b,c>d,-(a>d),-(-d>-a),-(d+-a),-d*a,b,-c+d				

0001				
State: S583	a>b,c>d,-(a>d),-(a+	-d) 0		
State: S584	a>b,c>d,-(a>d),(a*-c Action: 4 Action: 4 Action: 4	d),-c,-b>-a To State: 587 To State: 586 To State: 585	Prob: 11.1111111111111 Prob: 11.1111111111111 Prob: 77.7777777777778	Times: 1 Times: 1 Times: 7
State: S585	a>b,c>d,-(a>d),(a*-c	d),-c,-b>-a,b 0		
State: S586	a>b,c>d,-(a>d),(a*-c	d),-c,-b>-a,b 0		
State: S587	a>b,c>d,-(a>d),(a*-c Action: 10	l),-c,-b>-a,b To State: 6	Prob: 100	Times: 1
State: S588	a>b,c>d,-(a>d),a+c	0		
State: S589	a>b,c>d,-(a>d),(a+c	)>(b+d),(a+c)>b 0		
State: S590	a>b,c>d,-(a>d),(a+c	)>(b+d),-a+-d 0		
State: S591	a>b,c>d,-(a>d),(a+c	)>(b+d),a+-d 0		
State: S592	a>b,c>d,-(a>d),(a+c Action: 29 Action: 30	)>(b+d),-c+d To State: 593 To State: 594	Prob: 50 Prob: 50	Times: 1 Times: 1
State: S593	a>b,c>d,-(a>d),(a+c	)>(b+d),-c+d,-a+-d	0	
State: S594	a>b,c>d,-(a>d),(a+c Action: 30	)>(b+d),-c+d,-(-a+d To State: 595	) Prob: 100	Times: 1
State: S595	a>b,c>d,-(a>d),(a+c Action: 2 Action: 30	)>(b+d),-c+d,-(-a+d To State: 596 To State: 597	l),-a+b Prob: 50 Prob: 50	Times: 1 Times: 1
State: S596	a>b,c>d,-(a>d),(a+c	)>(b+d),-c+d,-(-a+d	l),-a+b,b 0	

State: S597	a>b,c>d,-(a>d),(a+c)	)>(b+d),-c+d,-(-a+d)	,-a+b,-(a+c)+(b+d)	
State: S598	a>b,c>d,-(a>d),-(-a+ Action: 30	d),-a+b,b To State: 599	Prob: 100	Times: 1
State: S599	a>b,c>d,-(a>d),-(-a+ Action: 2	d),-a+b,b,-c+d To State: 600	Prob: 100	Times: 1
State: S600	a>b,c>d,-(a>d),-(-a+ Action: 10	d),-a+b,b,-c+d,-c To State: 6	Prob: 100	Times: 1
State: S601	a>b,c>d,-(a>d),-a+b,	,c>d 0		
State: S602	a>b,c>d,-(a>d),-a+b, 0	,-(-a+d),a*-d,a*-b		
State: S603	a>b,c>d,-(a>d),-b 0			
State: S604	a>b,c>d,-(a>d),-(-a+	d),a*-d,-c,-c*a 0		
State: S605	a>b,c>d,-(a>d),-(-a+	d),a*-d,-a*b 0		
State: S606	a>b,c>d,-(a>d),-a+b,	,-c+d,a*-d,-c 0		
State: S607	a>b,c>d,-(a>d),-a+b,	,-c+d,a*-d,d*-d 0		
State: S608	a>b,c>d,-(a>d),-a+b,	,-c+d,a*-d,-a*a 0		
State: S609	a>b,c>d,-(a>d),-(-a+	d),a*-d,-d>-c,b*-d 0		
State: S610	a>b,c>d,-(a>d),-(-a+	d),a*-d,-d>-c 0		
State: S611	a>b,c>d,-(a>d),-(-a+	d),a*-d,a>b 0		
State: S612	a>b,c>d,-(a>d),a*-d,	-c,b*-c 0		
State: S613	a>b,c>d,-(a>d),a*-d,	-c,a>(b*-c) 0		

State: S614	a>b,c>d,-(a>d),a*-d,-c,b 0				
State: S615	a>b,c>d,-(a>d),b+c	0			
State: S616	a>b,c>d,-(a>d),-(-a- Action: 27	+d),-(-a+d) To State: 617	Prob: 100	Times: 1	
State: S617	a>b,c>d,-(a>d),-(-a- Action: 3 Action: 3	+d),-(-a+d),a*-d To State: 619 To State: 618	Prob: 50 Prob: 50	Times: 1 Times: 1	
State: S618	a>b,c>d,-(a>d),-(-a-	+d),-(-a+d),a*-d,b 0			
State: S619	a>b,c>d,-(a>d),-(-a- Action: 29	+d),-(-a+d),a*-d,b To State: 620	Prob: 100	Times: 1	
State: S620	a>b,c>d,-(a>d),-(-a- Action: 3	+d),-(-a+d),a*-d,b,-d To State: 621	>-c Prob: 100	Times: 1	
State: S621	a>b,c>d,-(a>d),-(-a- Action: 10	+d),-(-a+d),a*-d,b,-d To State: 6	>-c,-c Prob: 100	Times: 1	
State: S622	a>b,c>d,-(a>d),(a*-	d),b*-c 0			
State: S623	a>b,c>d,-(a>d),(a*-0 0	d),(a*c)>(b*d),a>d			
State: S624	a>b,c>d,-(a>d),(a*-	d),(a*c)>(b*d),-c>-d	0		
State: S625	a>b,c>d,-(a>d),(a*-d),(a*c)>(b*d),-b>-				
0020	a Action: 29	To State: 626	Prob: 100	Times: 1	
State: S626	a>b,c>d,-(a>d),(a*-d),(a*c)>(b*d),-b>-a,-d>-c				
State: S627	a>b,c>d,-(a>d),-a+b Action: 31	o,-d>-c To State: 628	Prob: 100	Times: 1	
State: S628	a>b,c>d,-(a>d),-a+t Action: 3	o,-d>-c,a*-d To State: 629	Prob: 100	Times: 1	

State: S629	a>b,c>d,-(a>d),-a+k Action: 3	o,-d>-c,a*-d,-c To State: 630	Prob: 100	Times: 1
State: S630	a>b,c>d,-(a>d),-a+b Action: 10	o,-d>-c,a*-d,-c,b To State: 6	Prob: 100	Times: 1
State: S631	a>b,c>d,-(a>d),-(-a-	+d),a*-d,b,-c,b+-c 0		
State: S632	a>b,c>d,-(a>d),(a*c	e)>(b*d),-(-a+d),a*-d	,-d 0	
State: S633	a>b,c>d,-(a>d),-(-a-	+d),a*-d,-a+b,-c+d,b	o*-c 0	
State: S634	a>b,c>d,-(a>d),-a+b Action: 2 Action: 5	o,-(-a+d),a*-d,b,-c+c To State: 635 To State: 708	Prob: 66.66666666666667 Prob: 33.33333333333333	Times: 2 Times: 1
State: S635	a>b,c>d,-(a>d),-a+b Action: 10	o,-(-a+d),a*-d,b,-c+c To State: 6	l,-c Prob: 100	Times: 2
State: S636	a>b,c>d,-(a>d),-(-a- Action: 3	+d),(a*-d) To State: 637	Prob: 100	Times: 1
State: S637	a>b,c>d,-(a>d),-(-a- Action: 4	+d),(a*-d),b To State: 638	Prob: 100	Times: 1
State: S638	a>b,c>d,-(a>d),-(-a- Action: 10	+d),(a*-d),b,-c To State: 6	Prob: 100	Times: 1
State: S639	a>b,c>d,-(a>d),-d>- Action: 3	c,-(-a+d),a*-d,-c To State: 640	Prob: 100	Times: 1
State: S640	a>b,c>d,-(a>d),-d>- Action: 10	c,-(-a+d),a*-d,-c,b To State: 6	Prob: 100	Times: 1
State: S641	a>b,c>d,-(a>d),-a+b	o,-c+d,-(a*-d) 0		
State: S642	a>b,c>d,-(a>d),-a+b	o,-c+d,-(-d>-a),-(d>-	a) 0	

State: S643	a>b,c>d,-(a>d),-a+b Action: 31	9,-c+d,-(-d>-a),-(d+-a To State: 644	a) Prob: 100	Times: 3
State: S644	a>b,c>d,-(a>d),-a+b	,-c+d,-(-d>-a),-(d+-a	a),-(-d*a) 0	
State: S645	a>b,c>d,-(a>d),-d>-d	c,-a>-d 0		
State: S646	a>b,c>d,-(a>d),-d>-(	c,a*-d,(-d*a)>(-c*b)	0	
State:	a>b,c>d,-(a>d),-d>-(	c,a*-d,(a*-d)>(b*-		
S647	c) Action: 3 Action: 3	To State: 6 To State: 648	Prob: 33.33333333333333 Prob: 66.66666666666667	Times: 1 Times: 2
State: S648	a>b,c>d,-(a>d),-d>-(	c,a*-d,(a*-d)>(b*-c),	b*-c 0	
State: S649	a>b,c>d,-(a>d),-(-a+	-d),a*-d,-c+d,b 0		
State: S650	a>b,c>d,-(a>d),-(-a+ Action: 4 Action: 4	-d),a*-d,-c+d,b To State: 652 To State: 651	Prob: 50 Prob: 50	Times: 1 Times: 1
State: S651	a>b,c>d,-(a>d),-(-a+	-d),a*-d,-c+d,b,-c 0		
State: S652	a>b,c>d,-(a>d),-(-a+ Action: 10	-d),a*-d,-c+d,b,-c To State: 6	Prob: 100	Times: 1
State: S653	a>b,c>d,-(a>d),c>b	0		
State: S654	a>b,c>d,-(a>d),-a+b	,-c+d,b+-c 0		
State: S655	a>b,c>d,-(a>d),-a+b Action: 10	,-c+d,b+-c To State: 6	Prob: 100	Times: 1
State: S656	a>b,c>d,-(a>d),(a*c)	)>(b*d),(a*d)>(b*d) (	0	
State: S657	a>b,c>d,-(a>d),(a*c)	)>(b*d),-(-a+d),a*-d,	b,-c,b*-c 0	
State:	a>b,c>d,-(a>d),-(a+	-b) 0		

State: S659	a>b,c>d,-(a>d),a*-d, Action: 3	b,-d>-c To State: 660	Prob: 100	Times: 1
State: S660	a>b,c>d,-(a>d),a*-d, Action: 10	b,-d>-c,-c To State: 6	Prob: 100	Times: 1
State: S661	a>b,c>d,-(a>d),(a+c Action: 30	)>(b+d),-(a+c)+(b+c To State: 662	l) Prob: 100	Times: 1
State: S662	a>b,c>d,-(a>d),(a+c Action: 27 Action: 27	)>(b+d),-(a+c)+(b+c To State: 664 To State: 663	l),-(-a+d) Prob: 50 Prob: 50	Times: 1 Times: 1
State: S663	a>b,c>d,-(a>d),(a+c	)>(b+d),-(a+c)+(b+c	l),-(-a+d),a+-d 0	
State: S664	a>b,c>d,-(a>d),(a+c Action: 3 Action: 3	)>(b+d),-(a+c)+(b+c To State: 666 To State: 665	l),-(-a+d),a*-d Prob: 50 Prob: 50	Times: 1 Times: 1
State: S665	a>b,c>d,-(a>d),(a+c	)>(b+d),-(a+c)+(b+c	l),-(-a+d),a*-d,b 0	
State: S666	a>b,c>d,-(a>d),(a+c Action: 4 Action: 4	)>(b+d),-(a+c)+(b+c To State: 668 To State: 667	l),-(-a+d),a*-d,b Prob: 50 Prob: 50	Times: 1 Times: 1
State: S667	a>b,c>d,-(a>d),(a+c	)>(b+d),-(a+c)+(b+c	l),-(-a+d),a*-d,b,c 0	
State: S668	a>b,c>d,-(a>d),(a+c Action: 10	)>(b+d),-(a+c)+(b+c To State: 6	l),-(-a+d),a*-d,b,-c Prob: 100	Times: 1
State: S669	a>b,c>d,-(a>d),-c+d	,-(a*-b)		
State: S670	a>b,c>d,-(a>d),-a+b Action: 10	,a*-d,-c To State: 6	Prob: 100	Times: 1
State: S671	a>b,c>d,-(a>d),-b>-a	a,b*-a 0		

State: a>b,c>d,-(a>d),-c>-d 0

S658

195

3072				
State: S673	a>b,c>d,-(a>d),-d>-o Action: 3 Action: 3	c,(a*-d) To State: 727 To State: 674	Prob: 60 Prob: 40	Times: 3 Times: 2
State: S674	a>b,c>d,-(a>d),-d>-d Action: 3	c,(a*-d),b To State: 675	Prob: 100	Times: 2
State: S675	a>b,c>d,-(a>d),-d>-o Action: 10	c,(a*-d),b,-c To State: 6	Prob: 100	Times: 2
State: S676	a>b,c>d,-(a>d),(a*c)	)>(b*d),-(-a+d),a*-d	,-(a*c)+(b*d)	
State: S677	a>b,c>d,-(a>d),(a*-c	d),-d>-c,b*-d 0		
State: S678	a>b,c>d,-(a>d),(a*-c	d),-d>-c,b,-c 0		
State: S679	a>b,c>d,-(a>d),-(-a+	-d),a*-d,-d>-c,b>-c	0	
State: S680	a>b,c>d,-(a>d),a*-d	,-d>-c,b>d 0		
State: S681	a>b,c>d,-(a>d),a*-d Action: 3	,-d>-c,b To State: 682	Prob: 100	Times: 1
State: S682	a>b,c>d,-(a>d),a*-d Action: 9 Action: 10	,-d>-c,b,-c To State: 6 To State: 683	Prob: 50 Prob: 50	Times: 1 Times: 1
State: S683	a>b,c>d,-(a>d),a*-d,	,-d>-c,b,-c,b*-c 0		
State: S684	a>b,c>d,-(a>d),-(-a+	-d),a*-d,(a*c)>(b*d)	,-(a*c)+(b*d),b 0	
State: S685	a>b,c>d,-(a>d),-(-a+	-d),a*-d,-(a+b) 0		
State: S686	a>b,c>d,-(a>d),-(-a+	-d),a*-d,-a+b,-c+d,(	a+c)>(b+d) 0	
State: S687	a>b,c>d,-(a>d),-(-a+	-d),a*-d,-a+b,-c+d,a	u*-d	

S672

	Action: 9 Action: 30	To State: 689 To State: 688	Prob: 50 Prob: 50	Times: 1 Times: 1
State: S688	a>b,c>d,-(a>d),-(-a+	d),a*-d,-a+b,-c+d,a	*-d,d>a 0	
State: S689	a>b,c>d,-(a>d),-(-a+	d),a*-d,-a+b,-c+d,a	*-d,-d+a 0	
State: S690	a>b,c>d,-(a>d),(a*-d Action: 2	),-c+d To State: 691	Prob: 100	Times: 1
State: S691	a>b,c>d,-(a>d),(a*-d Action: 30	),-c+d,-c To State: 692	Prob: 100	Times: 1
State: S692	a>b,c>d,-(a>d),(a*-d Action: 2	),-c+d,-c,-a+b To State: 693	Prob: 100	Times: 1
State: S693	a>b,c>d,-(a>d),(a*-d Action: 10	),-c+d,-c,-a+b,b To State: 6	Prob: 100	Times: 1
State: S694	a>b,c>d,-(a>d),a+d (	0		
State: S695	a>b,c>d,-(a>d),-(-a+ Action: 27	d),a*-d,-c+d,-b>-a To State: 696	Prob: 100	Times: 1
State: S696	a>b,c>d,-(a>d),-(-a+ Action: 29 Action: 31 Action: 31	d),a*-d,-c+d,-b>-a,a To State: 699 To State: 698 To State: 697	1 <sup>*-d</sup> Prob: 33.33333333333333 Prob: 33.3333333333333 Prob: 33.3333333333333333	Times: 1 Times: 1 Times: 1
State: S697	a>b,c>d,-(a>d),-(-a+	d),a*-d,-c+d,-b>-a,a	a*-d,a>d 0	
State: S698	a>b,c>d,-(a>d),-(-a+	d),a*-d,-c+d,-b>-a,a	a*-d,-(-d>a) 0	
State: S699	a>b,c>d,-(a>d),-(-a+ Action: 1 Action: 29	d),a*-d,-c+d,-b>-a,a To State: 700 To State: 701	u*-d,-(-d>-a) Prob: 50 Prob: 50	Times: 1 Times: 1
State: S700	a>b,c>d,-(a>d),-(-a+	d),a*-d,-c+d,-b>-a,a	u*-d,-(-d>-a),-(-d>b) 0	
-				

State: a>b,c>d,-(a>d),-(-a+d),a\*-d,-c+d,-b>-a,a\*-d,-(-d>-a),-d>-c

	198

S701	Action: 3 Action: 4	To State: 703 To State: 702	Prob: 50 Prob: 50	Times: 1 Times: 1	
State: S702	a>b,c>d,-(a>d),-(-a-	+d),a*-d,-c+d,-b>-a,	a*-d,-(-d>-a),-d>-c,-(b>d) 0		
State: S703	a>b,c>d,-(a>d),-(-a Action: 3	+d),a*-d,-c+d,-b>-a, To State: 704	a*-d,-(-d>-a),-d>-c,-c Prob: 100	Times: 1	
State: S704	a>b,c>d,-(a>d),-(-a Action: 10	+d),a*-d,-c+d,-b>-a, To State: 6	a*-d,-(-d>-a),-d>-c,-c,b Prob: 100	Times: 1	
State: S705	a>b,c>d,-(a>d),-b>c	0			
State: S706	a>b,c>d,-(a>d),(a*-	d),-c 0			
State: S707	a>b,c>d,-(a>d),-(-a-	+d),a*-d,b,b*-d,-d>-0	c,b*-c 0		
State: S708	a>b,c>d,-(a>d),-a+b,-(-a+d),a*-d,b,-c+d,-d 0				
State: S709	a>b,c>d,-(a>d),-(-a+d),a*-d,-(-d>a) 0				
State: S710	a>b,c>d,-(a>d),-(-a Action: 27	+d),-d>-c To State: 711	Prob: 100	Times: 1	
State: S711	a>b,c>d,-(a>d),-(-a Action: 3 Action: 3 Action: 10	,	Prob: 20 Prob: 60 Prob: 20	Times: 1 Times: 3 Times: 1	
State: S712	a>b,c>d,-(a>d),-(-a-	+d),-d>-c,a*-d,b*-c (	)		
State: S713	a>b,c>d,-(a>d),-(-a	+d),-d>-c,a*-d,b 0			
State: S714	a>b,c>d,-(a>d),-(-a Action: 3	+d),-d>-c,a*-d,b To State: 715	Prob: 100	Times: 1	
State: S715	a>b,c>d,-(a>d),-(-a Action: 10	+d),-d>-c,a*-d,b,-c To State: 6	Prob: 100	Times: 1	

State: S716	a>b,c>d,-(a>d),-(a+	b) 0		
State: S717	a>b,c>d,-(a>d),-(-a- Action: 10	-d),a*-d,-a+b,b,-c+d To State: 6	,-c Prob: 100	Times: 2
State: S718	a>b,c>d,-(a>d),-a+b	o,-c+d,-(-a+d),a*-d,b	,c 0	
State: S719	a>b,c>d,-(a>d),-a+b	o,-c+d,-(-a+d),a*-d,b	,-d 0	
State: S720	a>b,c>d,-(a>d),(a*-c	d),-d 0		
State: S721	a>b,c>d,-(a>d),-a+b Action: 2 Action: 29 Action: 30	o,-c+d,-(-a+d),a*-d,b To State: 722 To State: 724 To State: 723	,c+-d Prob: 33.33333333333333 Prob: 33.33333333333333 Prob: 33.333333333333333	Times: 1 Times: 1 Times: 1
State: S722	a>b,c>d,-(a>d),-a+b	),-c+d,-(-a+d),a*-d,b	,c+-d,-c 0	
State: S723	a>b,c>d,-(a>d),-a+b	o,-c+d,-(-a+d),a*-d,b	,c+-d,d>c 0	
State: S724	a>b,c>d,-(a>d),-a+b Action: 29	o,-c+d,-(-a+d),a*-d,b To State: 725	,c+-d,-c>-d Prob: 100	Times: 1
State: S725	a>b,c>d,-(a>d),-a+b Action: 3	o,-c+d,-(-a+d),a*-d,b To State: 726	,c+-d,-c>-d,-d>-c Prob: 100	Times: 1
State: S726	a>b,c>d,-(a>d),-a+b Action: 10	o,-c+d,-(-a+d),a*-d,b To State: 6	,c+-d,-c>-d,-d>-c,-c Prob: 100	Times: 1
State: S727	a>b,c>d,-(a>d),-d>-	c,(a*-d),b*-d 0		
State: S728	a>b,c>d,-(a>d),-a+b Action: 27 Action: 27 Action: 27	9,-c+d,-(-a+d),-(-a+- To State: 731 To State: 730 To State: 729	c) Prob: 33.33333333333333 Prob: 33.33333333333333 Prob: 33.333333333333333	Times: 1 Times: 1 Times: 1
State: S729	a>b,c>d,-(a>d),-a+b	o,-c+d,-(-a+d),-(-a+-	c),a*c 0	

State: S730	a>b,c>d,-(a>d),-a+b,-c+d,-(-a+d),-(-a+-c),a*d 0				
State: S731	a>b,c>d,-(a>d),-a+b Action: 29	o,-c+d,-(-a+d),-(-a+- To State: 732	c),a*-d Prob: 100	Times: 1	
State: S732	a>b,c>d,-(a>d),-a+b Action: 3	o,-c+d,-(-a+d),-(-a+- To State: 733	c),a*-d,-d>-c Prob: 100	Times: 1	
State: S733	a>b,c>d,-(a>d),-a+b Action: 3 Action: 10 Action: 10	0,-c+d,-(-a+d),-(-a+- To State: 734 To State: 6 To State: 735	c),a*-d,-d>-c,-c Prob: 33.33333333333333 Prob: 33.33333333333333 Prob: 33.333333333333333	Times: 1 Times: 1 Times: 1	
State: S734	a>b,c>d,-(a>d),-a+b	o,-c+d,-(-a+d),-(-a+-	c),a*-d,-d>-c,-c,b 0		
State: S735	a>b,c>d,-(a>d),-a+b	o,-c+d,-(-a+d),-(-a+-	c),a*-d,-d>-c,-c,b*-c 0		
State: S736	a>b,c>d,-(a>d),-a+b	o,(a*-d),b 0			
State: S737	a>b,c>d,-(a>d),-a+b Action: 4	o,(a*-d),b To State: 738	Prob: 100	Times: 1	
State: S738	a>b,c>d,-(a>d),-a+b Action: 10	o,(a*-d),b,-c To State: 6	Prob: 100	Times: 1	
State: S739	a>b,c>d,-(a>d),-d>- Action: 30	c,-b>-a To State: 740	Prob: 100	Times: 1	
State: S740	a>b,c>d,-(a>d),-d>- Action: 27	c,-b>-a,-(-a+d) To State: 741	Prob: 100	Times: 1	
State: S741	a>b,c>d,-(a>d),-d>- d Action: 3	c,-b>-a,-(-a+d),a*- To State: 742	Prob: 100	Times: 1	
State: S742	a>b,c>d,-(a>d),-d>- Action: 4			Times: 1	
State: S743	a>b,c>d,-(a>d),-d>- Action: 10	c,-b>-a,-(-a+d),a*-d To State: 6	,b,-c Prob: 50	Times: 1	

	Action: 10	To State: 744	Prob: 50	Times: 1
State: S744	a>b,c>d,-(a>d),-d>-c	c,-b>-a,-(-a+d),a*-d	,b,-c,b*-c 0	
State: S745	a>b,c>d,-(a>d),-a+b	,-(-a+b) 0		
State: S746	a>b,c>d,-(a>d),-a+b	,-(-a+d),a*-d,-d+b 0	)	
State: S747	a>b,c>d,-(a>d),-a+b	,-(-a+d),a*-d,d+b	0	
State: S748	a>b,c>d,-(a>d),-c+d	,b*-c 0		
State: S749	a>b,c>d,-(a>d),-c+d	,-(-a+d),a*-d,\$- 0		
State: S750	a>b,c>d,-(a>d),-c+d 0	,-(-a+d),a*-d,b*-d		
State: S751	a>b,c>d,-(a>d),-(a*-	b),-(c*-d),-a+b,-c+d	,-(-a+d),a*-d,b 0	
State: S752	a>b,c>d,-(a>d),a*-d,	b,-c+d,-c 0		
State: S753	a>b,c>d,-(a>d),-a 0			
State: S754	a>b,c>d,-(a>d),-d>-c	c,(a*-d)>(b*-c) 0		
State: S755	a>b,c>d,-(a>d),-d>-c Action: 27	c,(a*-d)>(b*-c),-(-a+ To State: 756	d) Prob: 100	Times: 1
State: S756	a>b,c>d,-(a>d),-d>-c Action: 3	c,(a*-d)>(b*-c),-(-a+ To State: 6	d),a*-d Prob: 100	Times: 1
State: S757	a>b,c>d,-(a>d),(a*c)	>(b*d),-c+d		
State: S758	a>b,c>d,-(a>d),-a+b	,-c+d,-(-a+d),a*-d,c	*-d 0	
State: S759	a>b,c>d,-(a>d),a*-d,	b,-c,b*-c 0		
State: S760	a>b,c>d,-(a>d),-(-a+	d),a*-d,-a+b,b,-c+d	l,-c 0	

State: S761	a>b,c>d,-(a>d),-b>-(	a*-c) 0		
State: S762	a>b,c>d,-(a>d),-d>-c	c,-a*b 0		
State: S763	a>b,c>d,-(a>d),-(a*-l Action: 30	o),-a+b,-c+d To State: 764	Prob: 100	Times: 1
State: S764	a>b,c>d,-(a>d),-(a*- Action: 31	b),-a+b,-c+d,-(-a+d To State: 765	) Prob: 100	Times: 1
State: S765	a>b,c>d,-(a>d),-(a*- Action: 1 Action: 2	b),-a+b,-c+d,-(-a+d To State: 766 To State: 767	),a*-d Prob: 50 Prob: 50	Times: 1 Times: 1
State: S766	a>b,c>d,-(a>d),-(a*-l	b),-a+b,-c+d,-(-a+d	),a*-d,a 0	
State: S767	a>b,c>d,-(a>d),-(a*-l Action: 2	o),-a+b,-c+d,-(-a+d To State: 768	),a*-d,-c Prob: 100	Times: 1
State: S768	a>b,c>d,-(a>d),-(a*-l	b),-a+b,-c+d,-(-a+d	),a*-d,-c,b	
	Action: 10	To State: 6	Prob: 100	Times: 1
State: S769	Action: 10 a>b,c>d,-(a>d),\$ 0	To State: 6		Times: 1
				Times: 1
S769 State:	a>b,c>d,-(a>d),\$ 0	)=-(b*-c) 0		Times: 1
S769 State: S770 State:	a>b,c>d,-(a>d),\$ 0 a>b,c>d,-(a>d),(b>c)	)=-(b*-c) 0 >(b*d),-(a*-d) 0		Times: 1
S769 State: S770 State: S771 State:	a>b,c>d,-(a>d),\$ 0 a>b,c>d,-(a>d),(b>c) a>b,c>d,-(a>d),(a*c) a>b,c>d,-(a>d),(a*c)	)=-(b*-c) 0 >(b*d),-(a*-d) 0 >(b*d),a*-d To State: 773	Prob: 100	
S769 State: S770 State: S771 State: S772 State:	a>b,c>d,-(a>d),\$ 0 a>b,c>d,-(a>d),(b>c) a>b,c>d,-(a>d),(a*c) a>b,c>d,-(a>d),(a*c) Action: 4 a>b,c>d,-(a>d),(a*c) Action: 3	)=-(b*-c) 0 >(b*d),-(a*-d) 0 >(b*d),a*-d To State: 773 >(b*d),a*-d,-c To State: 775 To State: 774	Prob: 100 Prob: 100 Prob: 50	Times: 1 Times: 1

S775				
State: S776	a>b,c>d,-(a>d),-a+b	o,-(-a+d),a*-d,b,-c,b'	*-c 0	
State: S777	a>b,c>d,-(a>d),-a+b	o,-c+d,a*-d,b,- 0		
State: S778	a>b,c>d,-(a>d),-a+b	o,-c+d,a*-d,b,-c 0		
State: S779	a>b,c>d,-(a>d),(a*-c Action: 2	d),b,-c+d To State: 780	Prob: 100	Times: 1
State: S780	a>b,c>d,-(a>d),(a*-c Action: 10	d),b,-c+d,-c To State: 6	Prob: 100	Times: 1
State: S781	a>b,c>d,-(a>d),-b>-	a,-a+b,-(-b*a)		
State: S782	a>b,c>d,-(a>d),-(-a-	-d),a*-d,a*-b 0		
State: S783	a>b,c>d,-(a>d),a 0			
State: S784	a>b,c>d,-(a>d),a>-c	0		
State: S785	a>b,c>d,-(a>d),-d>a 0			
State: S786	a>b,c>d,-(a>d),-b>- Action: 27 Action: 27	a,-(-a+d) To State: 788 To State: 787	Prob: 50 Prob: 50	Times: 1 Times: 1
State: S787	a>b,c>d,-(a>d),-b>-	a,-(-a+d),a+-d 0		
State: S788	a>b,c>d,-(a>d),-b>- Action: 29 Action: 33	a,-(-a+d),a*-d To State: 790 To State: 789	Prob: 50 Prob: 50	Times: 1 Times: 1
State: S789	a>b,c>d,-(a>d),-b>-	a,-(-a+d),a*-d,a 0		
State: S790	a>b,c>d,-(a>d),-b>- c Action: 3	a,-(-a+d),a*-d,-d>- To State: 792	Prob: 50	Times: 1

	Action: 3	To State: 791	Prob: 50	Times: 1
State: S791	a>b,c>d,-(a>d),-b>-a	a,-(-a+d),a*-d,-d>-c,	-c 0	
State: S792	a>b,c>d,-(a>d),-b>-a Action: 3	a,-(-a+d),a*-d,-d>-c, To State: 793	b Prob: 100	Times: 1
State: S793	a>b,c>d,-(a>d),-b>-; Action: 10	a,-(-a+d),a*-d,-d>-c, To State: 6	b,-c Prob: 100	Times: 1
State: S794	a>b,c>d,-(a>d),-(-a+ Action: 29	-d),-(c*-d) To State: 795	Prob: 100	Times: 1
State: S795	a>b,c>d,-(a>d),-(-a+ Action: 2 Action: 2 Action: 4	-d),-(c*-d),-b>-a To State: 798 To State: 797 To State: 796	Prob: 25 Prob: 25 Prob: 50	Times: 1 Times: 1 Times: 2
State: S796	a>b,c>d,-(a>d),-(-a+ 0	-d),-(c*-d),-b>-a,b		
State: S797	a>b,c>d,-(a>d),-(-a+	-d),-(c*-d),-b>-a,-c 0	)	
State: S798	a>b,c>d,-(a>d),-(-a+ Action: 3	-d),-(c*-d),-b>-a,-c To State: 799	Prob: 100	Times: 1
State: S799	a>b,c>d,-(a>d),-(-a+ Action: 10	-d),-(c*-d),-b>-a,-c,b To State: 6	9 Prob: 100	Times: 1
State: S800	a>b,c>d,-(a>d),-(-a+	-d),a*-d,-d>-c,(a*-d)	>(b*-c) 0	
State: S801	a>b,c>d,-(a>d),-(-a+	-d),a*-d,-d>-c,b,-c,b	*-c 0	
State: S802	a>b,c>d,-(a>d),(a*-c Action: 2	l),-a+b To State: 803	Prob: 100	Times: 1
State: S803	a>b,c>d,-(a>d),(a*-c Action: 30	d),-a+b,b To State: 804	Prob: 100	Times: 1
State: S804	a>b,c>d,-(a>d),(a*-c	d),-a+b,b,-c+d		

	Action: 2	To State: 805	Prob: 100	Times: 1			
State: S805	a>b,c>d,-(a>d),(a*-c Action: 9 Action: 10	d),-a+b,b,-c+d,-c To State: 806 To State: 6	Prob: 66.66666666666667 Prob: 33.33333333333333	Times: 2 Times: 1			
State: S806	a>b,c>d,-(a>d),(a*-d),-a+b,b,-c+d,-c,b*-c 0						
State: S807	a>b,c>d,-(a>d),a+-d 0						
State: S808	a>b,c>d,-(a>d),a*-d Action: 4	,(a*c)>(b*d) To State: 809	Prob: 100	Times: 1			
State: S809	a>b,c>d,-(a>d),a*-d Action: 3	,(a*c)>(b*d),-c To State: 810	Prob: 100	Times: 1			
State: S810	a>b,c>d,-(a>d),a*-d Action: 10	,(a*c)>(b*d),-c,b To State: 6	Prob: 100	Times: 1			
State: S811	a>b,c>d,-(a>d),-(c+- Action: 31	-d) To State: 812	Prob: 100	Times: 1			
State: S812	a>b,c>d,-(a>d),-(c+ Action: 29	-d),-(c*-d) To State: 813	Prob: 100	Times: 1			
State: S813	a>b,c>d,-(a>d),-(c+- Action: 1 Action: 9 Action: 31	-d),-(c*-d),-d>-c To State: 814 To State: 814 To State: 815	Prob: 33.3333333333333 Prob: 33.3333333333333 Prob: 33.333333333333333	Times: 1 Times: 1 Times: 1			
State: S814	a>b,c>d,-(a>d),-(c+-d),-(c*-d),-d>-c,-(b>d) 0						
State: S815	a>b,c>d,-(a>d),-(c+· Action: 30	-d),-(c*-d),-d>-c,(a*- To State: 816	d) Prob: 100	Times: 1			
State: S816	a>b,c>d,-(a>d),-(c+· Action: 27	-d),-(c*-d),-d>-c,(a*- To State: 817	d),-(-a+d) Prob: 100	Times: 1			
State: S817	a>b,c>d,-(a>d),-(c+- Action: 9	-d),-(c*-d),-d>-c,(a*- To State: 818	d),-(-a+d),a*-d Prob: 100	Times: 1			

State: S818	a>b,c>d,-(a>d),-(c+-d),-(c*-d),-d>-c,(	a*-d),-(-a+d),a*-d,(a>b)+(c>d) 0				
State: S819	a>b,c>d,-(a>d),a*-d,-c,b,(a+c)>(b+d) Action: 10 To State: 6	Prob: 100	Times: 1			
State: S820	a>b,c>d,-(a>d),-(-a+d),a*-d,b,-c+d,d	+-c 0				
State: S821	a>b,c>d,-(a>d),-(-a+d),a*-d,b,-c+d,-c Action: 10 To State: 6	d>-c,-c Prob: 100	Times: 1			
State: S822	a>b,c>d,-(a>d),-(-a+d),a*-d,-c+d,-d> Action: 1 To State: 823 Action: 3 To State: 824	-c Prob: 50 Prob: 50	Times: 1 Times: 1			
State: S823	a>b,c>d,-(a>d),-(-a+d),a*-d,-c+d,-d>	-c,a>-c 0				
State: S824	a>b,c>d,-(a>d),-(-a+d),a*-d,-c+d,-d> Action: 3 To State: 825	-c,b Prob: 100	Times: 1			
State: S825	a>b,c>d,-(a>d),-(-a+d),a*-d,-c+d,-d> Action: 10 To State: 6	-c,b,-c Prob: 100	Times: 1			
State: S826	a>b,c>d,-(a>d),-a+c 0					
State: S827	a>b,c>d,-(a>d),-a+b,-c+d,-a>-d					
State: S828	a>b,c>d,-(a>d),-(-a+d),a*-d,b,-d>-c,- Action: 3 To State: 829	c+d Prob: 100	Times: 1			
State: S829	a>b,c>d,-(a>d),-(-a+d),a*-d,b,-d>-c,- Action: 10 To State: 6	c+d,-c Prob: 100	Times: 1			
State: S830	a>b,c>d,-(a>d),-(-a+d),a*-d,b,-c+d,-c	≿,b*-c 0				

## APPENDIX D: SAMPLE LOG DATA

Deep Thought Log File Sample. The log is generated on the web server where the

instance of Deep Thought is running. The data includes the following columns:

Column 1: Student number (an encrypted id)

- Column 2: Mode (English or Symbolic)
- Column 3: Direction (Forward or Backwards)
- Column 4: Rule (See Appendix B)

Column 5: Application (Contains old and new statements)

- Column 6: Arg (The problem description)
- Column 7: Level Number
- Column 8: Problem Number

Column 9: Time on Step

Column 10: Server Time

Column 11: Server Date

student	mode	dir	rule	err	арр	arg	lvl	prb	time	servDate	servTime
1001	eng	F	SIMP&	0	notCandA/A	S>(G&K),SvC,~C&A/G	1	1	0:01:48	0:01:48	10/5/2007
1001	eng	F	SIMP	0	notCandA/notC	S>(G&K),SvC,~C&A/G	1	1	0:00:10	0:01:58	10/5/200
1001	eng	F	DS	0	SorC,notC/S	S>(G&K),SvC,~C&A/G	1	1	0:00:09	0:02:07	10/5/200
1001	eng	F	MP	0	ifSthen(GandK),S/Gan dK	S>(G&K),SvC,~C&A/G	1	1	0:00:07	0:02:14	10/5/2007
1001	eng	F	SIMP~	0	GandK/G	S>(G&K),SvC,~C&A/G	1	1	0:00:06	0:02:20	10/5/200
1001	sym	F	SIMP&	0	~I&Z/~I	G>(H&V),GvI,~I&Z/H	1	1	0:00:19	0:00:19	10/5/2007
1001	sym	F	DS	0	GvI,~I/G	G>(H&V),GvI,~I&Z/H	1	1	0:00:08	0:00:28	10/5/200
1001	sym	F	MP	0	G>(H&V),G/H&V	G>(H&V),GvI,~I&Z/H	1	1	0:00:14	0:00:43	10/5/200
1001	sym	F	SIMP	10	~~~~~~~~~~~~~~~~~~~~~~~~~~~~~~~~~~~~~~	G>(H&V),GvI,~I&Z/H	1	1	0:00:07	0:00:50	10/5/200
1001	sym	В	Extr	0	Н	G>(H&V),GvI,~I&Z/H	1	1	0:00:02	0:00:53	10/5/200
1001	sym	В	SIMP	0	H&q/H	G>(H&V),GvI,~I&Z/H	1	1	0:00:05	0:00:58	10/5/200
1001	sym	В	Del	0	H&q	G>(H&V),GvI,~I&Z/H	1	1	0:00:07	0:01:05	10/5/200
1001	sym	F	SIMP~	0	H&V/H	G>(H&V),GvI,~I&Z/H	1	1	0:00:06	0:01:12	10/5/200
1001	sym	F	SIMP&	0	~B&W/~B	(OvU)>V,BvO,~B&W/V	1	2	0:00:15	0:00:15	10/5/200
1001	sym	F	DS	0	BvO,~B/O	(OvU)>V,BvO,~B&W/V	1	2	0:00:08	0:00:23	10/5/200
1001	sym	F	ADD	0	O/OvU	(OvU)>V,BvO,~B&W/V	1	2	0:00:16	0:00:40	10/5/200
1001	sym	F	MP~	0	(OvU)>V,OvU/V	(OvU)>V,BvO,~B&W/V	1	2	0:00:08	0:00:49	10/5/200
1001	sym	F	MT&	0	C>M,~M/~C	(~CvA)>(L&H),C>M,~M/H	1	3	0:00:08	0:00:08	10/5/200
1001	sym	F	ADD	0	~C/~CvA	(~CvA)>(L&H),C>M,~M/H	1	3	0:00:16	0:00:25	10/5/200
1001	sym	F	MP	0	(~CvA)>(L&H),~CvA/L &H	(~CvA)>(L&H),C>M,~W/H	1	3	0:00:05	0:00:31	10/5/200
1001	sym	F	SIMP~	0	L&H/H	(~CvA)>(L&H),C>M,~M/H	1	3	0:00:07	0:00:38	10/5/200

The NCSU log files show the final steps submitted for each student attempt. The header line of each logged attempt lists the student, problem, and whether the student completed the proof. A completed proof is listed as "Direct" and incomplete proofs are listed as "PartDirect". The log file has the following format:

Column 1: Step number

Column 2: Statement (a zero after the statement means the step was an error)

Column 3: Justification (Given or line numbers to justify) Column 4: Reason (the rule or rules used. Rules are the actions seen in Appendix B)

Proof 1 stud: 81 prob: 1 STATEMEN 1 a>b 2 c>d 3 -(a>d)		REASONS
4 d>a 0 4 -(-a+d) 5 a*d 0 5 a*-d	3 29 3 30 4 27 4 27	
6 -d>-c 7 b 0	2 29 1,5 3	
Proof 1 stud: 161 prob STATEMEN 1 a>b 2 c>d 3 -(a>d) 4(a*-d) 5 a*-d 6 a 7 -d 8 b 9 -c 10 b*-c		REASONS
Proof 1 stud: 201 prob: STATEMEN 1 a>b 2 c>d 3 -(a>d) 4 (a>c)*(b>d) 0 4 -a*-d 0 4 -(a*-b) 5 -c-d 0 5 -(c*-d) 6 -d>-a 0 6 -a+b 7 -c+d		REASONS
Proof 1 stud: 2 prob: 1 I STATEMEN 1 a>b 2 c>d		REASONS

3	-(a>d)	GIVEN
4	-a+d 0	1 30
4	a*-d	3 27
5	а	4 6
6	b 0	3 3
6	b 0	3 3
6	b 0	1 3
6	b	1,5 3
7	-d	4 6
8	-C	2,7 30
9	b*-c	6,8 10

Proof 1 stud: 5	prob: 2 Direct
-----------------	----------------

STATEME	INTS	REASONS
1 a>b	GIVEN	
2 c>d	GIVEN	
3 -(a>d)	GIVEN	
4 -(-a+d)	3 30	
5 a*-d	4 27	
6 -c+d	2 30	
7 -d	5 6	
8 -c 0	6,72	
8 d+-c 0	6 12	
8 d+-c	6 12	
9 -c 0	8 6	
9 -c	7,82	
10 -a+b	1 30	
11 a	5 6	
12 b	10, 11 2	
13 b*-c	9,12 10	

## APPENDIX E: TERM DOCUMENT MATRIX

Attempt	-(-d>-a)	-(d+-a)	a*-d	a>b	c>d	-(a>d)	-(-a+d)	-C
1			1	1	1	1		1
2			1	1	1	1	1	1
3			1	1	1	1	1	1
4			1	1	1	1	1	1
5			1	1	1	1		1
6			1	1	1	1	1	1
7			1	1	1	1		1
8			1	1	1	1	1	1
9			1	1	1	1	1	1
10				1	1	1		1
11			1	1	1	1	1	1
12			1	1	1	1	1	1
13			1	1	1	1	1	1
14			1	1	1	1	1	1
15			1	1	1	1	1	1
16			1	1	1	1	1	1
17			1	1	1	1	1	1
18	1	1	1	1	1	1		1
19	1	1	1	1	1	1		1
20			1	1	1	1	1	1
21			1	1	1	1		1
22				1	1	1		1
23			1	1	1	1	1	1
24				1	1	1		1
25			1	1	1	1	1	1
26			1	1	1	1	1	1
27			1	1	1	1		1
28			1	1	1	1	1	1
29			1	1	1	1	1	1
30				1	1	1		1
31			1	1	1	1	1	1
32			1	1	1	1	1	1
33				1	1	1	1	1
34	1		1	1	1	1		
35			1	1	1	1	1	1
36			1	1	1	1	1	1
37			1	1	1	1	1	1
38			1	1	1	1	1	1

Example of Terms from term document matrix from Ch. 8 utility calculations.

39		1	1	1	1	1	1
40		1	1	1	1	1	1
41		1	1	1	1	1	1
42		1	1	1	1	1	. 1
43			1	1	1		. 1
44		1	1	1	1	1	. 1
45		1	1	1	1	1	
46		1	1	1	1	1	1
47			1	1	1		1
48		1	1	1	1	1	1
49		1	1	1	1	1	1
50		1	1	1	1	1	1
51		1	1	1	1	1	1
52		1	1	1	1	1	
53		1	1	1	1	1	1
54		1	1	1	1	1	1
55		1	1	1	1		1
56		1	1	1	1	1	1
57		1	1	1	1	1	1
58		1	1	1	1	1	1
59		1	1	1	1	1	1
60		1	1	1	1	1	1
61		1	1	1	1	1	1
62		1	1	1	1	1	1
63		1	1	1	1		1
64		1	1	1	1	1	1
65		1	1	1	1	1	1
66		1	1	1	1	1	1
67		1	1	1	1	1	1
68		1	1	1	1	1	1
69	 	1	1	1	1	1	1
70		1	1	1	1	1	1
71			1	1	1		1
72		1	1	1	1	1	1
73		1	1	1	1	1	1
74		1	1	1	1	1	1
75		1	1	1	1	1	1
76		1	1	1	1	1	1
77			1	1	1	1	
78		1	1	1	1	1	
79		1	1	1	1	1	
80		1	1	1	1		1
81	 	1	1	1	1		1
82		1	1	1	1		

83			1	1	1	1	1	1
84			1	1	1	1	1	1
85			1	1	1	1	1	1
86				1	1	1		1
87			1	1	1	1	1	1
88			1	1	1	1		1
89				1	1	1		1
90			1	1	1	1	1	1
91			1	1	1	1	1	1
92			1	1	1	1	1	1
93	1	1	1	1	1	1		1
94			1	1	1	1		
95			1	1	1	1	1	1
96			1	1	1	1	1	1
97			1	1	1	1	1	1
98			1	1	1	1	1	1
99			1	1	1	1	1	1
100				1	1	1		
101				1	1	1		1
102				1	1	1		1
103			1	1	1	1	1	1
104				1	1	1		1
105			1	1	1	1	1	1
106			1	1	1	1		1
107				1	1	1	1	1
108			1	1	1	1		1
109			1	1	1	1	1	1
110			1	1	1	1	1	1
111			1	1	1	1		1
112	1	1	1	1	1	1		1
113			1	1	1	1	1	1
114			1	1	1	1		1
115			1	1	1	1		1
116			1	1	1	1		1
117			1	1	1	1		1
118			1	1	1	1		1
119			1	1	1	1	1	1
120			1	1	1	1		1
121			1	1	1	1	1	1
122			1	1	1	1	1	1
123			1	1	1	1	1	1
124			1	1	1	1	1	1
125				1	1	1		1
126				1	1	1		1

127		1	1	1		
128	1	1	1	1	1	1
129		1	1	1		. 1
130	1	1	1	1	1	. 1
131		1	1	1		. 1
132		1	1	1		. 1
133	1	1	1	1	1	1
134	1	1	1	1	1	. 1
135	1	1	1	1	1	1
136	1	1	1	1	1	1
137	1	1	1	1	1	1
138	1	1	1	1	1	1
139	1	1	1	1	1	1
140	1	1	1	1	1	1
141	1	1	1	1	1	1
142	1	1	1	1	1	1
143	1	1	1	1	1	1
144	1	1	1	1	1	1
145	1	1	1	1	1	1
146	1	1	1	1	1	1
147	1	1	1	1	1	1
148	1	1	1	1	1	1
149	1	1	1	1	1	1
150	1	1	1	1	1	1
151		1	1	1		1
152	1	1	1	1	1	1
153	1	1	1	1	1	1
154	1	1	1	1	1	1
155	1	1	1	1	1	1
156	1	1	1	1	1	1
157	1	1	1	1	1	1
158	1	1	1	1		1
159	1	1	1	1	1	1
160	1	1	1	1	1	1
161		1	1	1		1
162	1	1	1	1	1	1
163		1	1	1	1	1
164	1	1	1	1	1	1
165	1	1	1	1		1
166	1	1	1	1	1	1
167	1	1	1	1	1	1
168	1	1	1	1	1	1
169	1	1	1	1	1	1
170	1	1	1	1	1	1

171			1	1	1	1	1	1
172			1	1	1	1		. 1
172				1	1	1		
173			1	1	1	1	1	1
174			1	1	1	1	1	1
176			1	1	1	1	1	1
178			1	1	1	1		1
178			1	1	1	1	1	1
170			1	1	1	1	1	1
180			1	1	1	1	1	1
180				1	1	1		1
181			1	1	1	1		1
182			1	1	1	1	1	1
188			1	1	1	1	1	1
185			1	1	1	1	1	1
185			1	1	1	1	1	1
187			1	1	1	1	· ·	1
188			1	1	1	1	1	1
189				1	1	1		1
190			1	1	1	1	1	1
190			1	1	1	1		
192				1	1	1		1
192			1	1	1	1	1	. 1
193			1	1	1	1	1	. 1
195			1	1	1	1	1	. 1
196			1	1	1	1	1	1
197			1	1	1	1	1	1
198	1	1	1	1	1	1		1
199				1	1	1		1
200			1	1	1	1	1	1
201			1	1	1	1		1
202			1	1	1	1	1	1
203			1	1	1	1	1	1
204			1	1	1	1	1	1
205			1	1	1	1		
206			1	1	1	1	1	1
207				1	1	1		1
208			1	1	1	1	1	1
209			1	1	1	1	1	1
210			1	1	1	1		1
211			1	1	1	1		
212			1	1	1	1	1	1
213			1	1	1	1	1	1
214			1	1	1	1		1

215		1	1	1	1	l	
216		 1	1	1	1	1	1
217		1	1	1	1	1	1
218		1	1	1	1	1	1
219		1	1	1	1	1	. 1
220		1	1	1	1	1	1
221		1	1	1	1	1	1
222		1	1	1	1	1	1
223		 1	1	1	1		1
224		1	1	1	1	1	1
225		1	1	1	1		1
226		 1	1	1	1	1	1
227		 1	1	1	1	1	1
228			1	1	1		1
229		1	1	1	1	1	1
230		1	1	1	1		1
231		1	1	1	1	1	1
232		1	1	1	1	1	1
233		1	1	1	1	1	1
234			1	1	1		1
235		1	1	1	1	1	1
236		1	1	1	1	1	1
237			1	1	1		1
238		1	1	1	1		
239		1	1	1	1	1	1
240		1	1	1	1		1
241		1	1	1	1	1	1
242		1	1	1	1	1	1
243		 1	1	1	1	1	1
244		 1	1	1	1	1	1
245		 	1	1	1		1
246		1	1	1	1	1	1
247		1	1	1	1	1	1
248		1	1	1	1	1	1
249		1	1	1	1	1	1
250		1	1	1	1	1	1
251	1	1	1	1	1	1	1
252			1	1	1		1
253		1	1	1	1	1	1
254		1	1	1	1		1
255		1	1	1	1	1	1
256		1	1	1	1	1	1
257		1	1	1	1		1
258		1	1	1	1		1

259	1	1	1	1	1	1
260	1	1	1	1	1	1
261	1	1	1	1	1	1
262	1	1	1	1	1	1
263	1	1	1	1	1	1
264	1	1	1	1	1	1
265	1	1	1	1	1	
266	1	1	1	1		
267	1	1	1	1	1	1
268	1	1	1	1		1
269	1	1	1	1	1	1
270	1	1	1	1	1	1
271	1	1	1	1	1	1
272	1	1	1	1	1	1
273	1	1	1	1		1
274	1	1	1	1	1	1
275	1	1	1	1	1	1
276	1	1	1	1		
277	1	1	1	1	1	1
278	1	1	1	1	1	1
279	1	1	1	1		1
280	1	1	1	1	1	1
281	1	1	1	1	1	1
282	1	1	1	1		1
283	1	1	1	1	1	1
284	1	1	1	1		1
285	1	1	1	1	1	1
286	1	1	1	1	1	1
287	1	1	1	1		1
288	1	1	1	1	1	1
289	1	1	1	1	1	
290	1	1	1	1	1	1
291	1	1	1	1	1	1
292	1	1	1	1	1	1
293		1	1	1		1
294	1	1	1	1	1	1
295	1	1	1	1	1	1
296	1	1	1	1	1	
297	1	1	1	1	1	1
298	1	1	1	1	1	1
299	1	1	1	1	1	1
300	1	1	1	1	1	1
301	1	1	1	1	1	1
302	1	1	1	1		1

303	1	1	1	1	1	1
304	1	1	1	1	1	1
305	1	1	1	1	1	1
306	1	1	1	1	1	1
307	1	1	1	1	1	1
308	1	1	1	1	1	1
309	1	1	1	1	1	1
310	1	1	1	1	1	1
311	1	1	1	1	1	1
312	1	1	1	1	1	1
313	1	1	1	1	1	1
314	1	1	1	1	1	1
315		1	1	1		1
316	1	1	1	1	1	1
317	1	1	1	1	1	1
318	1	1	1	1	1	1
319	1	1	1	1	1	1
320	1	1	1	1	1	1
321	1	1	1	1		1
322	1	1	1	1	1	1
323	1	1	1	1	1	1
324	1	1	1	1	1	1
325	1	1	1	1	1	1
326		1	1	1	1	1
327	1	1	1	1	1	1
328		1	1	1	1	1
329	1	1	1	1	1	1
330	1	1	1	1		1
331	1	1	1	1	1	1
332	1	1	1	1	1	1
333	1	1	1	1	1	
334	1	1	1	1	1	1
335	1	1	1	1	1	1
336	1	1	1	1	1	1
337	1	1	1	1	1	1
338	1	1	1	1	1	1
339	1	1	1	1	1	1
340	1	1	1	1	1	1
341	1	1	1	1	1	1
342	1	1	1	1	1	1
343	1	1	1	1	1	1
344	1	1	1	1		1
345		1	1	1		1
346	1	1	1	1	1	1

347				1	1	1		1
348			1	1	1	1	1	1
349				1	1	1		1
350			1	1	1	1	1	1
351			1	1	1	1	1	1
352			1	1	1	1		1
353			1	1	1	1	1	1
354			1	1	1	1	1	1
355			1	1	1	1	1	1
356			1	1	1	1		1
357			1	1	1	1	1	1
358			1	1	1	1	1	1
359			1	1	1	1	1	1
360			1	1	1	1	1	1
361			1	1	1	1	1	1
362			1	1	1	1	1	1
363			1	1	1	1	1	1
364			1	1	1	1	1	1
365			1	1	1	1	1	1
366			1	1	1	1	1	1
367	1	1		1	1	1		1
368				1	1	1		
369			1	1	1	1	1	1
370			1	1	1	1	1	1
371			1	1	1	1		1
372			1	1	1	1	1	1
373			1	1	1	1	1	1
374			1	1	1	1	1	
375			1	1	1	1	1	1
376			1	1	1	1	1	1
377				1	1	1		1
378			1	1	1	1		1
379			1	1	1	1	1	1
380				1	1	1		1
381			1	1	1	1	1	
Totals	8	6	333	381	381	381	276	356

Level 1	MC computed	from NCSU	Problems.

Action ADD ADD ADD ADD CD CD CD CONJ CONJ CONJ CONJ CONJ CONJ CONJ CONJ	Stmts -A+B -A A A A (A>B)*(C>D) A>B,-C>-D A>B,C>D (A*(A>B))*-C,D>C -A+B,(-A+B)*-B $-A+B,(C^*-B)^*(-A^*B)$ $-A+B,(C^*-B)^*(-A+B)$ $-A+B,(C^*-B)^*(-A+B)$ -A+B,-B -A+B,-B -A+B,-B -A+B,-B -A+B,-C+D -A+B,-C+D -A+B,-C+D -A+B,A -A+B,A -A+B,A -A+B,A -A,-B -A,-B+A -A,-B -A,-B+A -A,-B -A,-B,-A -A,-B,-B,-A -A,-B,-A -A,-B,-A -A,-B,-B,-A -A,-B,-A -A,-B,-A -A,-B,-A -A,-B,-B,-A -A,-B,-A -A,-B,-A -A,-B,-A -A,-B,-A -A,-B,-A -A,-B,-A -A,-B,-A -A,-B,-A -A,-B,-A -A,-B,-A -A,-B,-A -A,-B,-A -A	New Stmt (-A+B)+A -A+B $A^*(A>B)$ $A^*-B$ A+B $(A^*C)>(B^*D)$ $(A^*C)>(B^*D)$ $(A^*C)>(B^*D)$ $(A^*C)>(B^*D)$ $(A^*C)>(B^*D)$ $(A^*C)>(B^*D)$ $(C^*-B)^*(-A+B)$ $B^*-C$ $(-A+B)^*(-A+B)$ $B^*-C$ $(-A+B)^*(-C+D)$ $B^*-C$ $B^*-C$ $B^*-C$ $A^*(-A+B)$ $B^*-C$ $-A^*(-A+B)$ $B^*-C$ $-A^*(-A+B)$ $B^*-C$ $-A^*(-A+B)$ $B^*-C$ $-A^*(-A+B)$ $(-B+A)^*-A$ $-A^*(-B+A)$ $C^*-B$ $B^*-A$ $B^*-A$ $B^*-A$ $A^*(-A+B)$ $(-A>-B)^*-A$ $-A^*(-A>-B)$ $(-A>-B)^*(-A+C)^*(-D+B))$ $(-A+C)^*A$ $(A^*-B)^*(-A+C)$ $A^*-B$ $A^*-B$ $(A^*-B)^*(-A+C)$ $A^*-B$ $(A^*-B)^*-A$
CONJ	A,-A+B	(-A+B)*A

IMPL IMPL IMPL IMPL IMPL IMPL IMPL MP MP MP MP MP MP MP MP MP MP MP MP MP	$(A>B)^* - (A>C)$ $A^*(-A+B)$ A>B, -B A>B, C>D A>B A>B A>B A>B $(-A>-B)^* - A$ $(A^*-B)>(C^*-D), A^*-B$ $(A>B)^*A$ -A+B, -C -A+B, A -A, -A>-B -A>-B, -A $A^*(A>B)$ $A^*-B, (A^*-B)>(C^*-D)$ $A^*-B, A$ A+B, (A+B)>(C+D) $A, A^*(A>B)$ A, A>B A>B, -(A>C) A>B, -(A>C) A>B, -(C>B) A>B, -C A>B, -C A>B, B A>B, B A>B, B A>B, C A>B,	$(A>B)^*-(-A+C)$ $A^*(A>B)$ -A $B^*-C$ (A>B)=(-A+B) $-(A^*-B)$ -A+B -B $C^*-D$ B -B -B B -B -B B -C C C+D B B -(B>C) B -(C>A) -A B B -(C>A) -A -A -A -A -A -B -(C>A) -A -A -A -A -A -A -A -B -(C) -A -A -A -A -A -A -A -A -A -B -(B>C) -A
	-	
MT	(-A+B)>(-C+D),-(-C+D)	-(-A+B)
MT	(A>B)*-B	-A
MT	-A,B>A	-B
MT	-A>-B,B	A
MT	A*-B	-C
MT	A>B,(C*A)>(D*B)	-A
MT	A>B,-B	-A
MT	A>B	-A
MT	A>B	В
MT	A>B	С